

Purchasing Division

INVITATION FOR BID

IFB-4822-20-SH

GARAGE DOOR UPGRADES

Responses Due:

September 18, 2020 prior to 2:30 P.M.

<u>Accepting Electronic Responses Only</u> <u>Responses Only Submitted Through the Rocky Mountain E-Purchasing System</u> <u>(RMEPS)</u> https://www.bidnetdirect.com/colorado

(Purchasing Representative does not have access or control of the vendor side of RMEPS. If website or other problems arise during response submission, vendor <u>MUST</u> contact RMEPS to resolve issue prior to the response deadline. 800-835-4603)

Purchasing Representative: Susan Hyatt, Senior Buyer susanh@gjcity.org 970-244-1513

This document has been developed specifically to solicit competitive responses for this solicitation, and may not be the same as previous City of Grand Junction solicitations. All vendors are urged to thoroughly review this solicitation prior to responding. Submittal by **FAX, EMAIL or HARD COPY IS NOT ACCEPTABLE** for this solicitation.

Invitation for Bids

Table of Contents

- Section 1 Instruction to Bidders
- Section 2 General Contract Conditions
- Section 3 Statement of Work
- Section 4 Contractor's Bid Form

Price Proposal/Bid Schedule Form

Attachments

1. INSTRUCTIONS TO BIDDERS

1.1. Purpose: The City of Grand Junction is soliciting competitive bids from qualified and interested companies for all labor, equipment, and materials required to upgrade two garage doors at the Persigo satellite office located at 251 27 Road. All dimensions and scope of work for the project shall be verified by Contractors prior to submission of bids.

IFB Questions:

Susan Hyatt, Senior Buyer susanh@gjcity.org

The City would like to remind all Contractors, Sub-Contractors, Vendors, Suppliers, Manufacturers, Service Providers, etc. that (with the exception of Pre-Bid or Site Visit Meetings) all questions, inquiries, comments, or communication pertaining to any formal solicitation (whether process, specifications, scope, etc.) must be directed (in writing) to the Purchasing Agent assigned to the project, or Purchasing Division. Direct communication with the City assigned Project Managers/Engineers is not appropriate for public procurement, and may result in disgualification.

- 1.2. Mandatory Pre-Bid Meeting: A mandatory site visit for prospective bidders will be held on <u>September 3, 2020 at 8:30 A.M.</u> Meeting location shall be at the Perisgo satellite office, located at 251 27 Road, Grand Junction, CO. The purpose of this visit will be to inspect and to clarify the contents of this Invitation for Bids (IFB).
- **1.3. The Owner:** The Owner is the City of Grand Junction, Colorado and is referred to throughout this Solicitation. The term Owner means the Owner or his authorized representative.
- 1.4. Submission: Each bid shall be submitted in electronic format only, and only through the Rocky Mountain E-Purchasing (BidNet Colorado) website, www.bidnetdirect.com/colorado. The uploaded response shall be a single PDF document with all required information included. This site offers both "free" and "paying" registration options that allow for full access of the Owner's documents and for electronic submission of bids. (Note: "free" registration may take up to 24 hours to process. Please Plan accordingly.) Please view our "Electronic Vendor Registration Guide" at http://www.gicity.org/business-and-economic-development/bids/ for details. (Purchasing Representative does not have access or control of the vendor side of RMEPS. If website or other problems arise during response submission, vendor MUST contact RMEPS to resolve issue prior to the response deadline. 800-835-4603)
- **1.5.** <u>Modification and Withdrawal of Bids Before Opening.</u> Bids may be modified or withdrawn by an appropriate document stating such, duly executed and submitted to the place where Bids are to be submitted at any time prior to Bid Opening.
- **1.6. Printed Form for Price Bid:** All Price Bids must be made upon the Price Bid Schedule attached, and should give the amounts both in words and in figures, and must be signed and acknowledged by the bidder.

The Offeror shall specify a unit price in figures for each pay item for which a quantity is given and shall provide the products (in numbers) of the respective unit prices and quantities in the Extended Amount column. The total Bid price shall be equal to the sum of all extended amount prices. When an item in the Price Bid Schedule provides a choice to be made by the Offeror, Offeror's choice shall be indicated in accordance with the specifications for that particular item and thereafter no further choice shall be permitted.

Where the unit of a pay item is lump sum, the lump sum amount shall be shown in the "extended amount" column and included in the summation of the total Bid.

All blank spaces in the Price Bid Schedule must be properly filled out.

Bids by corporations must be executed in the corporate name by the president or vice president or other corporate office accompanied by evidence of authority to sign. The corporate address and state of incorporation shall be shown below the signature.

Bids by partnerships must be executed in the partnership name and signed by a partner whose title must appear under the signature and the official address of the partnership must be shown below the signature.

All names must be typed or printed below the signature.

The Offeror's Bid shall contain an acknowledgement of receipt of all Addenda, the numbers of which shall be filled in on the Contractor's Bid Form.

The contact information to which communications regarding the Bid are to be directed must be shown.

- **1.7. Exclusions:** No oral, telephonic, emailed, or facsimile bid will be considered
- **1.8. Solicitation documents:** The complete IFB and bidder's response compose the Solicitation documents. Copies of bid documents can be obtained from the City Purchasing website, <u>www.gjcity.org/business-and-economic-development/bids/</u>.
- **1.9. Examination of Specifications:** Bidders shall thoroughly examine and be familiar with the project Statement of Work. The failure or omission of any Offeror to receive or examine any form, addendum, or other document shall in no way relieve any Offeror from any obligation with respect to his bid. The submission of a bid shall be taken as evidence of compliance with this section. Prior to submitting a bid, each Offeror shall, at a minimum:
 - a. Examine the solicitation documents thoroughly;
 - b. Visit the site to familiarize themselves with local conditions that may in any manner affect cost, progress, or performance of the Work;
 - c. Become familiar with federal, state, and local laws, ordinances, rules, and regulations that may in any manner affect cost, progress or performance of the Work;

- d. Study and carefully correlate Bidder's observations with the solicitation documents, and;
- e. Notify the Purchasing Agent of all conflicts, errors, ambiguities or discrepancies in or among the solicitation documents within the designated inquiry period.

On request, the Owner will provide each Offeror access to the site to conduct such investigations and tests as each Bidder deems necessary for submission of a Bid. It shall be the Offeror's responsibility to make or obtain any additional examinations, investigations, explorations, tests and studies and obtain any additional information and data which pertain to the physical conditions (including without limitation, surface, subsurface and underground utilities) at or contiguous to the site or otherwise which may affect cost, progress or performance of the work and which the Offeror deems necessary to determine its Bid for performing the work in accordance with the time, price and other terms and conditions of the solicitation documents. Location of any excavation or boring made by Offeror shall be subject to prior approval of Owner and applicable agencies. Offeror shall fill all holes, restore all pavements to match the existing structural section and shall clean up and restore the site to its former condition upon completion of such exploration. The Owner reserves the right to require the Offeror to execute an access agreement with the Owner prior to accessing the site.

The lands upon which the Work is to be performed, rights of way, and access thereto, and other lands designated for use by Contractor in performing the Work, are identified on the Drawings.

Information and data reflected in the solicitation documents with respect to underground utilities at or contiguous to the site are based upon information and data furnished to the Owner and the Engineer by the owners of such underground utilities or others, and the Owner does not assume responsibility for the accuracy or completeness thereof, unless it is expressly provided otherwise in the solicitation documents.

By submission of a Bid, the Offeror shall be conclusively presumed to represent that the Offeror has complied with every requirement of these Instructions to Bidders, that the solicitation documents are not ambiguous and are sufficient in scope and detail to indicate and convey understanding of all terms and conditions for performance of the Work.

- **1.10.** Questions Regarding Statement of Work: Any information relative to interpretation of Scope of Work or specifications shall be requested of the Purchasing Representative, in writing, in ample time, prior to the inquiry deadline.
- **1.11.** Addenda & Interpretations: If it becomes necessary to revise any part of this solicitation, a written addendum will be posted electronically on the City's website at http://www.gicity.org/business-and-economic-development/bids/. The Owner is not bound by any oral representations, clarifications, or changes made in the written specifications by Owner, unless such clarification or change is provided in written addendum form from the City Purchasing Representative.
- **1.12. Taxes:** The Owner is exempt from State retail and Federal tax. The bid price must be net, exclusive of taxes.

- **1.13. Sales and Use Taxes:** The Contractor and all Subcontractors are required to obtain exemption certificates from the Colorado Department of Revenue for sales and use taxes. Bids shall reflect this method of accounting for sales and use taxes on materials, fixtures and equipment.
- **1.14.** Offers Binding 60 Days: Unless additional time is required by the Owner, or otherwise specified, all formal offers submitted shall be binding for sixty (60) calendar days following opening date, unless the Bidder, upon request of the Purchasing Representative, agrees to an extension.
- **1.15.** Exceptions and Substitutions: Bidders taking exception to the specifications and/or scope of work shall do so at their own risk. The Owner reserves the right to accept or reject any or all substitutions or alternatives. When offering substitutions and/or alternatives, Bidder must state these exceptions in the section pertaining to that area. Exception/substitution, if accepted, must meet or exceed the stated intent and/or specifications and/or scope of work. The absence of such a list shall indicate that the Bidder has not taken exceptions, and if awarded a contract, shall hold the Bidder responsible to perform in strict accordance with the specifications and/or scope of work contained herein.
- **1.16. Collusion Clause:** Each bidder by submitting a bid certifies that it is not party to any collusive action or any action that may be in violation of the Sherman Antitrust Act. Any and all bids shall be rejected if there is evidence or reason for believing that collusion exists among bidders. The Owner may, or may not, accept future bids for the same services or commodities from participants in such collusion.
- **1.17. Disqualification of Bidders:** A Bid will not be accepted from, nor shall a Contract be awarded to, any person, firm, or corporation that is in arrears to the Owner, upon debt or contract, or that has defaulted, as surety or otherwise, upon any obligation to the Owner, or that is deemed irresponsible or unreliable.

Bidders may be required to submit satisfactory evidence that they are responsible, have a practical knowledge of the project bid upon and that they have the necessary financial and other resources to complete the proposed Work.

Either of the following reasons, without limitation, shall be considered sufficient to disqualify a Bidder and Bid:

- a. More than one Bid is submitted for the same Work from an individual, firm, or corporation under the same or different name; and
- b. Evidence of collusion among Bidders. Any participant in such collusion shall not receive recognition as a Bidder for any future work of the Owner until such participant has been reinstated as a qualified bidder.
- **1.18. Public Disclosure Record:** If the bidder has knowledge of their employee(s) or subcontractors having an immediate family relationship with a City employee or elected official, the bidder must provide the Purchasing Representative with the name(s) of these

individuals. These individuals are required to file an acceptable "Public Disclosure Record", a statement of financial interest, before conducting business with the City.

2. GENERAL CONTRACT CONDITIONS

- 2.1. The Contract: This Invitation for Bid, submitted documents, and any negotiations, when properly accepted by the City, shall constitute a contract equally binding between the City and Contractor. The contract represents the entire and integrated agreement between the parties hereto and supersedes all prior negotiations, representations, or agreements, either written or oral. The contract may be amended or modified with Change Orders, Field Orders, or Addendums.
- **2.2. The Work:** The term Work includes all labor necessary to produce the construction required by the Solicitation documents, and all materials and equipment incorporated or to be incorporated in such construction.
- **2.3. Execution, Correlation, Intent, and Interpretations:** The Solicitation documents shall be signed by the Owner (City) and Contractor. City will provide the contract. By executing the contract, the Contractor represents that he/she has visited the site, familiarized himself with the local conditions under which the Work is to be performed, and correlated his observations with the requirements of the Solicitation documents. The Solicitation documents are complementary, and what is required by any one, shall be as binding as if required by all. The intention of the documents is to include all labor, materials, equipment and other items necessary for the proper execution and completion of the scope of work as defined in the technical specifications and drawings contained herein. All drawings, specifications and copies furnished by the City are, and shall remain, City property. They are not to be used on any other project, and with the exception of one contract set for each party to the contract, are to be returned to the owner on request at the completion of the work.
- 2.4. The Owner: The Owner shall, at all times, have access to the work wherever it is in preparation and progress. The Contractor shall provide facilities for such access. The Owner will make periodic visits to the site to familiarize himself generally with the progress and guality of work and to determine, in general, if the work is proceeding in accordance with the solicitation documents. Based on such observations and the Contractor's Application for Payment, the Owner will determine the amounts owing to the Contractor and will issue Certificates for Payment in such amounts, as provided in the contract. The Owner will have authority to reject work which does not conform to the Solicitation documents. Whenever, in his reasonable opinion, he considers it necessary or advisable to insure the proper implementation of the intent of the Solicitation documents, he will have authority to require the Contractor to stop the work or any portion, or to require special inspection or testing of the work, whether or not such work can be then be fabricated, installed, or completed. The Owner will not be responsible for the acts or omissions of the Contractor, and sub-Contractor, or any of their agents or employees, or any other persons performing any of the work.
- **2.5. Contractor:** The Contractor is the person or organization identified as such in the Agreement and is referred to throughout the Solicitation documents. The term Contractor

means the Contractor or his authorized representative. The Contractor shall carefully study and compare the General Contract Conditions of the Contract, Specification and Drawings, Scope of Work, Addenda and Modifications and shall at once report to the Owner any error, inconsistency or omission he may discover. Contractor shall not be liable to the Owner for any damage resulting from such errors, inconsistencies or omissions. The Contractor shall not commence work without clarifying Drawings, Specifications, or Interpretations.

- **2.6. Sub-Contractors:** A sub-contractor is a person or organization who has a direct contract with the Contractor to perform any of the work at the site. The term sub-contractor is referred to throughout the solicitation documents and means a sub-contractor or his authorized representative.
- 2.7. Award of Sub-Contractors & Other Contracts for Portions of the Work: Contractor shall submit with their bid response to the Owner, in writing for acceptance, a list of the names of the sub-contractors or other persons or organizations proposed for such portions of the work as may be designated in the proposal requirements, or, if none is so designated, the names of the sub-contractors proposed for the principal portions of the work. Prior to the award of the contract, the Owner shall notify the successful Contractor in writing if, after due investigation, has reasonable objection to any person or organization on such list. If, prior to the award of the contract, the Owner has a reasonable and substantial objection to any person or organization on such list, and refuses in writing to accept such person or organization, the successful Contractor may, prior to the award, withdraw their proposal without forfeiture of proposal security. If the successful Contractor submits an acceptable substitute with an increase in the proposed price to cover the difference in cost occasioned by the substitution, the Owner may, at their discretion, accept the increased proposal or may disgualify the Contractor. If, after the award, the Owner refuses to accept any person or organization on such list, the Contractor shall submit an acceptable substitute and the contract sum shall be increased or decreased by the difference in cost occasioned by such substitution and an appropriate Change Order shall be issued. However, no increase in the contract sum shall be allowed for any such substitution unless the Contractor has acted promptly and responsively in submitting a name with respect thereto prior to the award.
- 2.8. Quantities of Work and Unit Price: Materials or quantities stated as unit price items in the Bid are supplied only to give an indication of the general scope of the Work, and are as such, estimates only. The Owner does not expressly or by implication agree that the actual amount of Work or material will correspond therewith, and reserves the right after award to increase or decrease the quantity of any unit item of the Work without a change in the unit price except as set forth in the solicitation documents. The City also reserves the right to make changes in the Work (including the right to delete any bid item in its entirety or add additional bid items) as set forth in the solicitation documents.
- 2.9. Substitutions: The materials, products and equipment described in the Solicitation Documents shall be regarded as establishing a standard of required performance, function, dimension, appearance, or quality to be met by any proposed substitution. No substitution will be considered prior to receipt of Bids unless the Offeror submits a written request for approval to the City Purchasing Division at least ten (10) days prior to the date for receipt of Bids. Such requests for approval shall include the name of the material or equipment for which substitution is sought and a complete description of the proposed

substitution including drawings, performance and test data, and other information necessary for evaluation, including samples if requested. The Offeror shall set forth changes in other materials, equipment, or other portions of the Work including changes of the work of other contracts, which incorporation of the proposed substitution would require to be included. The Owner's decision of approval or disapproval of a proposed substitution shall be final. If the Owner approves a proposed substitution before receipt of Bids, such approval will be set forth in an Addendum. Offerors shall not rely upon approvals made in any other manner.

- **2.10.** Supervision and Construction Procedures: The Contractor shall supervise and direct the work, using his best skill and attention. He shall be solely responsible for all construction means, methods, techniques, sequences and procedures and for coordinating all portions of the work under the contract.
- **2.11. Warranty:** The Contractor warrants to the Owner that all materials and equipment furnished under this contract will be new unless otherwise specified, and that all work will be of good quality, free from faults and defects and in conformance with the Solicitation documents. All work not so conforming to these standards may be considered defective. If required by Owner, the Contractor shall furnish satisfactory evidence as to the kind and quality of materials and equipment. If within ten (10) days after written notice to the Contractor requesting such repairs or replacement, the Contractor should neglect to make or undertake with due diligence to the same, the City may make such repairs or replacements. All indirect and direct costs of such correction or removal or replacement shall be at the Contractor's expense. The Contractor will also bear the expenses of making good all work of others destroyed or damaged by the correction, removal or replacement of his defective work.
- 2.12. Permits, Fees, & Notices: The Contractor shall secure and pay for all permits, governmental fees and licenses necessary for the proper execution and completion of the work. The Contractor shall give all notices and comply with all laws, ordinances, rules, regulations and orders of any public authority bearing on the performance of the work. If the Contractor observes that any of the Solicitation documents are at variance in any respect, he shall promptly notify the Owner in writing, and any necessary changes shall be adjusted by approximate modification. If the Contractor performs any work knowing it to be contrary to such laws, ordinances, rules and regulations, and without such notice to the Owner, he shall assume full responsibility and shall bear all costs attributable.
- **2.13.** Responsibility for Those Performing the Work: The Contractor shall be responsible to the Owner for the acts and omissions of all his employees and all sub-contractors, their agents and employees, and all other persons performing any of the work under a contract with the Contractor.
- **2.14.** Use of the Site: The Contractor shall confine operations at the site to areas permitted by law, ordinances, permits and the Solicitation documents, and shall not unreasonably encumber the site with any materials or equipment.
- **2.15. Cleanup:** The Contractor at all times shall keep the premises free from accumulation of waste materials or rubbish caused by contractor's operations. At the completion of work contractor shall remove all waste materials and rubbish from and about the project, as well as all tools, construction equipment, machinery and surplus materials.

2.16. Insurance Requirements: The selected Bidder agrees to procure and maintain, at its own cost, policy(s) of insurance sufficient to insure against all liability, claims, demands, and other obligations assumed by the Bidder pursuant to this Section. Such insurance shall be in addition to any other insurance requirements imposed by this Contract or by law. The Bidder shall not be relieved of any liability, claims, demands, or other obligations assumed pursuant to this Section by reason of its failure to procure or maintain insurance in sufficient amounts, durations, or types.

Bidder shall procure and maintain and, if applicable, shall cause any Subcontractor of the Bidder to procure and maintain insurance coverage listed below. Such coverage shall be procured and maintained with forms and insurers acceptable to the Owner. All coverage shall be continuously maintained to cover all liability, claims, demands, and other obligations assumed by the Bidder pursuant to this Section. In the case of any claimsmade policy, the necessary retroactive dates and extended reporting periods shall be procured to maintain such continuous coverage. Minimum coverage limits shall be as indicated below unless specified otherwise in the Special Conditions:

(a) Worker Compensation: Contractor shall comply with all State of Colorado Regulations concerning Workers' Compensation insurance coverage.

(b) General Liability insurance with minimum combined single limits of:

One Million Dollars (\$1,000,000) each occurrence and One Million Dollars (\$1,000,000) per job aggregate.

The policy shall be applicable to all premises and operations. The policy shall include coverage for bodily injury, broad form property damage (including completed operations), personal injury (including coverage for contractual and employee acts), blanket contractual, products, and completed operations. The policy shall include coverage for explosion, collapse, and underground hazards. The policy shall contain a severability of interests provision.

(c) Comprehensive Automobile Liability insurance with minimum combined single limits for bodily injury and property damage of not less than:

One Million Dollars (\$1,000,000) each occurrence and One Million Dollars (\$1,000,000) aggregate

This policy shall provide coverage to protect the contractor against liability incurred as a result of the professional services performed as a result of responding to this Solicitation.

With respect to each of Bidder's owned, hired, or non-owned vehicles assigned to be used in performance of the Work. The policy shall contain a severability of interests provision. The policies required by paragraph (b) above shall be endorsed to include the City and/or County, and the City's and/or County's officers and employees as additional insureds. Every policy required above shall be primary insurance, and any insurance carried by the Owner, its officers, or its employees, or carried by or provided through any insurance pool of the Owner, shall be excess and not contributory insurance to that provided by Bidder. No additional insured endorsement to any required policy shall contain any exclusion for bodily injury or property damage arising from completed operations. The Bidder shall be solely responsible for any deductible losses under any policy required above.

- **2.17. Indemnification:** The Contractor shall defend, indemnify and save harmless the Owner, and all its officers, employees, insurers, and self-insurance pool, from and against all liability, suits, actions, or other claims of any character, name and description brought for or on account of any injuries or damages received or sustained by any person, persons, or property on account of any negligent act or fault of the Contractor, or of any Contractor's agent, employee, sub-contractor or supplier in the execution of, or performance under, any contract which may result from bid award. Contractor shall pay any judgment with cost which may be obtained against the Owner growing out of such injury or damages.
- 2.18. Miscellaneous Conditions: Material Availability: Contractors must accept responsibility for verification of material availability, production schedules, and other pertinent data prior to submission of bid. It is the responsibility of the bidder to notify the Owner immediately if materials specified are discontinued, replaced, or not available for an extended period of time. **OSHA Standards:** All bidders agree and warrant that services performed in response to this invitation shall conform to the standards declared by the US Department of Labor under the Occupational Safety and Health Act of 1970 (OSHA). In the event the services do not conform to OSHA standards, the Owner may require the services to be redone at no additional expense to the Owner.
- **2.19. Time:** Time is of the essence with respect to the time of completion of the Project and any other milestones or deadline which are part of the Contract. It will be necessary for each Bidder to satisfy the City of its ability to complete the Work within the Contract Time set forth in the Solicitation documents. The Contract Time is the period of time allotted in the Solicitation documents for completion of the work. The date of commencement of the work is the date established in a Notice to Proceed. If there is no Notice to Proceed, it shall be the date of the Contract or such other date as may be established therein, or as established as entered on the Bid Form. The Date of Final Completion of the work is the date certified by the Owner when all construction, and all other work associated to include, but not be limited to: testing, QA/QC, receipt of required reports and/or forms, grant requirements (if applicable), punch list items, clean-up, receipt of drawings and/or asbuilts, etc., is fully complete, and in accordance with the Solicitation documents.
- **2.20. Progress & Completion:** The Contractor shall begin work on the date of commencement as defined in the Contract, and shall carry the work forward expeditiously with adequate forces and shall complete it within the contract time.
- 2.21. Payment & Completion: The Contract Sum is stated in the Contract and is the total amount payable by the Owner to the Contractor for the performance of the work under the Solicitation documents. Upon receipt of written notice that the work is ready for final inspection and acceptance and upon receipt of application for payment, the Owner's Project Manager will promptly make such inspection and, when he finds the work acceptable under the Solicitation documents and the Contract fully performed, the Owner shall make payment in the manner provided in the Solicitation documents.

2.22. Bid Bond: Each Bid shall as a guaranty of good faith on the part of the Bidder be accompanied by a Bid Guaranty consisting of: a certified or cashier's check drawn on an approved national bank or trust company in the state of Colorado, and made payable without condition to the City; or a **Bid Bond** written by an approved corporate surety in favor of the City. The amount of the Bid Guaranty shall not be less than 5% of the total Bid amount. Once a Bid is accepted and a Contact is awarded, the apparent successful bidder has ten calendar days to enter into a contractor in the form prescribed and to furnish the bonds with a legally responsible and approved surety. Failure to do so will result I forfeiture of the Bid Guaranty to the City as Liquidated Damages.

Each bidder shall guaranty its total bid price for a period of sixty (60) Calendar Days from the date of the bid opening.

- 2.23. Performance & Payment Bonds: Contractor shall furnish a Performance and a Payment Bond, each in an amount at least equal to that specified for the contract amount as security for the faithful performance and payment of all Contractor's obligations under the Solicitation documents. These bonds shall remain in effect for the duration of the Warranty Period (as specified in the Special Conditions). Contractor shall also furnish other bonds that may be required by the Special Conditions. All bonds shall be in the forms prescribed by the Solicitation documents and be executed by such sureties as (1) are licensed to conduct business in the State of Colorado and (2) are named in the current list of "Companies Holding Certificates of Authority as Acceptable Sureties on Federal Bonds and as Acceptable Reinsuring Companies" as published in Circular 570 (amended) by the Audit Staff, Bureau of Accounts, U.S. Treasury Department. All bonds singed by an agent must be accompanied by a certified copy of the Authority Act. If the surety on any bond furnished by the Contractor is declared bankrupt, or becomes insolvent, or its rights to do business in Colorado are terminated, or it ceases to meet the requirements of clauses (1) and (2) of this section, Contractor shall within five (5) days thereafter substitute another bond and surety, both of which shall be acceptable to the City.
- **2.24. Retention:** The Owner will deduct money from the partial payments in amounts considered necessary to protect the interest of the Owner and will retain this money until after completion of the entire contract. The amount to be retained from partial payments will be five (5) percent of the value of the completed work, and not greater than five (5) percent of the amount of the Contract. When the retainage has reached five (5) percent of the amount of the Contract no further retainage will be made and this amount will be retained until such time as final payment is made.
- 2.25. Liquidated Damages for Failure to Enter Into Contract: Should the Successful Bidder fail or refuse to enter into the Contract within ten Calendar Days from the issuance of the Notice of Award, the City shall be entitled to collect the amount of such Bidder's Bid Guaranty as Liquidated Damages, not as a penalty but in consideration of the mutual release by the City and the Successful Bidder of all claims arising from the City's issuance of the Notice of Award and the Successful Bidder's failure to enter into the Contract and the costs to award the Contract to any other Bidder, to readvertise, or otherwise dispose of the Work as the City may determine best serves its interest.
- **2.26. Liquidated Damages for Failure to Meet Project Completion Schedule:** If the Contractor does not achieve Final Completion by the required date, whether by neglect,

refusal or any other reason, the parties agree and stipulate that the Contractor shall pay liquidated damages to the City for each such day that final completion is late. As provided elsewhere, this provision does not apply for delays caused by the City. The date for Final Completion may be extended in writing by the Owner.

The Contractor agrees that as a part of the consideration for the City's awarding of this Contract liquidated damages in the daily amount of **\$1,000.00** is reasonable and necessary to pay for the actual damages resulting from such delay. The parties agree that the real costs and injury to the City for such delay include hard to quantify items such as: additional engineering, inspection and oversight by the City and its agents; additional contract administration; inability to apply the efforts of those employees to the other work of the City; perceived inefficiency of the City; citizens having to deal with the construction and the Work, rather than having the benefit of a completed Work, on time; inconvenience to the public; loss of reputation and community standing for the City during times when such things are very important and very difficult to maintain.

The Contractor must complete the Work and achieve final completion included under the Bid Schedule in the number of consecutive calendar days after the City gives is written Notice to Proceed. When the Contractor considers the entire Work ready for its intended use, Contractor shall certify in writing that the Work is fully complete. Final Completion date is the date by which the Contractor shall have fully completed all clean-up, and all items that were identified by the City in the inspection for final completion. Unless otherwise stated in the Special Conditions, for purposes of this liquidated damages clause, the Work shall not be finished and the Contract time shall continue to accrue until the City gives its written Final Acceptance.

If the Contractor shall fail to pay said liquidated damages promptly upon demand thereof after having failed to achieve Final Completion on time, the City shall first look to any retainage or other funds from which to pay said liquidated damages; if retainage or other liquid funds are not available to pay said liquidated damages amounts, the Surety on the Contractor's Performance Bond and Payment Bond shall pay such liquidated damages. In addition, the City may withhold all, or any part of, such liquidated damages from any payment otherwise due the Contractor.

Liquidated damages as provided do not include any sums to reimburse the City for extra costs which the City may become obligated to pay on other contracts which were delayed or extended because of the Contractor's failure to complete the Work within the Contract Time. Should the City incur additional costs because of delays or extensions to other contracts resulting from the Contractor's failure of timely performance, the Contractor agrees to pay these costs that the City incurs because of the Contractor's delay, and these payments are separate from and in addition to any liquidated damages.

The Contractor agrees that the City may use its own forces or hire other parties to obtain Final Completion of the work if the time of completion has elapsed and the Contractor is not diligently pursuing completion. In addition to the Liquidated Damages provided for, the Contractor agrees to reimburse the City for all expenses thus incurred.

2.27. Contingency/Force Account: Contingency/Force Account work will be authorized by the Owner's Project Manager and is defined as minor expenses to cover miscellaneous or unforeseen expenses related to the project. The expenses are not included in the

Drawings, Specifications, or Scope of Work and are necessary to accomplish the scope of this contract. Contingency/Force Account Authorization will be directed by the Owner through an approved form. Contingency/Force Account funds are the property of the Owner and any Contingency/Force Account funds, not required for project completion, shall remain the property of the Owner. Contractor is not entitled to any Contingency/Force Account funds, that are not authorized by Owner or Owner's Project Manager.

- **2.28. Protection of Persons & Property:** The Contractor shall comply with all applicable laws, ordinances, rules, regulations and orders of any public authority having jurisdiction for the safety of persons or property or to protect them from damage, injury or loss. Contractor shall erect and maintain, as required by existing safeguards for safety and protection, and all reasonable precautions, including posting danger signs or other warnings against hazards promulgating safety regulations and notifying owners and users of adjacent utilities. When or where any direct or indirect damage or injury is done to public or private property by or on account of any act, omission, neglect, or misconduct by the Contractor in the execution of the work, or in consequence of the non-execution thereof by the Contractor, he shall restore, at his own expense, such property to a condition similar or equal to that existing before such damage or injury was done, by repairing, rebuilding, or otherwise restoring as may be directed, or it shall make good such damage or injury in an acceptable manner.
- **2.29.** Changes in the Work: The Owner, without invalidating the contract, may order changes in the work within the general scope of the contract consisting of additions, deletions or other revisions, the contract sum and the contract time being adjusted accordingly. All such changes in the work shall be authorized by Change Order and shall be executed under the applicable conditions of the solicitation documents. A Change Order is a written order to the Contractor signed by the Owner issued after the execution of the contract, authorizing a change in the work or an adjustment in the contract sum or the contract time. The contract sum and the contract time may be changed only by Change Order.
- **2.30.** Claims for Additional Cost or Time: If the Contractor wishes to make a claim for an increase in the contract sum or an extension in the contract time, he shall give the Owner written notice thereof within a reasonable time after the occurrence of the event giving rise to such claim. This notice shall be given by the Contractor before proceeding to execute the work, except in an emergency endangering life or property in which case the Contractor shall precede in accordance with the regulations on safety. No such claim shall be valid unless so made. Any change in the contract sum or contract time resulting from such claim shall be authorized by Change Order.
- **2.31. Minor Changes in the Work:** The Owner shall have authority to order minor changes in the work not involving an adjustment in the contract sum or an extension of the contract time and not inconsistent with the intent of the solicitation documents.
- **2.32.** Field Orders: The Owner may issue written Field Orders which interpret the Solicitation documents in accordance with the specifications, or which order minor changes in the work in accordance with the agreement, without change in the contract sum or time. The Contractor shall carry out such Field Orders promptly.

- 2.33. Uncovering & Correction of Work: The Contractor shall promptly correct all work rejected by the Owner as defective or as failing to conform to the solicitation documents whether observed before or after substantial completion and whether or not fabricated installed or competed. The Contractor shall bear all costs of correcting such rejected work, including the cost of the Owner's additional services thereby made necessary. If within one (1) year after the date of completion or within such longer period of time as may be prescribed by law or by the terms of any applicable special guarantee required by the solicitation documents, any of the work found to be defective or not in accordance with the solicitation documents, the Contractor shall correct it promptly after receipt of a written notice from the Owner to do so unless the Owner has previously given the Contractor a written acceptance of such condition. The Owner shall give such notice promptly after discovery of condition. All such defective or non-conforming work under the above paragraphs shall be removed from the site where necessary and the work shall be corrected to comply with the solicitation documents without cost to the Owner. The Contractor shall bear the cost of making good all work of separate Contractors destroyed or damaged by such removal or correction. If the Owner prefers to accept defective or non-conforming work, he may do so instead of requiring its removal and correction, in which case a Change Order will be issued to reflect an appropriate reduction in the payment or contract sum, or, if the amount is determined after final payment, it shall be paid by the Contractor.
- **2.30. Amendment:** No oral statement of any person shall modify or otherwise change, or affect the terms, conditions or specifications stated in the resulting contract. All amendments to the contract shall be made in writing by the Owner.
- **2.31.** Assignment: The Contractor shall not sell, assign, transfer or convey any contract resulting from this IFB, in whole or in part, without the prior written approval from the Owner.
- **2.32.** Compliance with Laws: Bids must comply with all Federal, State, County and local laws governing or covering this type of service and the fulfillment of all ADA (Americans with Disabilities Act) requirements.
- **2.33. Confidentiality:** All information disclosed by the Owner to the Contractor for the purpose of the work to be done or information that comes to the attention of the Contractor during the course of performing such work is to be kept strictly confidential.
- **2.34.** Conflict of Interest: No public official and/or City/County employee shall have interest in any contract resulting from this IFB.
- **2.35. Contract Termination**: This contract shall remain in effect until any of the following occurs: (1) contract expires; (2) completion of services; (3) acceptance of services or, (4) for convenience terminated by either party with a written *Notice of Cancellation* stating therein the reasons for such cancellation and the effective date of cancellation.
- **2.36.** Employment Discrimination: During the performance of any services per agreement with the Owner, the Contractor, by submitting a Bid, agrees to the following conditions:
 - **2.36.1.** The Contractor shall not discriminate against any employee or applicant for employment because of race, religion, color, sex, age, handicap, or national

origin except when such condition is a legitimate occupational qualification reasonably necessary for the normal operations of the Contractor. The Contractor agrees to post in conspicuous places, visible to employees and applicants for employment, notices setting forth the provisions of this nondiscrimination clause.

- **2.36.2.** The Contractor, in all solicitations or advertisements for employees placed by or on behalf of the Contractor, shall state that such Contractor is an Equal Opportunity Employer.
- **2.36.3.** Notices, advertisements, and solicitations placed in accordance with federal law, rule, or regulation shall be deemed sufficient for the purpose of meeting the requirements of this section.
- **2.37.** Affirmative Action: In executing a Contract with the City, the Contractor agrees to comply with Affirmative Action and Equal Employment Opportunity regulations presented in the General Contract Conditions.
- **2.38.** Immigration Reform and Control Act of 1986 and Immigration Compliance: The Offeror certifies that it does not and will not during the performance of the contract employ illegal alien workers or otherwise violate the provisions of the Federal Immigration Reform and Control Act of 1986 and/or the immigration compliance requirements of State of Colorado C.R.S. § 8-17.5-101, *et.seq.* (House Bill 06-1343).
- **2.39.** Ethics: The Contractor shall not accept or offer gifts or anything of value nor enter into any business arrangement with any employee, official, or agent of the Owner.
- **2.40.** Failure to Deliver: In the event of failure of the Contractor to deliver services in accordance with the contract terms and conditions, the Owner, after due oral or written notice, may procure the services from other sources and hold the Contractor responsible for any costs resulting in additional purchase and administrative services. This remedy shall be in addition to any other remedies that the Owner may have.
- **2.41.** Failure to Enforce: Failure by the Owner at any time to enforce the provisions of the contract shall not be construed as a waiver of any such provisions. Such failure to enforce shall not affect the validity of the contract or any part thereof or the right of the Owner to enforce any provision at any time in accordance with its terms.
- **2.42.** Force Majeure: The Contractor shall not be held responsible for failure to perform the duties and responsibilities imposed by the contract due to legal strikes, fires, riots, rebellions, and acts of God beyond the control of the Contractor, unless otherwise specified in the contract.
- 2.43. Independent Contractor: The Contractor shall be legally considered an Independent Contractor and neither the Contractor nor its employees shall, under any circumstances, be considered servants or agents of the Owner. The Owner shall be at no time legally responsible for any negligence or other wrongdoing by the Contractor, its servants, or agents. The Owner shall not withhold from the contract payments to the Contractor any federal or state unemployment taxes, federal or state income taxes, Social Security Tax or any other amounts for benefits to the Contractor. Further, the Owner shall not provide

to the Contractor any insurance coverage or other benefits, including Workers' Compensation, normally provided by the Owner for its employees.

2.44. Nonconforming Terms and Conditions: A bid that includes terms and conditions that do not conform to the terms and conditions of this Invitation for Bid is subject to rejection as non-responsive. The Owner reserves the right to permit the Contractor to withdraw nonconforming terms and conditions from its bid prior to a determination by the Owner of non-responsiveness based on the submission of nonconforming terms and conditions.

Items for non-responsiveness may include, but not be limited to:

- a. Submission of the Bid on forms other than those supplied by the City;
- b. Alteration, interlineation, erasure, or partial detachment of any part of the forms which are supplied herein;
- c. Inclusion of unauthorized additions conditional or alternate Bids or irregularities of any kind which may tend to make the Bid incomplete, indefinite, or ambiguous as to its meaning;
- d. Failure to acknowledge receipt of any or all issued Addenda;
- e. Failure to provide a unit price or a lump sum price, as appropriate, for each pay item listed except in the case of authorized alternative pay items;
- f. Failure to list the names of Subcontractors used in the Bid preparation as may be required in the Solicitation Documents;
- g. Submission of a Bid that, in the opinion of the Owner, is unbalanced so that each item does not reasonably carry its own proportion of cost or which contains inadequate or unreasonable prices for any item;
- h. Tying of the Bid with any other bid or contract; and
- i. Failure to calculate Bid prices as described herein.

2.45. Evaluation of Bids and Offerors: The Owner reserves the right to:

- reject any and all Bids,
- waive any and all informalities,
- negotiate final terms with the Successful Bidder, and
- disregard any and all nonconforming, nonresponsive or conditional Bids.

Discrepancies between words and figures will be resolved in favor of words. Discrepancies between Unit Prices and Extended Prices will be resolved in favor of the Unit Prices. Discrepancies between the indicated sum of any column of figures and the correct sum thereof will be resolved in favor of the correct sum. The corrected extensions and totals will be shown in the tabulation of Bids.

The Owner may consider the qualifications and experience of Subcontractors and other persons and organizations (including those who are to furnish the principal items of material or equipment) proposed for those portions of the work as to which the identity of Subcontractors and other persons and organizations must be submitted. Operating costs, maintenance considerations performance data, and guarantees of materials and equipment may also be considered by the Owner.

The Owner will conduct such investigations as deemed necessary to assist in the evaluation of any Bid and to establish the responsibility, qualifications and financial ability of the Offeror, proposed Subcontractors and other persons and organizations to do the Work in accordance with the *Solicitation documents* to the City's satisfaction within the Contract Time.

The Offeror shall furnish the Owner all information and data requested by the Owner to determine the ability of the Offeror to perform the Work. The Owner reserves the right to reject the Bid if the evidence submitted by, or investigation of such Offeror fails to satisfy the Owner that such Offeror is properly qualified to carry out the obligations of the Contract and to complete the Work contemplated therein.

By submitting a Bid, each Offeror authorizes the Owner to perform such investigation of the Offeror as the Owner deems necessary to establish the responsibility, qualifications and financial ability of the Offeror and, by its signature thereon, authorizes the Owner to obtain reference information concerning the Offeror and releases the party providing such information and the Owner from any and all liability to the Offeror as a result of such reference information so provided.

The Owner reserves the right to reject the Bid of any Offeror who does not pass any evaluation to the Owner's satisfaction.

If the Contract is to be awarded, it will be awarded to the Offeror who, by evaluation, the Owner determines will best meet the Owner's interests.

The Owner reserves the right to accept or reject the Work contained in any of the Price Bid Schedules or alternates, either in whole or in part.

2.46. Award of Contract: Unless otherwise indicated, a single award will be made for all the bid items in an individual bid schedule. In the event that the Work is contained in more than one Bid Schedule, the City may award Schedules individually or in combination. In the case of two Bid Schedules which are alternative to each other, only one of such alternative Schedules will be awarded. Within forty-five (45) Calendar Days of Bid Opening, the City will issue a Notice of Award to the Successful Bidder which will be accompanied by four (4) unsigned copies of the Contract and the Performance and Payment Bond forms. Within ten (10) Calendar Days thereafter, the Successful Bidder shall sign and deliver four (4) copies of the Contract, Performance Bond, Payment Bond and Certificates of Insurance to the City. Within ten (10) Calendar Days thereafter, the City will deliver two (2) fully executed counterparts of the Contract to the Contractor. No contract shall exist between the Successful Bidder and the City and the Successful Bidder shall have no rights at law or in equity until the Contract has been duly executed by the City.

The Successful Bidder's failure to sign and submit a Contract and other documents set forth in this Paragraph within the prescribed time shall be just cause of annulment of the award, and forfeiture of the Bid Guaranty. The award of Contract may then be made to the next qualified Bidder in the same manner as previously prescribed.

- **2.47. Ownership:** All plans, prints, designs, concepts, etc., shall become the property of the Owner.
- **2.48. Oral Statements:** No oral statement of any person shall modify or otherwise affect the terms, conditions, or specifications stated in this document and/or resulting agreement. All modifications to this request and any agreement must be made in writing by the Owner.
- 2.49. Patents/Copyrights: The Contractor agrees to protect the Owner from any claims involving infringements of patents and/or copyrights. In no event shall the Owner be liable to the Contractor for any/all suits arising on the grounds of patent(s)/copyright(s) infringement. Patent/copyright infringement shall null and void any agreement resulting from response to this IFB.
- **2.50. Remedies**: The Contractor and Owner agree that both parties have all rights, duties, and remedies available as stated in the Uniform Commercial Code.
- **2.51.** Venue: Any agreement as a result of responding to this IFB shall be deemed to have been made in, and shall be construed and interpreted in accordance with, the laws of the City of Grand Junction, Mesa County, Colorado.
- **2.52. Expenses:** Expenses incurred in preparation, submission and presentation of this IFB are the responsibility of the company and cannot be charged to the Owner.
- **2.53. Sovereign Immunity:** The Owner specifically reserves its right to sovereign immunity pursuant to Colorado State Law as a defense to any action arising in conjunction to this agreement.
- 2.54. Non-Appropriation of Funds: The contractual obligation of the Owner under this contract is contingent upon the availability of appropriated funds from this fiscal year budget as approved by the City Council or Board of County Commissioners from this fiscal year only. State of Colorado Statutes prohibit obligation of public funds beyond the fiscal year for which the budget was approved. Anticipated expenditures/obligations beyond the end of the current Owner's fiscal year budget shall be subject to budget approval. Any contract will be subject to and must contain a governmental non-appropriation of funds clause.
- **2.55. Cooperative Purchasing:** Purchases as a result of this solicitation are primarily for the City/County. Other governmental entities may be extended the opportunity to utilize the resultant contract award with the agreement of the successful provider and the participating agencies. All participating entities will be required to abide by the specifications, terms, conditions and pricings established in this Bid. The quantities furnished in this bid document are for only the City/County. It does not include quantities for any other jurisdiction. The City or County will be responsible only for the award for its jurisdiction. Other participating entities will place their own awards on their respective Purchase Orders through their purchasing office or use their purchasing card for

purchase/payment as authorized or agreed upon between the provider and the individual entity. The City/County accepts no liability for payment of orders placed by other participating jurisdictions that choose to piggy-back on our solicitation. Orders placed by participating jurisdictions under the terms of this solicitation will indicate their specific delivery and invoicing instructions.

2.56. Keep Jobs in Colorado Act: Contractor shall be responsible for ensuring compliance with Article 17 of Title 8, Colorado Revised Statutes requiring 80% Colorado labor to be employed on public works projects. Contractor shall, upon reasonable notice provided by the Owner, permit the Owner to inspect documentation of identification and residency required by C.R.S. §8-17-101(2)(a). If Contractor claims it is entitled to a waiver pursuant to C.R.S. §8-17-101(1), Contractor shall state that there is insufficient Colorado labor to perform the work such that compliance with Article 17 would create an undue burden that would substantially prevent a project from proceeding to completion, and shall include evidence demonstrating the insufficiency and undue burden in its response.

Unless expressly granted a waiver by the Owner pursuant to C.R.S. §8-17-101(1), Contractor shall be responsible for ensuring compliance with Article 17 of Title 8, Colorado Revised Statutes requiring 80% Colorado labor to be employed on public works. Contractor shall, upon reasonable notice provided by the Owner, permit the Owner to inspect documentation of identification and residency required by C.R.S. §8-17-101(2)(a).

- **2.56.1.** "Public Works project" is defined as:
 - (a) any construction, alteration, repair, demolition, or improvement of any land, building, structure, facility, road, highway, bridge, or other public improvement suitable for and intended for use in the promotion of the public health, welfare, or safety and any maintenance programs for the upkeep of such projects
 - (b) for which appropriate or expenditure of moneys may be reasonably expected to be \$500,000.00 or more in the aggregate for any fiscal year
 - (c) except any project that receives federal moneys.

3. STATEMENT OF WORK

- **3.1. PROJECT DESCRIPTION:** Enlarge two garage doors on the building. Current doors are 12' x 14'. Each opening needs to be higher to make each door opening 14' x 14'. Outside mount doors are acceptable. Provide the means and method to fulfill the requirement. Time is of the essence for this project. The goal is to have project complete before first frost. All dimensions, specifications, and scope of work for the project shall be verified by Contractors prior to submission of bids.
- **3.2. BACKGROUND:** This building was built in 1979 by the City of Grand Junction for the Fire Department, Station #4. In 2016 Persigo Wastewater purchased the building for a satellite office for the Collections System crews. This allowed the crews to be more centrally located for faster response times on emergency calls in the sanitary sewer system. The facility houses several trucks that clean, camera and maintain the sanitary sewer system. These trucks must be parked indoors as they carry several thousand gallons of water. It

is imperative in colder weather these trucks are not allowed to freeze, causing major damage to the trucks.

3.3. SPECIAL CONDITIONS & PROVISIONS:

3.3.1 Mandatory Pre-Bid Meeting: A mandatory site visit for prospective bidders will be held on <u>September 3, 2020 at 8:30 A.M.</u> Meeting location shall be in the Perisgo satellite office located at 251 27 Road Grand Junction, CO. The purpose of this visit will be to inspect and to clarify the contents of this document

3.3.2 QUESTIONS REGUARDING SOLICIATION PROCESS/SCOPE OF WORK:

Susan Hyatt, Senior Buyer City of Grand Junction susanh@gicity.org

3.3.3 Project Manager: The Project Manager for the Project is Bill Etcheverry, who can be reached at (970) 270-1806. <u>During Construction</u>, all notices, letters, submittals, and other communications directed to the City shall be addressed and mailed or delivered to:

City of Grand Junction Persigo Wastewater Treatment Plant Satellite Office Attn: Bill Etcheverry, Project Manager 251 27 Road Grand Junction, CO 81503 970/270-1806 bille@gjcity.org

3.3.4 Pricing: Pricing shall be all inclusive to include but not be limited to: all labor, equipment, supplies, materials, freight (F.O.B. Destination – Freight Pre-paid and Allowed to each site), travel, mobilization costs, site security, fuel, set-up and take down costs, and full-time inspection costs, and all other costs related to the successful completion of the project. Owner shall not pay nor be liable for any other additional costs including but not limited to: taxes, shipping charges, insurance, interest, penalties, termination payments, attorney fees, liquidated damages, etc.

3.3.5 Freight/Shipping: All freight/shipping shall be F.O.B. Destination – Freight Pre-Paid and Allowed to the project site(s), Grand Junction, CO. Contractor must meet all federal, state, and local rules, regulations, and requirements for providing such services.

3.3.6 Contract: A binding contract shall consist of: (1) the IFB and any amendments thereto, (2) the bidder's response (bid) to the IFB, (3) clarification of the bid, if any, and (4) the City's Purchasing Department's acceptance of the bid by "Notice of Award" or by "Purchase Order". All Exhibits and Attachments included In the IFB shall be incorporated into the contract by reference.

A. The contract expresses the complete agreement of the parties and performance shall be governed solely by the specifications and requirements contained therein.

B. Any change to the contract, whether by modification and/or supplementation, must be accomplished by a formal contract amendment signed and approved by and between the duly authorized representative of the bidder and the City Purchasing Division or by a modified Purchase Order prior to the effective date of such modification. The bidder expressly and explicitly understands and agrees that no other method and/or no other document, including acts and oral communications by or from any person, shall be used or construed as an amendment or modification to the contract.

3.3.7 Time of Completion: The scheduled time of Completion for the Project is <u>30</u> <u>Calendar Days</u> from the starting date specified in the Notice to Proceed.

Completion is achieved when site cleanup and all punch list items (resulting from the final inspection) have been completed.

3.3.8 Working Days and Hours: The working days and hours shall be as stated in the General Contract Conditions or as mutually agreed upon in the preconstruction meeting with the following exception:

All work shall be performed between the hours of 7:00 AM to 5:00 PM Monday-Friday.

3.3.9 Licenses and Permits: Contractor is responsible for obtaining all necessary licenses and permits required for Construction, at Contractors expense. See Section 2.12. Contractor shall supply to Owner all copies of finalized permits.

3.3.10 Authorized Representatives of the City: Those authorized to represent the City shall include Purchasing Agent, Engineers, and Inspectors employed by the City, only.

3.3.11 Clean-Up: The Contractor is responsible for cleaning up all loose materials. The costs for all clean-up work shall be considered incidental and will not be paid for separately.

3.3.12 Incidental Items: Any item of work not specifically identified or paid for directly, but which is necessary for the satisfactory completion of any paid items of work, will be considered as incidental to those items, and will be included in the cost of those items.

3.4. SCOPE OF WORK:

1. Contractor shall supply their proposed means and methods/scope of work for the project to include meeting all necessary structural and/or engineering requirements for the project with their submittal.

2. Contractor shall provide all equipment, materials, products, supplies, labor, security, etc. for proper and successful completion of the project. All work shall be new, with warranty included.

- 3. Contractor shall secure all necessary permits and pay all fees.
- 4. Contractor is responsible for verifying all data and measurements before starting work.
- 5. All installation work shall meet current codes.
- 6. Contractor shall be responsible for all materials removal and disposal.

7. The attached as-built Dillon Hunt drawings, notes, and specifications are part of this scope of work.

8. The Scope of Work will include remodeling the Northeast and Northwest bay doors. The existing 12 foot doorways and eaves must be raised to 14 feet. New doorway openings shall be 14' x 14'.

9. The Contractor proposed garage door replacement shall be Brand Name or Equal to Overhead Door Series 625. Please refer to this model for information regarding insulation, wind load and hardware specifications.

10. If Contractor proposes exterior/outside mounted door system, exterior wall between bay doors on the east and exterior wall between the bay and the man door on the west must be extended out to be even with north side and south side of the building.

11. Contractors shall ensure all structural requirements for the new door systems adhere to all manufacturer requirements and all City, County, State and Federal requirements.

12. New doors shall be wired and installed. All electrical work shall be included in this contract.

13. Remote door openers shall be included for two (2) vehicles.

14. All exterior remodeling/construction required for the project shall be rebuilt to match in both texture and color to the existing facility.

15. Jobsite security shall be the responsibility of awarded Contractor. Contractor shall describe their jobsite security proposal with their bid submission.

16. Existing doors, tracks and motor assembly shall be removed and properly disposed.

17. Inside ceiling lights will need to be moved and re-attached to the ceiling.

18. Exterior eave lights shall be removed and reinstalled.

19. Two (2) ceiling-mounted heaters may have to be moved for clearance for trucks and reinstalled.

20. Provide a written report on equipment start up and verify proper operation.

21. Provide controls training for the Persigo staff.

22. Contractor is to provide a one-year written workmanship warranty along with the equipment manufacturer's warranties.

23. Provide owner with one electronic copy on a flash drive and one paper copy of specification sheets, warranty's, and O & M manuals for all equipment.

24. New As-Built drawings shall be provided by Contractor upon completion of the project.

3.5. References: Provide a minimum of three (3) references with name, address, telephone number, and email address that can attest to your experience in projects of similar scope and size.

3.6. Attachments: Dillon-Hunt Drawings – Attachment 1.a and 1.b

- **3.7. Pictures:** Pictures are included to show existing doors as **Attachment 2 and 3**. **Attachment 4** is a picture of the truck(s) to be stored in the building.
- **3.8. Contractor Bid Documents:** For Contractor's convenience, the following is a list of forms/items to be submitted with the Contractor's bid response. However, should a form/item not be listed in this section, but required in the solicitation documents, it is the Contractor's responsibility to ensure all forms/items are submitted.
 - Contractor's Bid Form
 - Price Bid Schedule
 - References

3.9. IFB TENTATIVE TIME SCHEDULE:

Invitation For Bids available on or about Mandatory Pre-Bid Meeting Inquiry deadline, no questions after this date Addendum Posted Submittal deadline for bids Notice of Award & Contract execution Bonding & Insurance Cert due Work begins no later than Final Completion August 27, 2020 September 3, 2020 at 8:30 A.M. September 9, 2020 September 11, 2020 September 18, 2020 at 2:30 PM. September 24, 2020 October 1, 2020 October 5, 2020 30 Calendar Days from Notice to Proceed

4. CONTRACTOR'S BID FORM

Project: IFB-4822-20-SH "Garage Door Upgrade"				
Bidding Company:				
Name of Authorized Agent:				
Email				
Telephone	_Address			
City		State	_Zip	

The undersigned Bidder, in compliance with the Invitation for Bids, having examined the Instruction to Bidders, General Contract Conditions, Statement of Work, Specifications, and any and all Addenda thereto, having investigated the location of, and conditions affecting the proposed work, hereby proposes to furnish all labor, materials and supplies, and to perform all work for the Project in accordance with Solicitation documents, within the time set forth and at the prices stated below. These prices are to cover all expenses incurred in performing the work required under the Solicitation documents, of which this Contractor's Bid Form is a part.

The undersigned Contractor does hereby declare and stipulate that this offer is made in good faith without collusion or connection to any person(s) providing an offer for the same work, and that it is made in pursuance of, and subject to, all terms and conditions of the Instructions to Bidders, the Specifications, and all other Solicitation Documents, all of which have been examined by the undersigned.

The Contractor also agrees that if awarded the Contract, to provide insurance certificates within ten (10) working days of the date of Notification of Award. Submittal of this offer will be taken by the Owner as a binding covenant that the Contractor will be prepared to complete the project in its entirety.

The Owner reserves the right to make the award on the basis of the offer deemed most favorable, to waive any formalities or technicalities and to reject any or all offers. It is further agreed that this offer may not be withdrawn for a period of sixty (60) calendar days after closing time. Submission of clarifications and revised offers automatically establish a new thirty day (30) period.

Prices in the bid proposal have not knowingly been disclosed with another provider and will not be prior to award.

• Prices in this bid proposal have been arrived at independently, without consultation, communication or agreement for the purpose of restricting competition.

• No attempt has been made nor will be to induce any other person or firm to submit a bid proposal for the purpose of restricting competition.

• The individual signing this bid proposal certifies they are a legal agent of the offeror, authorized to represent the offeror and is legally responsible for the offer with regard to supporting documentation and prices provided.

• Direct purchases by the City of Grand Junction are tax exempt from Colorado Sales or Use Tax. Tax exempt No. 98-903544. The undersigned certifies that no Federal, State, County or Municipal tax will be added to the above quoted prices.

- City of Grand Junction payment terms shall be Net 30 days.
- Prompt payment discount of _____ percent of the net dollar will be offered to the Owner if the invoice is paid within _____ days after the receipt of the invoice.

RECEIPT OF ADDENDA: the undersigned Contractor acknowledges receipt of Addenda to the Solicitation, Specifications, and other Solicitation documents.

State number of Addenda received: ______.

It is the responsibility of the Bidder to ensure all Addenda have been received and acknowledged.

By signing below, the Undersigned agree to comply with all terms and conditions contained herein.

Company: ____

Bid Date: _____

Authorized Signature:

Title: _

PRICE BID SCHEDULE: IFB-4822-SH Garage Door Upgrades

ltem No.	Description	Total Price
1	All labor, equipment, supplies, materials, freight (F.O.B. Destination – Freight Pre-paid and Allowed to each site), travel, mobilization costs, and all other costs related to the successful completion of the project, as per the solicitation documents.	

Total Bid Price Written: _____

By signing below, the Undersigned agree to comply with all terms and conditions contained herein.

Company: _____

Authorized Signature:

Title:_____

Bidder proposes to subcontract the following portion of Work:

Name & address of Sub-Contractor	Description of work to be performed	% of <u>Contract</u>

Bidder acknowledges the right of the City to reject any and all Bids submitted and to waive informalities and irregularities therein in the City's sole discretion.

By submission of the Bid, each Bidder certifies, and in the case of a joint Bid each party thereto certifies as to his own organization, that this Bid has been arrived at independently, without collusion, consultation, communication, or agreement as to any matter relating to this Bid with any other Bidder or with any competitor.

Attachment 1.a - Original drawings from 1979

PROJECT

FIRE AT, ON FOUR FOR T-ECTVOFGKA JUNCT ON LOCATED AT NORTH WEST CONNER OF 27 20AD AND B 2 20AD *

DESIGN TEAM

ARCHITECT

DILLON H NT/ARCHTELTURE AND PRO ELT MANAJELENT 2004 N 2TH U J LOLD 245-7383

STRUCTURAL ENGINEER

ARMATRONA ENG NEFRS AND ASSOC ATES 03 ROOD AVENUE U. 1010 245 3801

MECHANICAL/ELECTRICAL ENGINEERS

YOPER E GLEER NO CO DULTANTA IL 25 NORTH BTH STREET C . CC.O 2-3-2-3


_		~
	DRAWING INDEX	– u
	$4 \circ -1 = - + EE - + EE - +$	
	A 2 FOUNDAT ON PLAN A 3 FLOOR PLAN	
	A-4 $AELTONn-5 E_EVATONS$	ement
	PROLECT MAN AL ADD TONAL AZCHTTLT 24- DETALGAND SCHED LES ARE LOCATED WITH N	INT URE an
	THIS LA JAL DETA 19 ARE KEYED AN FR	ON-HU JECT N

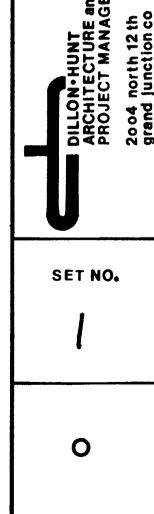
С Ο --æ ----

4

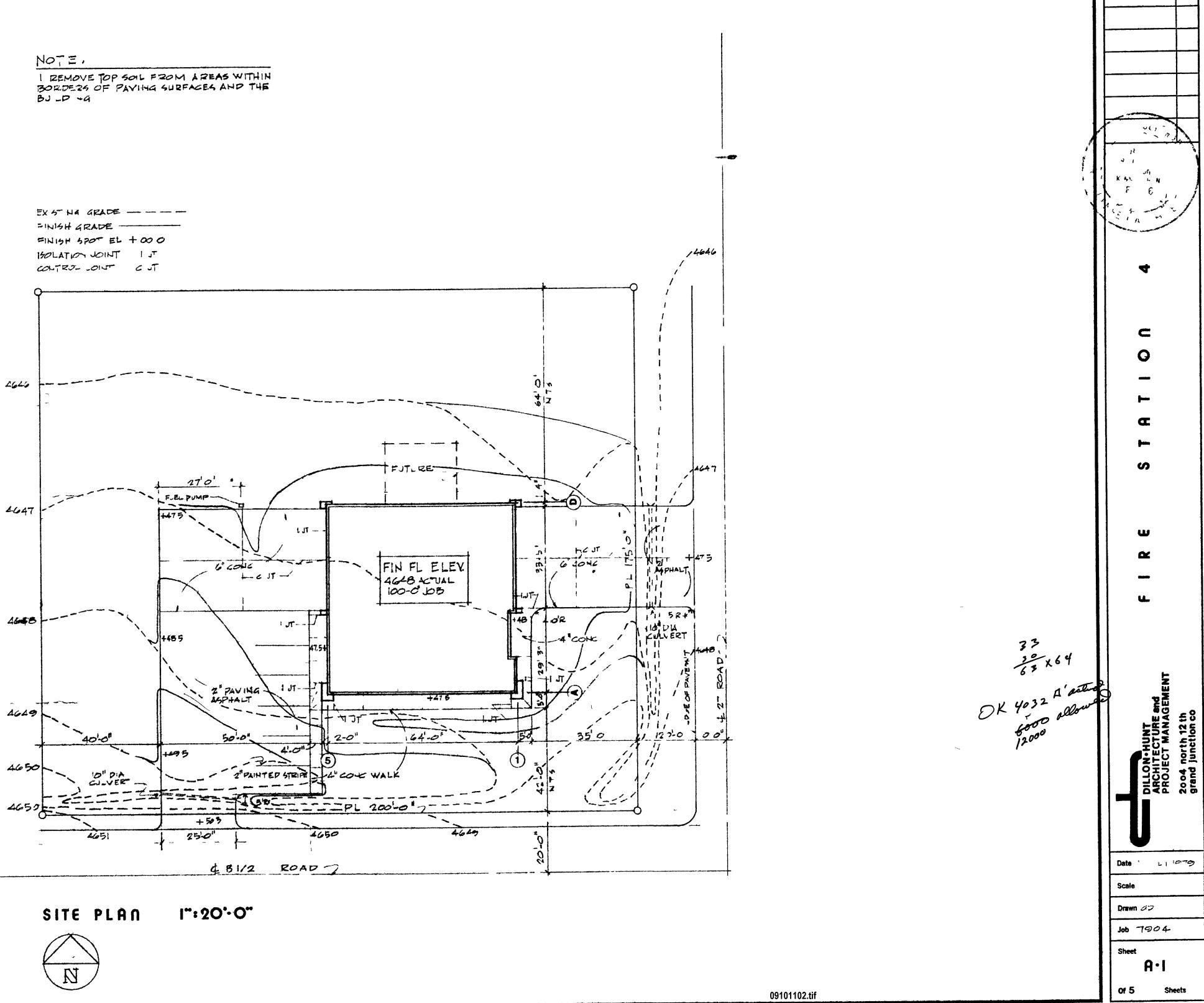
U 2

S

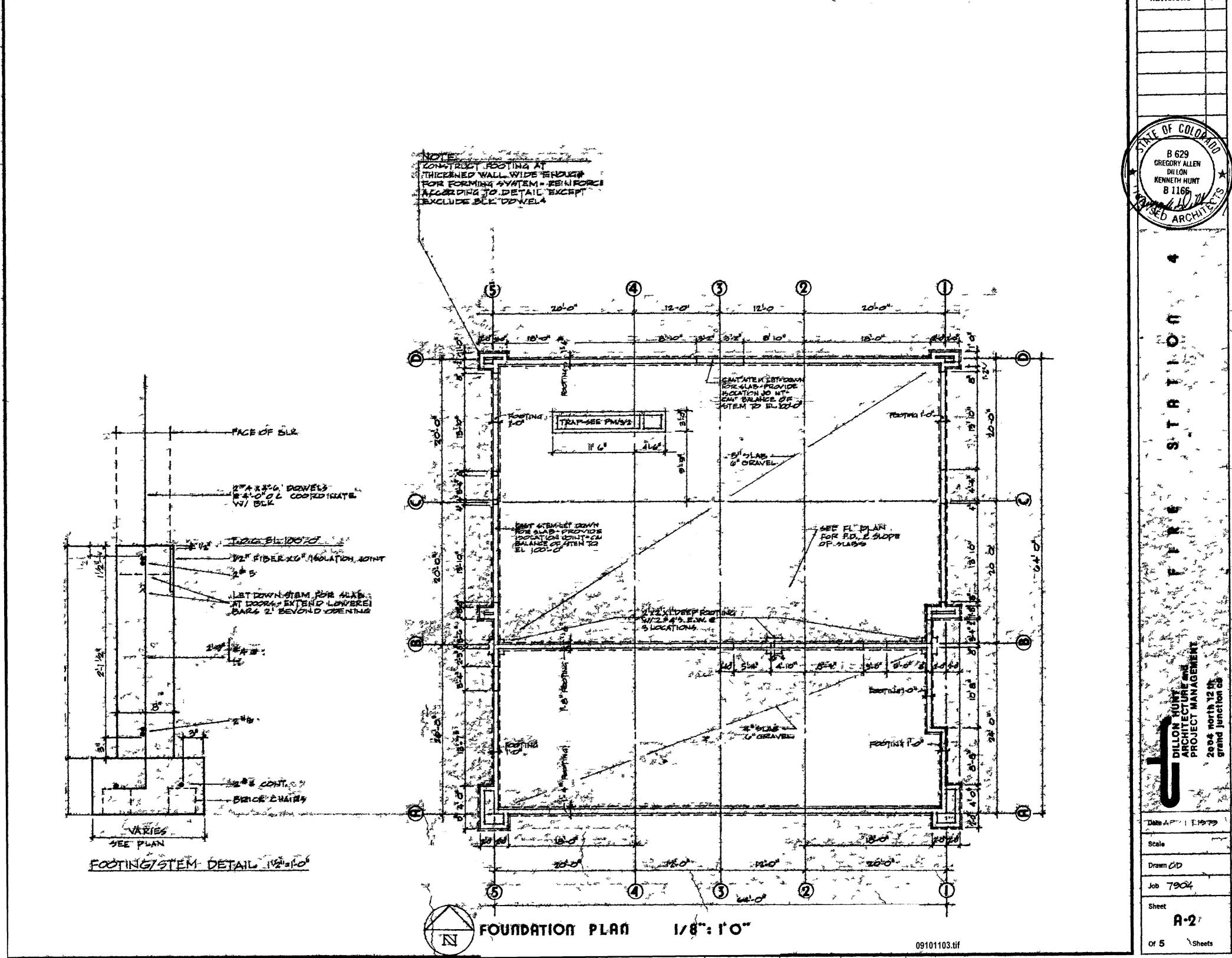


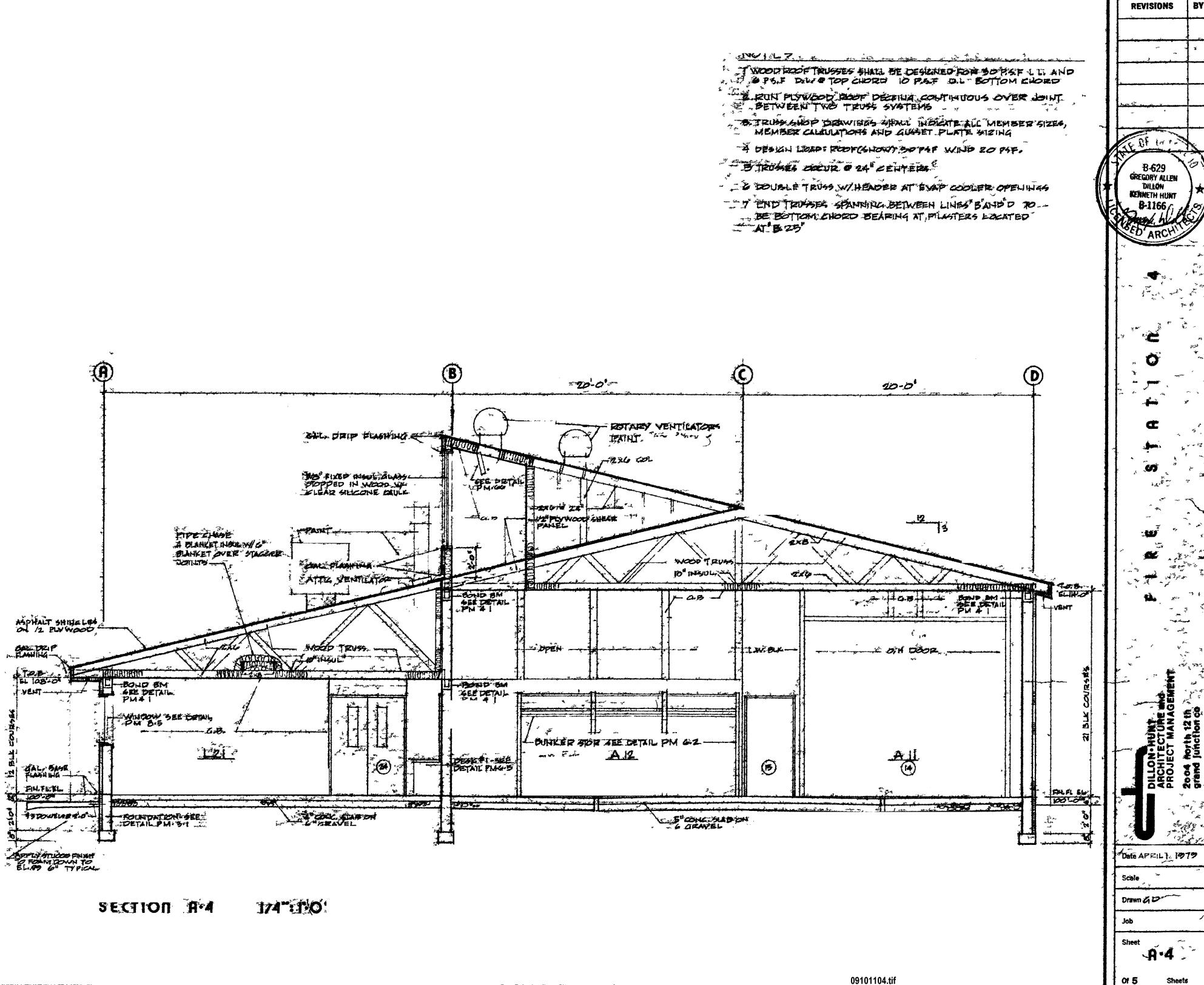


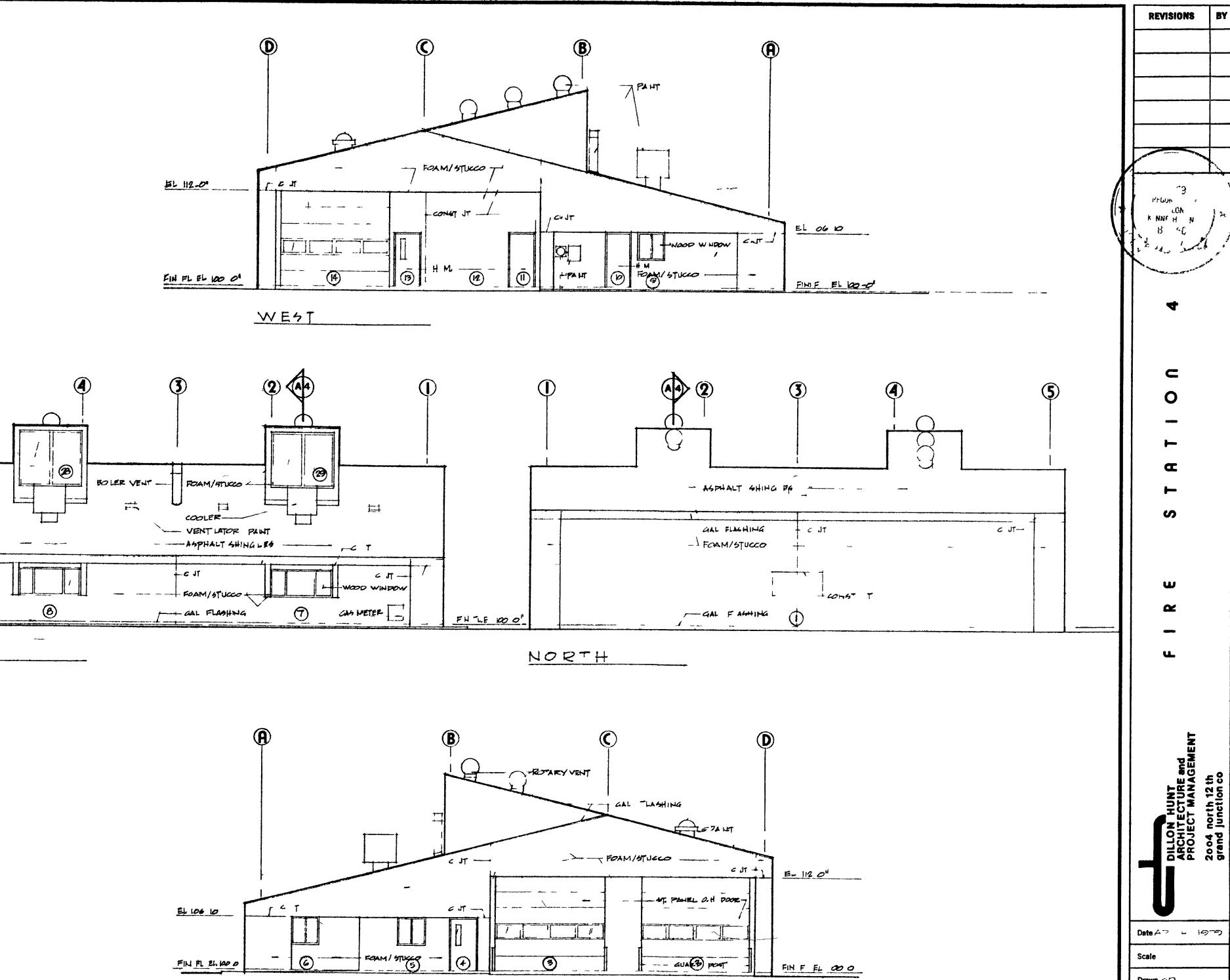
TL I C JT

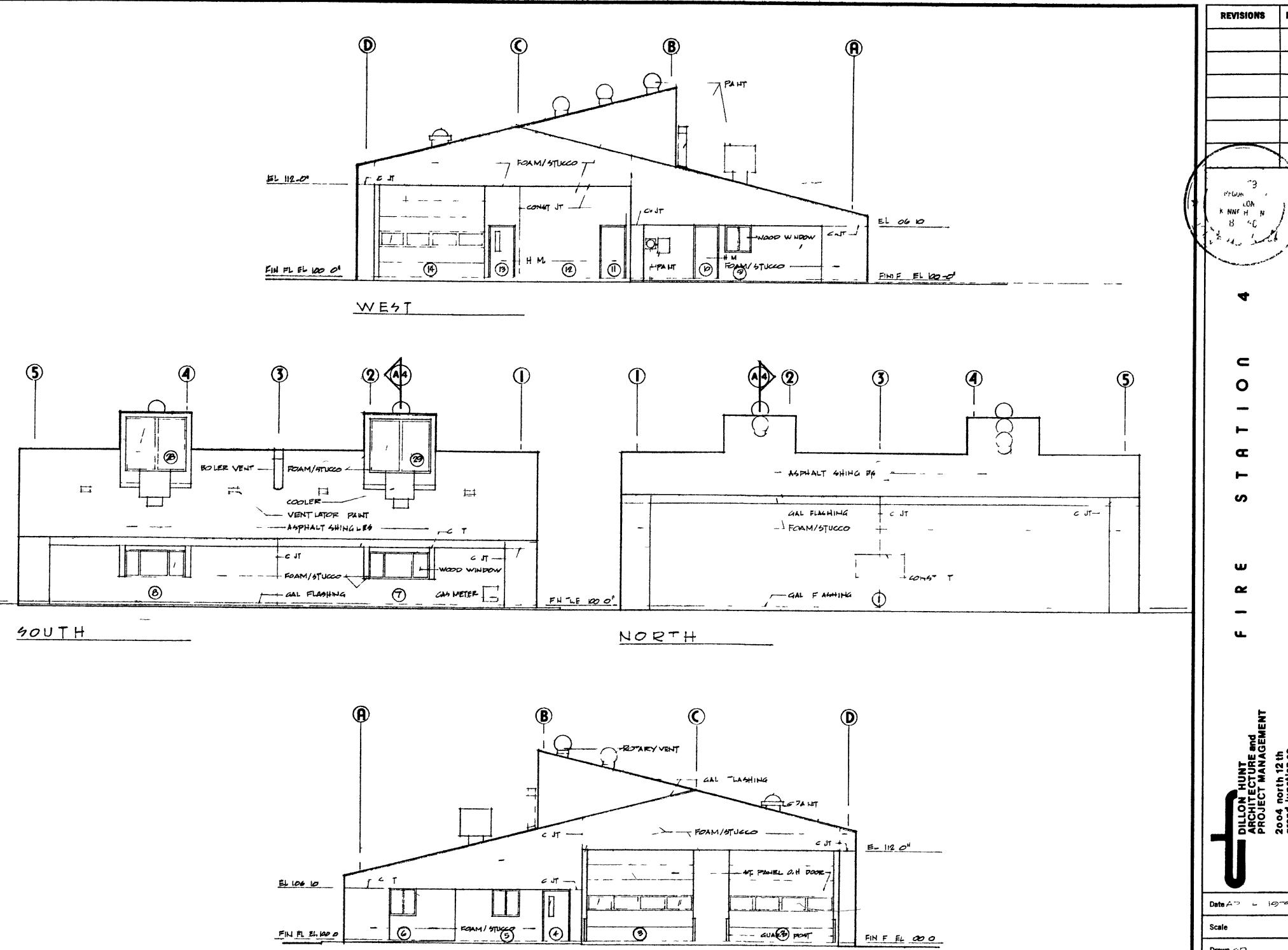


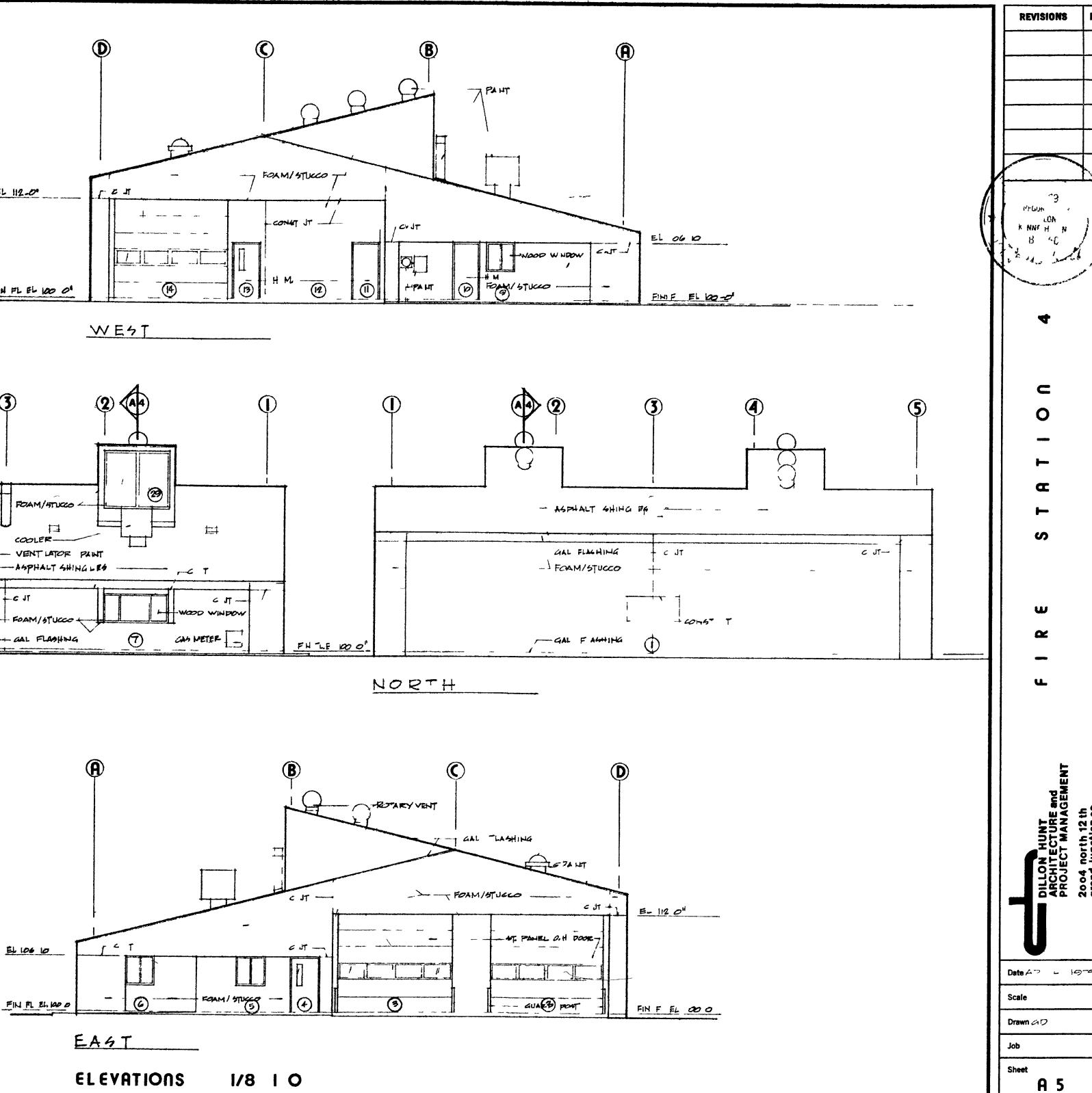








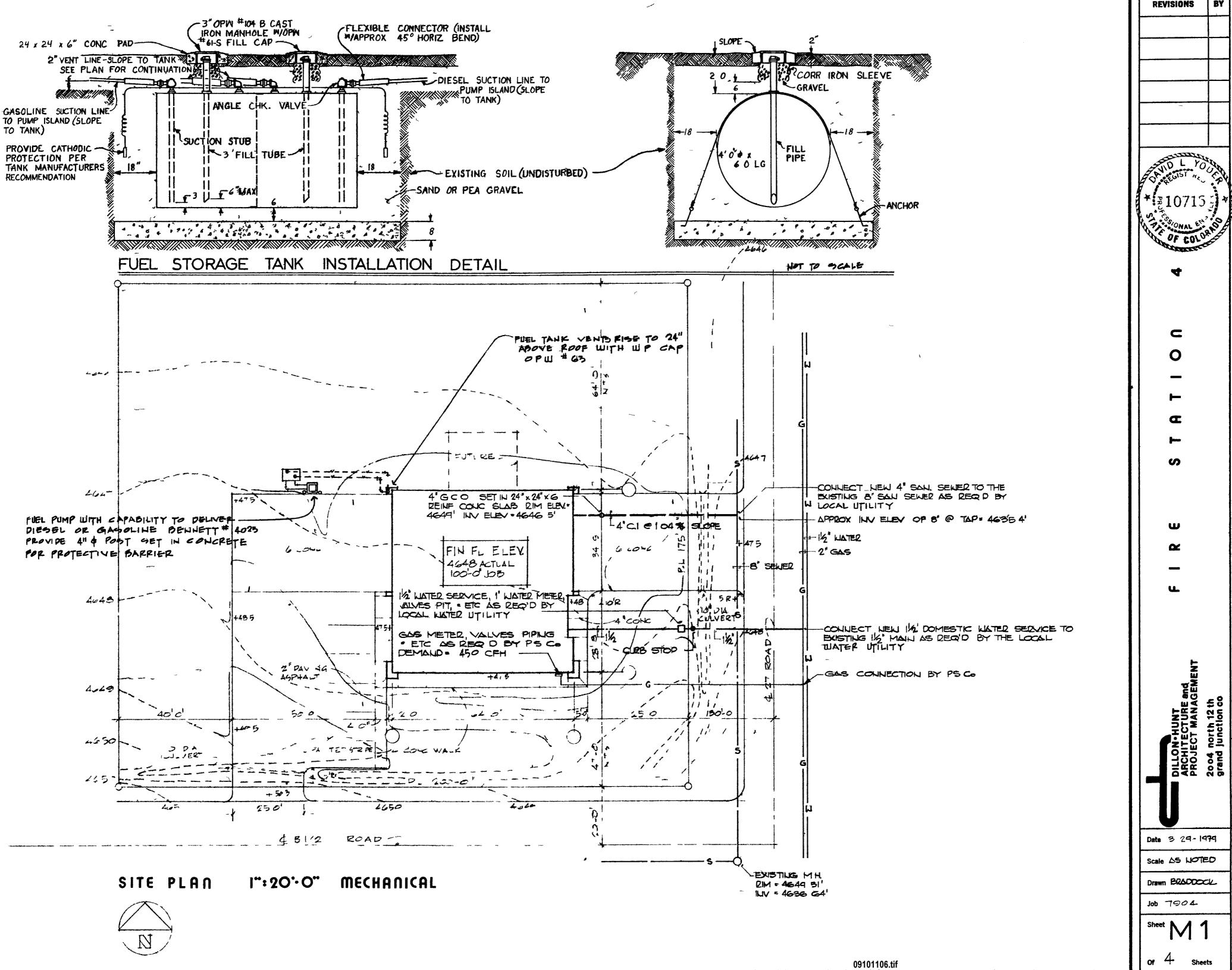


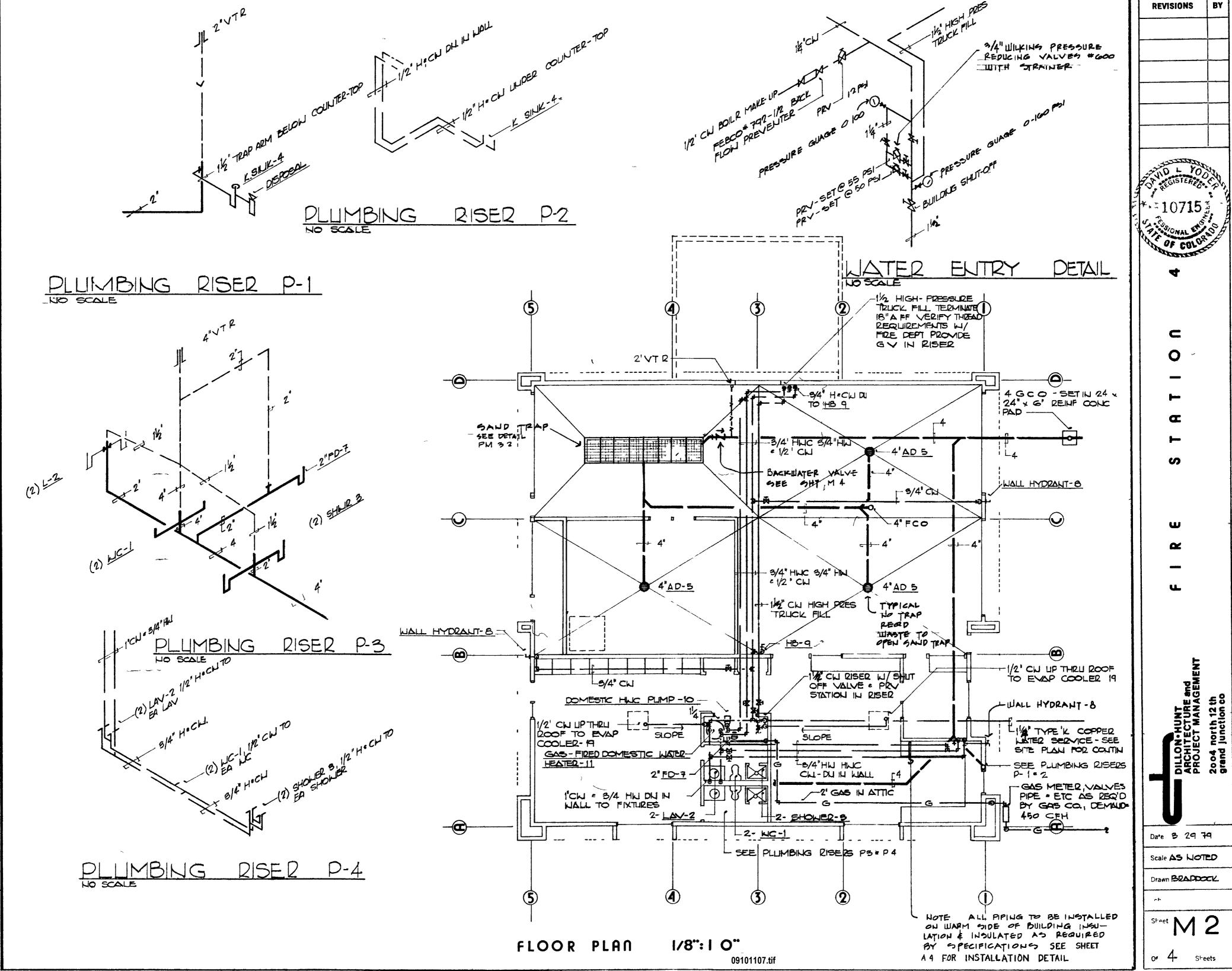


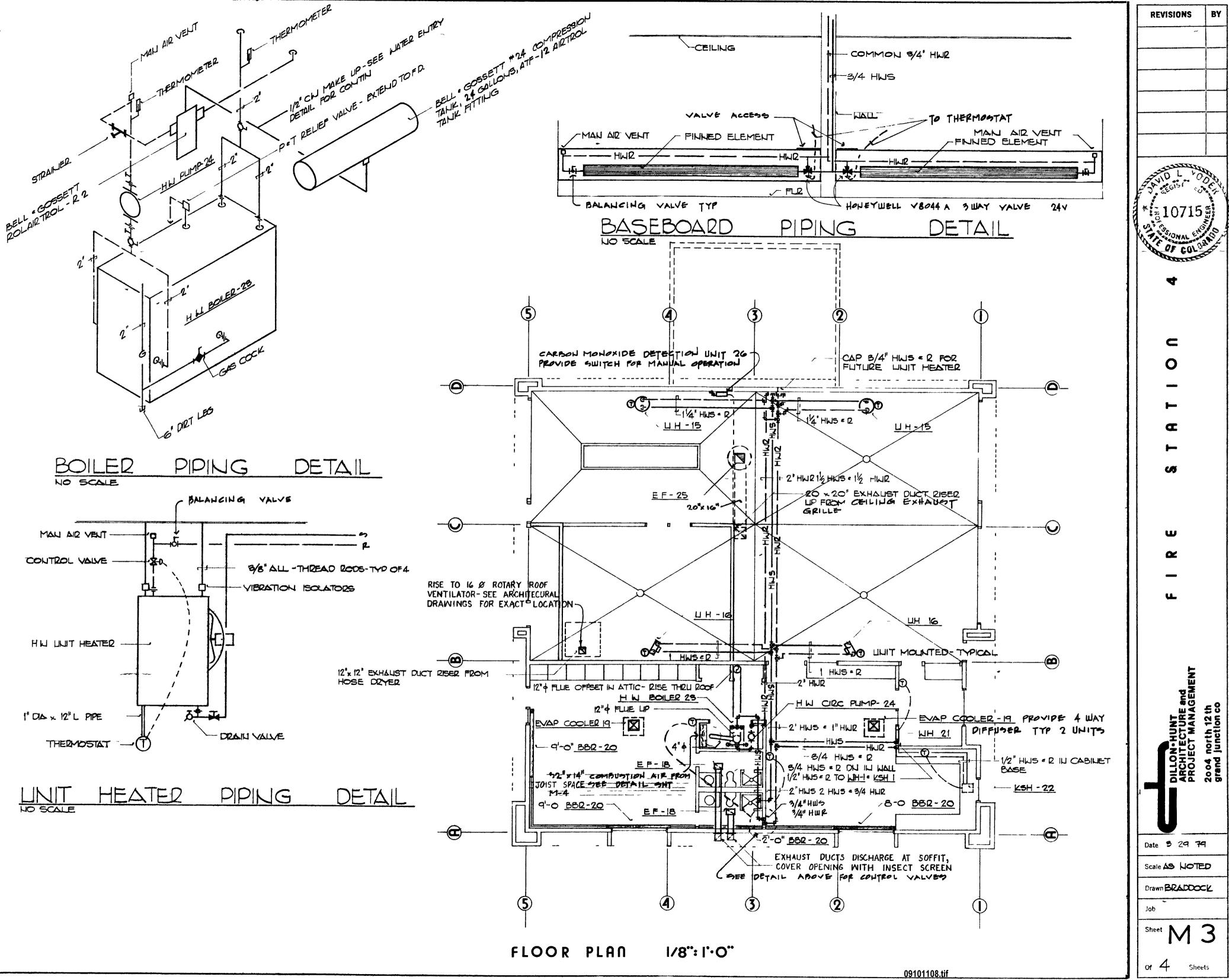
09101105.tif

of 5

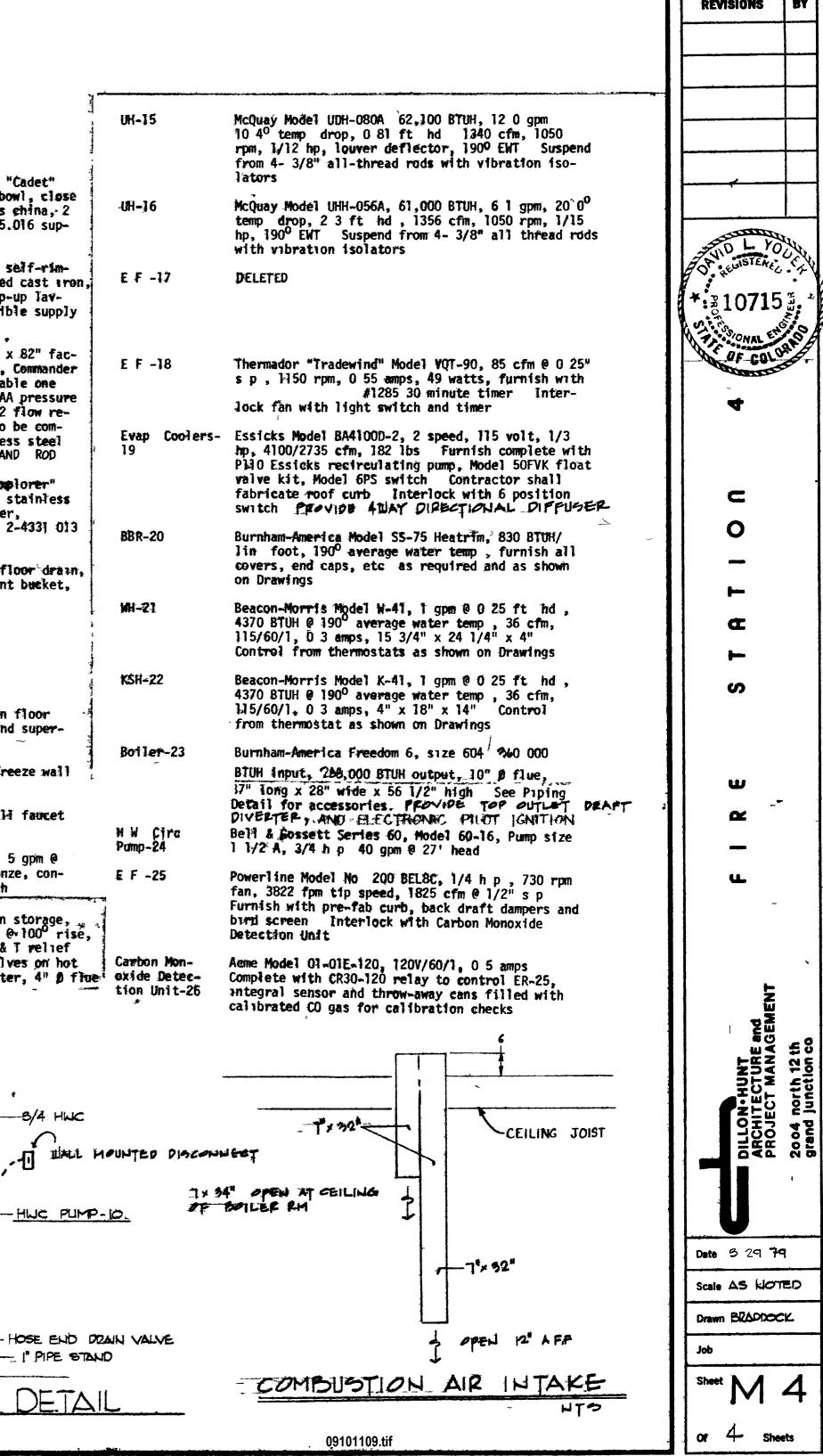
Sheets

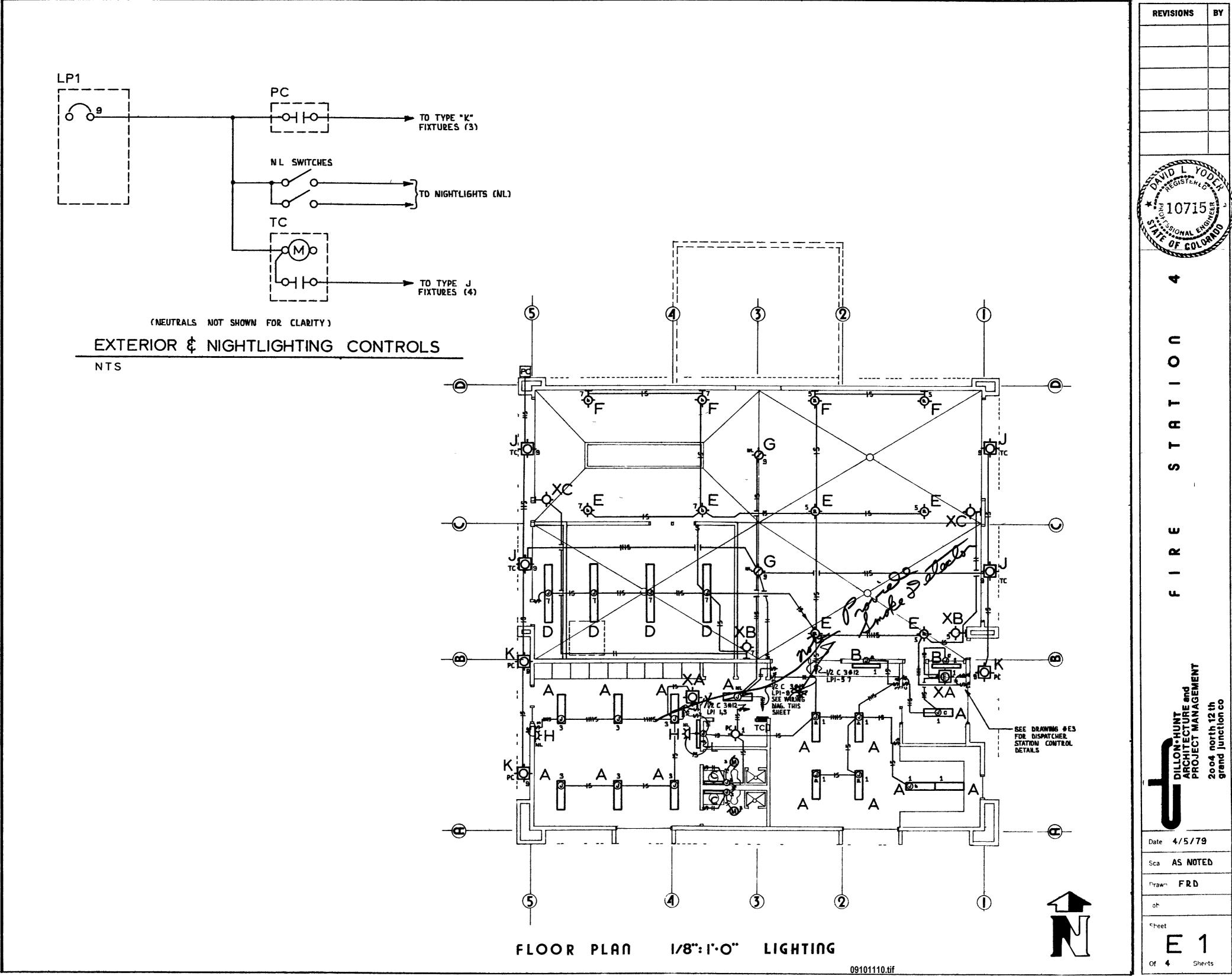


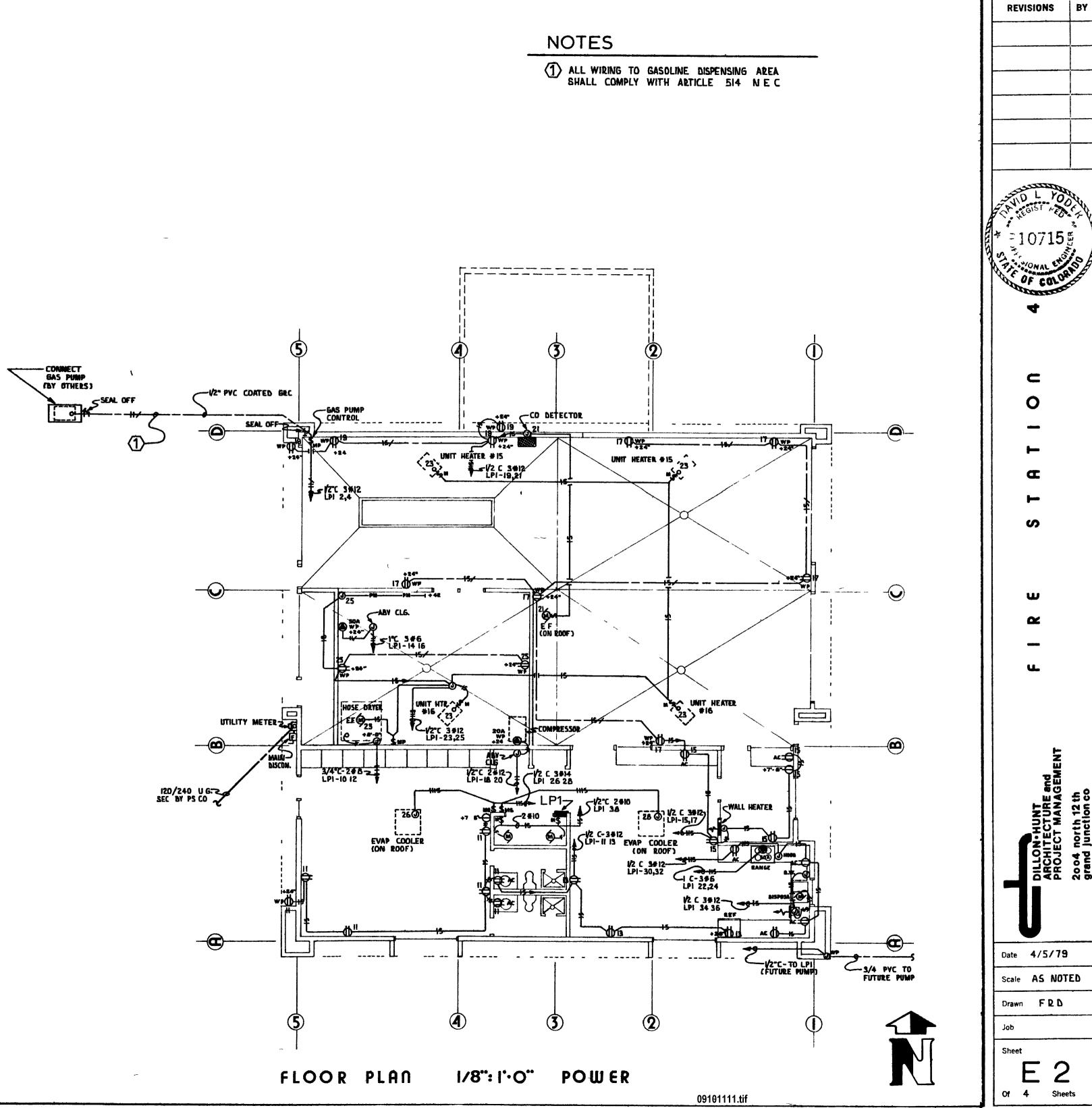




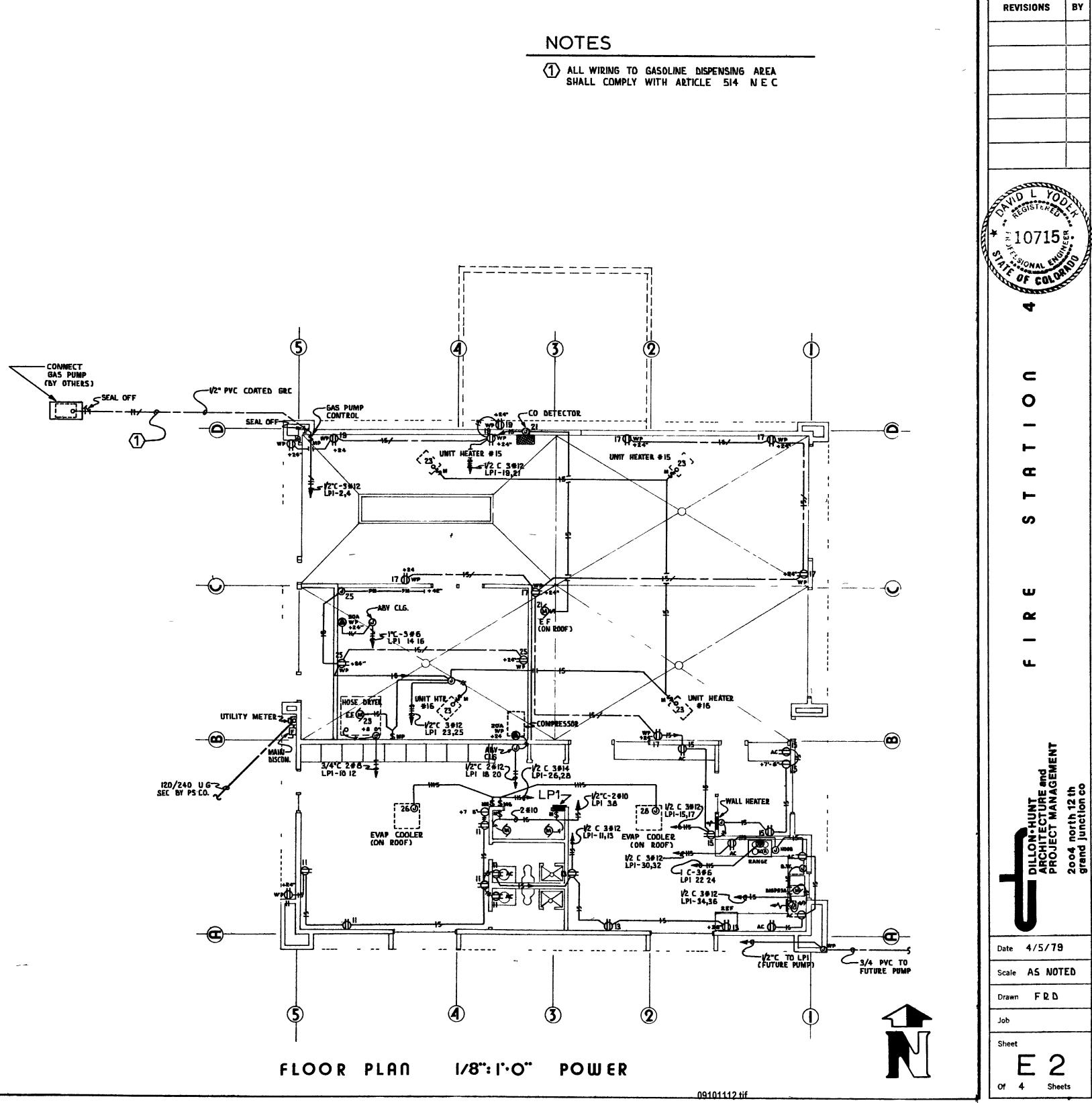
ECHANICAL LEGEND 902 W SANITARY SEVER ABOVE FLEM(STARE) 902 W SANITARY SEVER BELOWFLE (STARE) 904 DY STARE SANTARY SEVER BELOWFLE (STARE) 904 STARES STARE SANTE 904 STOCH DIAL LEADER BELOWFLE (STARE) STARE VALUE 904 STOCH DIAL LEADER CALL STARE VALUE 904 STARES SANTE VALUE 904 STARES SANTE VALUE 905 STARE VALUE SANTE 906 STARES SANTE VALUE 907 STEEL PLANE SANTE 908 STARES SANTE 909 STARES SANTE 900 STARES SANTE 900 STARES SANTE 900 STARES SANTE 900 STARES SANTE	MARK WC-1 Lav-2 * Snower-3 K Stak-4 A D -5	DESCRIPTION American Standard 2109 056 elongated " toilet, elongated siphon jet action bon coupled tank, free standing, vitreous a bolt caps, Church 5330 063 seat, 3405.4 ply pipe American Standard 3301 025 "Horizon" si ming lavatory, fitting ledge, enameied front overflow, 2103 Z03 Heritage pop- atory faucet, 2303 154 lavatory flexib pipes, 4418 026 adjustable "P" trap Power Fiat Commander S-86, 36" x 36" x tory fabricated sandwich wall panels, s shower cabinets are erected on a durab piece, precast Terrazzo floor, #I50-AA equalizing valve and Speakman #S-2242 strictor shower head, shower floor to i plete with integral drain and stannies strainer PROVIDE SHOWER CURTAIN AND American Standard 3258 241 4-hole "Emp 20 gauge, double bowl, self-rimming, s steel sink, back ledge, sound dampener
SOUN SANITARY SEVER ABOVE FUR (datable) SOUN SANITARY SEVER BELON FUR (datable) SOUN SANITARY SEVER BELON FUR (datable) V SANITARY VENT CN DOMESTIC (dotto) FARTER HN DOMESTIC (dotto) FARTER HN DOMESTIC (dotto) FARTER HN DOMESTIC (dotto) FARTER HN DOMESTIC (dotto) FARTER SOL STORM - DEAN (LEADER ABOVE FUR SOUND SALANCE VALVE SOUND HEATING FURTER (LEADER ABOVE FUR HAR HEATING FURTER (LEADER ABOVE FUR HAR HEATING FURTER HAR HEATING FURTER	Lav-2 * * Snower-3 K Stak-4	toilet, elongated siphon jet action bon coupled tank, free standing, vitreous is bolt caps, Church 5330 063 seat, 3405.4 ply pipe American Standard 3301 025 "Horizon" si ming lavatory, fitting ledge, enameied front overflow, 2103 703 Heritage pop- atory faucet, 2303 154 lavatory flexib pipes, 4418 026 adjustable "P" trap Power Fiat Commander S-86, 36" x 36" x tory fabricated sandwich wail panels, shower cabinets are erected on a durab piece, precast Terrazzo floor, #I50-AA equalizing valve and Speakman #S-2242 strictor shower head, shower floor to is plete with integral drain and stanless strainer PROVIDE SHOWER CURTAIN AND American Standard 3258 241 4-hole "Emp 20 gauge, double bowl, self-rimming, s steel sink, back ledge, sound dampener
V SAMITALY VENT CN DOMESTIC GOED JUSTED HN DOMESTIC GOED JUSTED HN DOMESTIC HOT HATED HNC DOMESTIC HOT HATED SOL STOCH DEAN LEADED BELON FLP SOL STOCH DEAN LEADED DEAN FLP SOL SOL	* * Snower-J K Stak-4	coupled tank, free standing, vitreous a bolt caps, Church 5330 063 seat, 3405.4 ply pipe American Standard 3301 025 "Horizon" so ming lavatory, fitting ledge, enameted front overflow, 2103 703 Heritage pop- atory faucet, 2303 154 lavatory flexib pipes, 4418 026 adjustable "P" trap Power Fiat Commander S-86, 36" x 36" x tory fabricated sandwich wall panels, shower cabinets are erected on a durab piece, precast Terrazzo floor, #I50-AA equalizing valve and Speakman #S-2242 strictor shower head, shower floor to i plete with integral drain and stanless strainer PROVIDE SHOWER CURTAIN AND American Standard 3258 241 4-hole "Emp 20 gauge, double bowl, self-rimming, s steel sink, back ledge, sound dampener
CN DOMESTIC GOED JUSTED HU DOMESTIC HOT HATED HU DOMESTIC HOT HATED SOL SOL SOL SOL SOL SOL SOL SOL	* * Snower-J K Stak-4	bolt caps, Church 5330 063 seat, 3405.4 ply plpe American Standard 3301 025 "Horizon" si ming lavatory, fitting ledge, enameled front overflow, 2103 703 Heritage pop- atory faucet, 2303 154 lavatory flexib pipes, 4418 026 adjustable "P" trap Power Fiat Commander S-86, 36" x 36" x tory fabricated sandwich wall panels, i shower cabinets are erected on a durab piece, precast Terrazzo floor, #I50-AA equalizing valve and Speakman #S-2242 strictor shower head, shower floor to i plete with integral drain and stainless strainer PROVIDE SHOWER CURTAIN ANI American Standard 3258 241 4-hole "Emp 20 gauge, double bowl, self-rimming, s steel sink, back ledge, sound dampener
HN DOMESTICE/HOT HATER HNC DOMESTICE/HOT HATER SOL STORM DRAN LEADER ADDRETING SOL STORM DRAN LEADER ADDRETING SOL STORM DRAN LEADER ADDRETING G G NATURAL GAS B STORM DRAN LEADER ADDRETING G G NATURAL GAS B STORM DRAN LEADER ADDRETING B STORM DRAN LEADER ADDRETING CH CH G G MATURAL GAS B CH CH CH HAS HEADER TRANCE VALVE LIBRICATED PLUG COCK LINON HAR HEADELE DACT CONNECTION SANGLE CLADE DAMPER TV TOLING CLAMES <	* * Snower-J K Stak-4	American Standard 3301 025 "Horizon" si ming lavatory, fitting ledge, enameled front overflow, 2103 703 Heritage pop- atory faucet, 2303 154 lavatory flexib pipes, 4418 026 adjustable "P" trap Power Fiat Commander S-86, 36" x 36" x tory fabricated sandwich wall panels, shower cabinets are erected on a durab piece, precast Terrazzo floor, #150-AA equalizing valve and Speakman #S-2242 strictor shower head, shower floor to i plete with integral drain and stainless strainer PROVIDE SHOWER CURTAIN ANI American Standard 3258 241 4-hole "Emp 20 gauge, double bowl, self-rimming, s steel sink, back ledge, sound dampener
HUC DOMESTIC HOT LIATED CLDC. SOL SOL SOL SOL SOL STOZM-DUAN LEADED ABONT SOL STOZM-DUAN LEADED ABONT SOL SOL SOL SOL SOL SOL SOL SOL	* * Snower-J K Stak-4	ming lavatory, fitting ledge, enameled front overflow, 2103 Z03 Heritage pop- atory faucet, 2303 154 lavatory flexib pipes, 4418 026 adjustable "P" trap Power Fiat Commander S-86, 36" x 36" x tory fabricated sandwich wall panels, is shower cabinets are erected on a durab piece, precast Terrazzo floor, #150-AA equalizing valve and Speakman #S-2242 strictor shower head, shower floor to is plete with integral drain and stainless strainer PROVIDE SHOWER CURTAIN AND American Standard 3258 241 4-hole "Emp 20 gauge, double bowl, self-rimming, s steel sink, back ledge, sound dampener
SOL STOCKI-DUÁN LEADEL ABOARTIPLO SOL STOCKI-DUÁN LEADEL SOL STOCKI-DUÁN LEADEL SOL SOL LANG SOL SOL SOL SOL SOL SOL SOL SOL SOL SOL SOL SOL SOL SOL SOL SOL SOL	K Stak-4	front overflow, 2103 703 Heritage pop- atory faucet, 2303 154 lavatory flexible pipes, 4418 026 adjustable "P" trap Power Fiat Commander S-86, 36" x 36" x tory fabricated sandwich wall panels, is shower cabinets are erected on a durab piece, precast Terrazzo floor, #I50-AA equalizing valve and Speakman #S-2242 strictor shower head, shower floor to is plete with integral drain and stainless strainer PROVIDE SHOWER CURTAIN AND American Standard 3258 241 4-hole "Emp 20 gauge, double bowl, self-rimming, s steel sink, back ledge, sound dampener
SOL STOCH DOAN LEADER BELON FLP G NATURAL GAS B ELBON 10 ⁻¹ ELBON 10 ⁻¹ ELBON 10 ⁻¹ TEE 10 ⁻¹ TEE 10 ⁻¹ G GV G HUB HEATHING HUB HEATHING GV G GV G GV <	K Stak-4	pipes, 4418 026 adjustable "P" trap Power Fiat Commander S-86, 36" x 36" x tory fabricated sandwich wall panels, is shower cabinets are erected on a durab piece, precast Terrazzo floor, #150-AA equalizing valve and Speakman #S-2242 strictor shower head, shower floor to is plete with integral drain and stainless strainer PROVIDE SHOWER CURTAIN ANI American Standard 3258 241 4-hole "Emp 20 gauge, double bowl, self-rimming, s steel sink, back ledge, sound dampener
G NATURAL GAS ELBOM UP ELBOM UP TEE UP TEE ON GV. GATE VALVE CHV. CHÉCK VALVE CHV. CHÉCK VALVE BV BALANCE VALVE LIBORATED PLUG COCK LINON HUB HUB HUB HEATING BATEZ SUPPLY. HUB HUB HUB HEATING BATEZ DETURN FLEXELE DUCT CONNECTION SAUDE DAMPEZ CL SERVICE KEIGHT CAST 120M VCP VITZMED CLAY PIPE	K Stak-4	tory fabricated sandwich wall panels, i shower cabinets are erected on a durab piece, precast Terrazzo floor, #150-AA equalizing valve and Speakman #S-2242 strictor shower head, shower floor to i plete with integral drain and stainless strainer PROVIDE SHOWER CURTAIN AND American Standard 3258 241 4-hole "Emp 20 gauge, double bowl, self-rimming, s steel sink, back ledge, sound dampener
Image: Second	K Stak-4	tory fabricated sandwich wall panels, i shower cabinets are erected on a durab piece, precast Terrazzo floor, #150-AA equalizing valve and Speakman #S-2242 strictor shower head, shower floor to i plete with integral drain and stainless strainer PROVIDE SHOWER CURTAIN AND American Standard 3258 241 4-hole "Emp 20 gauge, double bowl, self-rimming, s steel sink, back ledge, sound dampener
Image: Second		piece, precast Terrazzo floor, #150-AA equalizing valve and Speakman #S-2242 strictor shower head, shower floor to i plete with integral drain and stainless strainer PROVIDE SHOWER CURTAIN AND American Standard 3258 241 4-hole "Emp 20 gauge, double bowl, self-rimming, s steel sink, back ledge, sound dampener
THE UP THE DN THE DN GV GATE VALVE CHV CHV CHV CHECK VALVE BV BOLANKE VALVE LIBRICATED PLUG COCK LINON HUS HEATING THATED EUPLY HUS HEATING THATED ETLICH FLEWELE DUCT CONNECTION Shop Shople Damper TV TUDUNG VALES FD. FIZE DAMPER CI SERVICE MEIGHT CAST HON VCP VITOPED CLAY PPE		strictor shower head, shower floor to i plete with integral drain and stannless strainer PROVIDE SHOWER CURTAIN AND American Standard 3258 241 4-hole "Emp 20 gauge, double bowl, self-rimming, s steel sink, back ledge, sound dampemer
Image: State of the state		plete with integral drain and stainless strainer PROVIDE SHOWER CURTAIN AN American Standard 3258 241 4-hole "Exp 20 gauge, double bowl, self-rimming, s steel sink, back ledge, sound dampener
GV GATE VALVE N GV CHÉCK VALVE CHV CHÉCK VALVE BV BALANCE VALVE BV BALANCE VALVE LIPRICATED PLUG COCK LINON HUS HEATING HATER SUPPLY HUR HEATING HATER REPAY FLEXIBLE DICT CONNECTION BDD SNIGLE BLADE DAMPED TV TUDING VALES FO. FIZE DAMPER CI SERVICE NEIGHT CAST 1201 VCP VITZIFIED CLAY, PIPE		American Standard 3258 241 4-hole "Emp 20 gauge, double bowl, self-rimming, s steel sink, back ledge, sound dampemer
CHV. CHÉCK VOLVE B.V. BOLANKE VOLVE B.V. BOLANKE VOLVE LIPPICATED PLUG COCK LINKON HUS HEATING NATER SUPPLY. HUR HEATING WATER REPAY FLEXIBLE DUCT CONNECTION SOD SUGLE DUCT CONNECTION FLEXIBLE DUCT CONNECTION FD. FLEXIBLE DUCT CONNECTION VC.P VITIZIPED CLAY , PIPE		20 gauge, double bowl, self-rimming, s steel sink, back ledge, sound dampemer
B.V BOLANICE VALVE LUBORATED PLUG COCK LUNION HUS HUS HUS DUCT OUNECTION FLEXIBLE DUCT CONNECTION SOD SUGLE PLADE DAMPED TV TUDING VALES FD. PLEX DUCT CONNECTION FD. PLEX DUCT FD. PLEX FD. PLEX PLEX FD. PLEX FD. PLEX FD. PL	A Ð -5	steel sink, back ledge, sound dampener
HUBRICATED PLUG COCK LINION HUB HUB HUB HUR HUR HUR HUR HUR HUR HUR HUR	A Ð -5	
INNON HUS HUS HUS HUR HUR <td< td=""><td>A D -5</td><td>4200 028 Aquarian II kitchen faucet, 2 crumb cup strainer drain</td></td<>	A D -5	4200 028 Aquarian II kitchen faucet, 2 crumb cup strainer drain
HUS HUS HUS HEATING FURTER SUPPLY. HUR HEATING FURTER RETURN HUR HEATING FURTER RETURN FLEWBLE DUCT CONNECTION Ship Shushe built duct connection Ship Shushe built duct connection FD. FIRE DAMPER Cl. SERVICE WEIGHT CAST IRON VC.P VITRIFIED CLAY, PIPE	A D -5	•
HUR HUR HEATING HATER RETURN FLEXIBLE DUCT OCNNECTION SDD SNOLE BLADE DAMPER TV TURUNG VALLES FR. FIRE DAMPER R1 SERVICE KEIGHT CAST IRON VC.P VITREED CLAY, PIPE		Josam 34430 Series coated cast from fli round top, and removable deep sediment
FLEXIBLE DUCT CONNECTION BOD SNIGLE BLADE DAMPED TV TUDINKS VALLES FD. FIDE DAMPER CI. SEEVICE NEIGHT CAST IDON VC.P VITDIPED CLAY , PIPE		heavy duty grate, cast from top
550 Single Blade Damper TV Tubung Valles FD. FIDE Damper R1. Secure Leight cast ioni VC.P VITDIFED CLAY PIPE	A D -6	DELETED
Ship Shughe flade damped TV Tubunks valles FD. FIDE Damped Cl. SERVICE KEIGHT CAST IRON VC.P VITRIFIED CLAY, PIPE		
FD. FIZE DAMPER CI. SEQVICE KEIGHT CAST IQUAL VC.P VITIZIFIED CLAY, PIPE		
CL SEQVICE LEIGHT CAST IDON VC.P VITZIPIED CLAY, PIPE	F.D -7	Josam 30000-A Series coated cast iron drain, adjustable satin nickaloy round
VC.P VITRIPED CLAY, PIPE		flo strainer
y	₣₽.₩ H8	Josam 71200 Series cast bronze non-fre hydrant, nozzle type vacuum breaker
IE INTERT ELEVATION		
	H B -9	Chicago faucet Model #952, inside sili with vacuum breaker
A.F.F. ABOVE FINISH FLOOD		
2.G. RETURN DR GRILLE,	Domestic HWC Pump-10	Bell & Gossett Series PR, 3/4" size, 5 17' hd , 1/6 H P , 115/60/1, all-bronz
S.D. SUPPLY AIZ DIFFUSED		trolled by wall mounted toggle switch
5.2 SUPPLY AIR REGISTER		State Model AX=100-NRT7-5, 100 gallon
E.G. EXHAUST M2 GOLLE		90,000 BTUH input, 75 6 gph recovery @ 82' high x 26' dia , furnish with P &
	1 507 -	valve, dielectric unions and gate valv
NOTE MECHANICAL CONTRACTOR SEE	and a state of the second s	and cold water supplies to water heater
ARCHITECTURAL DRAWING SHEET A-5	1 H CL	
FOR ROTARY ROOF VENTILATORS TO	THERMOMETER	
BE PROVIDED AND INSTALLED BY		
-	1 GAS	
THE SHEET METAL CONTRACTOF		
FINISHED FLOOR-	Pet Relief Value	
		G T B
	TEND FULL SIZE TO	
SOIL PIPE CUT TO HEIGHT		: DWH-11
	GAS COCK	
FLOW		
		#0+14E
BRASS BACKWATER VALVE JOSAM SERIES 1100 SIZE 4"	G"DIZT LEC	
) UIDE T		
BACKWATER VALVE INSTALLATION DETAIL		P HEATER
NO SCALE	1 1 4	

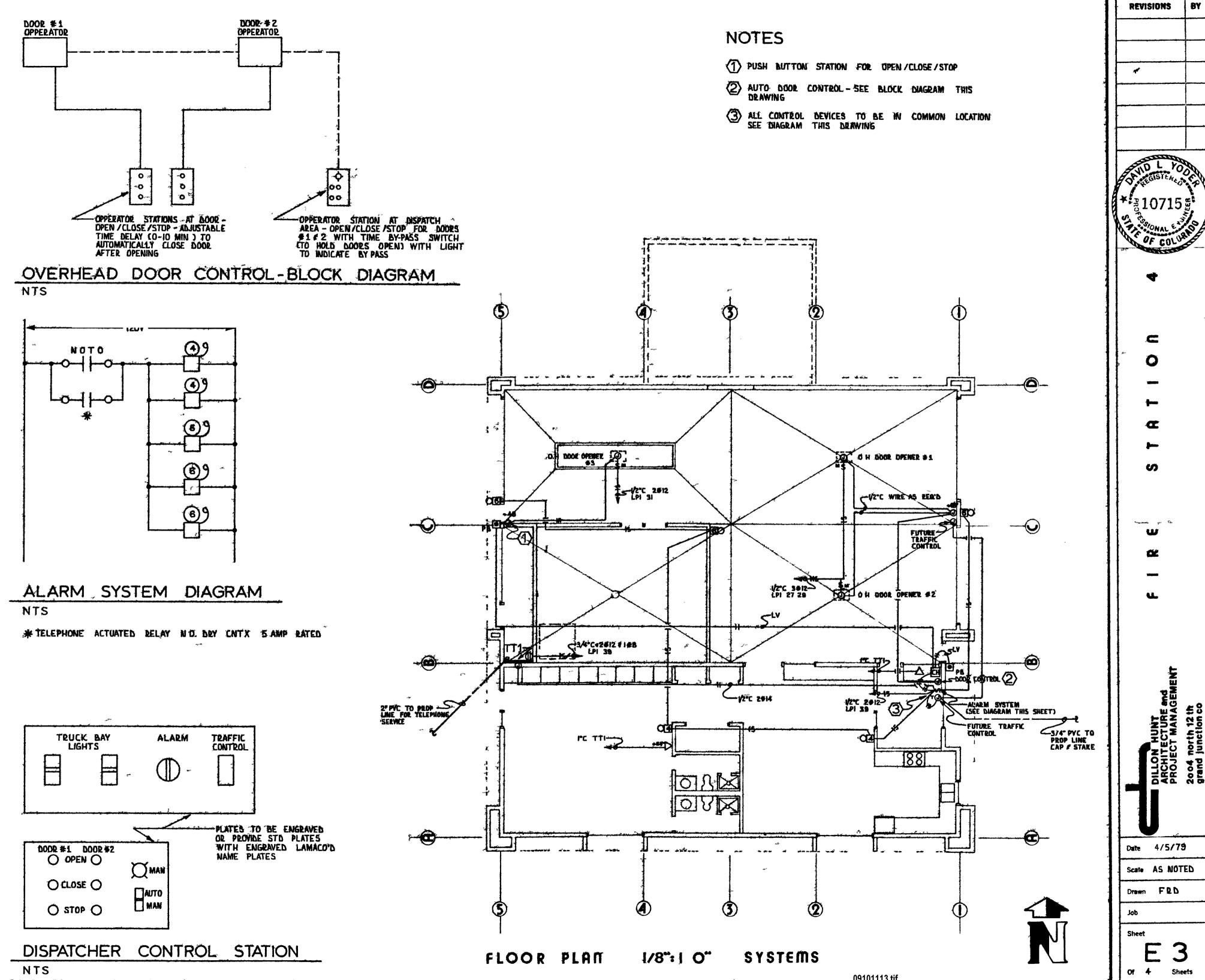








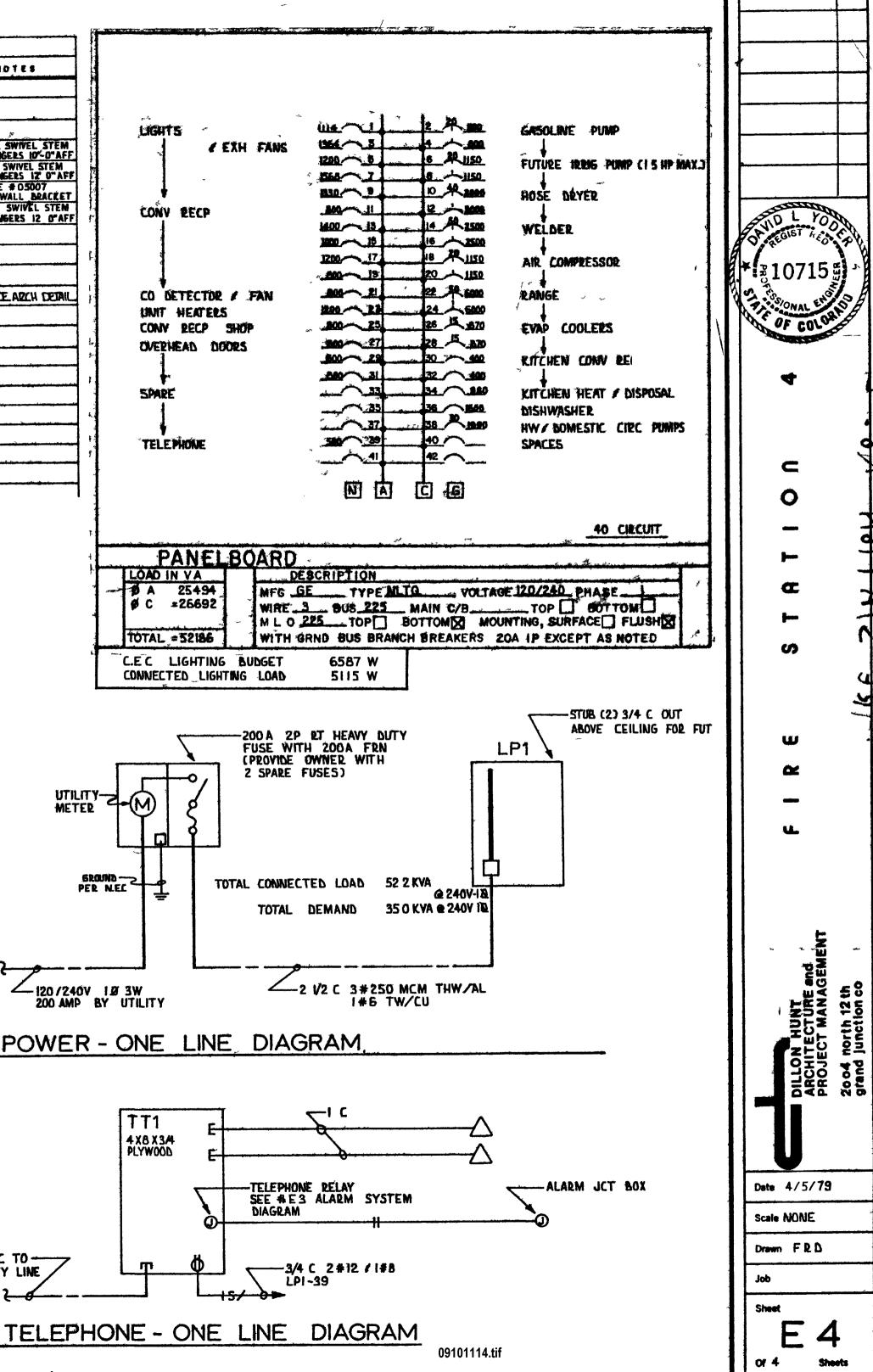




	and the second	
E	LECTRICAL SYMBOLS	
NOTE	SUBSCRIPTS ARE ADDED TO SYMBOL TO DENOTE SPE	A FLUORE
	CIAL VARIATIONS OF STANDARD EQUIPMENT (S _K DENOTES KEY OPERATED SWITCH)	A FLUORE
	SYNBOLS ARE GENERAL & MAY OR NAY NOT BE FOUND ON EACH DRAWING	C
	BE FOUND ON EACH DRAWING	
	- CONDUIT RUN CONCEALED IN CEILING OR WALL	E HI PRES
1	- CONDUCT NON CONCEALED IN FLOOR OR UNDERGROUND	F
	CONDULT RUN EXPOSED CONDULT TURNING UP	G
•	CONDULT TURNING DOWN	H INCANDE
1	-LOW VOLTAGE WIRING . -Plugnold	J HI PRES
	-FLEXIBLE METALIC CONDUIT	K
	NUMBER OF NOT CONDUCTORS NUMBER OF NEUTRAL CONDUCTORS	L PLUDGES
	-NUMBER OF BROUND CONDUCTORS	M
ă	CEILING LIGHT SURFACE Ceiling Light Recessed	N
0 00 0	CEILING LIGHT RECEBSED WALL WASHER Wall Light Surface	Ρ
	FLUORESCENT FIXTURE SURFACE	R
b	FLUORESCENT STRIP Light Track	S
	FLUORESCENT FIXTURE RECESSED	
8	EXIT LIGHT CLOCK OUTLET	XAEMERCY
e	DUPLEX CONVENIENCE OUTLET WALL MOUNT	XB XC
e _v , ev	WP WEATHERPROOF 6 Fi Ground Fault interüpter	
0	CONVENIENCE OUTLET IN FLOOR	1 1
	PHONE OUTLET WALL Phone outlet floor	
	SPECIAL PURPOSE OUTLET WALL	
0 4	JUNCTION BOX Television outlet	
	SINGLE POLE SWITCH	
*2 *3	DOUBLE POLE SWITCH 3 WAY SWITCH	
*	4 WAY SWITCH Switch for Low Voltage System	
¥LV \$#	SWITCH W/PILOT LIGHT	
	MANUAL MOTOR START ING SWITCH	
	KEY OPERATED SWITCH	
12	DIMMER SWITCH MAGNETIC MOTOR SWITCH	DEVIC
Ð	MAGNETIC CONTACTOR SAFETY SWITCH-FUSIBLE (SIZE & NO. OF POLES & FUZE	NEY MEG 8
	SIZE INDICATED)	
noerCh	SAFETY SWITCH NOR-FUSIBLE(SIZE & NO OF POLES INDICATED)	\$ LEVITON \$
\$	NOTOR	e
	EXHAUST FAN Time Clock	Q
	INTERCOM OUTLET	
S	MICROPHONE OUTLET Speaker outlet	SE D LEVITON
	BRANCH CIRCUIT PANEL	S BY ME
B	POWER PANEL Electric Service Entrance Equipment	\$ 50.0 0
N B	TELEPHONE TERMINAL CABINET	\$ •
	BELL PUSH BUTTON	C EDWARDS
	BUZZER CHME	
	FIRE ALARM STATION	
	FIRE ALARM/THERMAL DETECTOR FIRE ALARM/IONIZATION DETECTOR	
	FIRE ALARM HORN	ST MARK TH
I I I I I I I I I I I I I I I I I I I	SELF CONTAINED SWOKE DETECTOR Thermostat	TC TORK
۲	BLANKED OUTLET Electric Baseboard Heater	PC PM
۳ <u>۳</u>]۰۰		
D	ELECTRIC DUCT HEATER	
1 1		
0		ł
	POLE LIGHT MULTIPLE	i
	-	
1		
1		1

A FLUDRESCENT SUPE CELLING LITHONIA SC-240 SCA STD 2 F40/WW B SUPE CELLING LITHONIA SC-240 SCA STD 2 F40/WW C I IZ255 IZ F40/WW SCE SWREL STBE C I IZ255 IZ F40/WW SCE SWREL STBE C I IZ150 I IU1050 IX625 SWREL STBE C I SUPE CELING IITHONIA STAF 240-50 I IU1050 IX625 SWREL STBE E HI PESS 500 IITHONIA ISTAF 240-50 I IU170 IX625 SWREL STBE F SUPE CELING IITHONIA ISTAF 240-50 I IU170 IX625 SWREL STBE F SUPE CELING IITHONIA ISTAF 240-50 I IU170 IX625 SWREL STBE F SUPE CELING IITHONIA ISTAF 240-51 I IU170 IX74 E H MCAMABESEENT ECOSED WALL OLE TTSD6 I ES56 IX74 E H MUDASESENT ECOSED WALL ALCOD IZ25	EY	FIXTURE	TYPE	INSTALL	ATION	MANUFA	CTUNE	MINUFACTURE NO	FI	ersh	NO 1	TYPE	NOTES
B SURF. WALL ALKCD 1245 Z FAD/WW C Image: Surf CER.ING	Ā	FLUORE	SCENT	SURF	CELING	LITH	ONIA	SC-240 SCA					
C				SURF.	WALL	ALK	((0)	1245			2	F40/WW	
D SUPE CERLING LITHONIAL BTAF 240-52 4 F F40/WW DESC SWEET BY THE THAT E HIPESS SOD SURF WALL H362 55 120 I LUI 50 HAREST BY THE THAT G SURF WALL H362 55 120 I LUI 70 HAREST BY THE THAT G SURF CERLING J1944 20 I LUI 70 HAREST BY THE THAT H MICARRESCENT BECESSED CL6 HALD H442 I LUI 70 H MICARRESCENT BECESSED CL6 HALD H442 I LUI 70 H MICARRESCENT BECESSED CL6 HALD H442 I LUI 70 H PECSS 50D. BECESSED CL6 HALD H442 I LUI 70 M HA ALL CO 1223 JOD Z F20 100 N H ALCO 1223 JOD Z F20 100 N H ALCO 1223 JOD Z F20 100 S SURF WALL	3		`		1	· · · · ·		1235		-	2	F30/WW	
E HI PRESS SOB HOLDPHAME 1964 55 120 1 LU 150 MS. SWRES TO TAP. F SURF WALL 1962 55 120 1 LU 150 WALLSTER TO TAP. G SURF CELLING 1944 F20 1 LU 150 WALLSTER TO TAP. H MCANESCENT ELICSSED MALL 1962 55 120 1 LU 150 WALLSTER TO TAP. H MCANESCENT ELICSSED MALL 1962 55 120 1 LU 70 MS. SWRELSTER TAP. H MCANESCENT ELICSSED MALL ALLCO 17273 TO 2 F20/MBL L FLUDESCENT SIDE UNLL ALLCO 17273 TO 2 F20/MBL SEE.AZCH 122NL N<				SURF (CEILING	LITH	IONIA	BTAF 240-50	 		4	F40/WW	
F SURF WALL 1862 55 120 1 LU 150 UKE #0502 55 120 G SURF CELWE J944 200 1 LU 70 UKE #0502 55 H MCAMESSENT ESESSED WALL COLE TISOG 1 656 H MCAMESSENT ESESSED WALL COLE TISOG 1 656 H MCAMESSENT ESESSED WALL ALL MCAMESSENT ESESSED WALL MCAMESSENT ESESSED WALL <td< td=""><td></td><td>LI DOFS</td><td>is son</td><td></td><td>1</td><td></td><td></td><td>1964 55 120</td><td></td><td></td><td>i</td><td>LU 150</td><td>USE SWIVEL STEM</td></td<>		LI DOFS	is son		1			1964 55 120			i	LU 150	USE SWIVEL STEM
P Dimension Dimens	a.,			SIDE	WALL							LU 150	USE # 05007
DE DE<						anti-attini-i-							USE SWIVEL STEM
IT IT <td< td=""><td></td><td>1</td><td>CCRAIT</td><td></td><td>****</td><td></td><td></td><td></td><td></td><td></td><td></td><td></td><td>HANGERS 12 OTAFF</td></td<>		1	CCRAIT		****								HANGERS 12 OTAFF
K 4 4 M-1440 1 LU70 L FUD0252EAT SDEF MERL ALCO 1225 370 2 F20/180 SEE AECA TEDRIL M N 1 ALCO 1225 370 2 F20/180 SEE AECA TEDRIL M N 1 ALCO 1225 370 2 F20/180 SEE AECA TEDRIL N N 1 1 1 1 1 1 1 P 1 1 1 1 1 1 1 1 R 1 1 1 1 1 1 1 1 XAE SUEF CELTING SUFE LITES 4CH 2 STD - W/UNIT XC 1 1 1 10 1 - W/UNIT XC 1 1 0 1 - W/UNIT - XC 1 1 1 0 1 - W/UNIT XC 1 1 1 0 1 - W/UNIT XC 1 1 1 0 1 - W/UNIT S 5314 4823 4824													
DEVICE 8 EQUIP SCHEDULE N	-	HI PRES	5 50 D.	RECESS	ED CLG.	HA	\LO t						
DE VICE B D D N N N N N N P N N N N N N R S N N N N N N S S N N N N N N XA EMERCY LIGHT SURF CERTING SURF VAL XR-7 - W/UNIT XC I D D T - W/UNIT XC I I D D T - W/UNIT XC I I NOTES I - W/UNIT NOTES \$ LEVTON SSI2 ZI EVITON 08051 I I NMET NMET Image: SSI2 ZI EVITON 2504 I LEVITON 08051 I I NMET Image: SSI4 4025 Image: SSI2 Image: SSI2 Image: SSI2 Image: SSI2 Image: SSI2 Image: SSI2 Image	<u>K</u>				<u> </u>		ł			ł		and a state of the second s	
N	L	PLUGES	THE	SURF	WALL	ALK	<u>ده</u>	1225	7	D	2	F20/000	SEE ARCH DETAIL
P	M					L	موا در اور اور اور اور اور اور اور اور اور او		L		1	ومرادعه مراجع مرجعه والمحمد والمحمد والمحمو	
R	N						<u></u>			Et. et. et.			r
S	Ρ												
XA EMERCY UGAT SUBF SUBF <td>R</td> <td></td> <td>Joint Second</td> <td>1</td>	R											Joint Second	1
XB SURF WALL XR-7 - W/UNIT XC .	S				and the second second					مورشتا وروا			
XB SURF WALL XR-7 WUNIT XC .			-		2			47					
DEVICE 8. EQUIP SCHEDULE REV MORE PLATE NOTES REVIOU 5521 21 ENTON 80501 1 NOTES NOTES NOTES SIGN STRICT J J OF J W/UNIT VELIDE NOTES NOTES NOTES NOTES NOTES NOTES SIGN STRICT J J NOTES NOTES NOTES NOTES NOTES MET MORESCOLE CONFESSOR NOTES	XA	EMERCY	LIGHT	SURF	CEILING	SURE	UTES	4CH 2	S	۲Ð]	-		
DEVICE 8: EQUIP SCHEDULE REY HIPE 8: MARMER PLATE # EVITON 5521-21 # Solid # 4826 # EVITON 278 LEVITON 278 EVENTON 278 EVENTON 278 EVENTON 2780 EVENTON 2700 EVENTON 2700	XB		,	SURF	WALL		•	XR-7				and the second se	
DEVICE 8. EQUIP SCHEDULE REY MYG 8. MAMBER PLATE NOTES # LEVITON SS21.21 LEVITON BOSOS-1 Q SOIA 4 AR COMPRESSOR @	XC				+			D6 T		ł		W/UNIT	
NEY MFG & HUAMBER PLATE NOTES \$ LEVITON 5521 21 LEVITON 80501 I UTIL \$ J 5014 I LEVITON 80503-1 UTIL \$ J 5014 I LEVITON 80503-1 UTIL \$ J 5014 I LEVITON 80503-1 UTIL \$ J 5014 I 4926 Image: Sole Image: Sole \$ UEVITON 279 LEVITON 4944 RANGE \$ BY MECH EVAP COOLER CMB3 \$ BA.D CLASS 2510 POLE CM13 \$ SAD-AHIS													
\$ LEVITON S521 21 LEVITON 80501 I \$ J S523-21 J J IIII MET \$ S014 I LEVITON 80503-1 MET MET \$ S014 I 4926 MET MET \$ 0 WELLER WITH OWNER MET \$ 0 WELLER VERIFY WITH OWNER IIIIIIIIIIIIIIIIIIIIIIIIIIIIIIIIIIII													
\$3 5523-21 Image: Signal and Signal an	0	DEVIC	E 8	EQU	ÎP S	CHEI	DULE						
\$ 3523-21 J C S014 I LEVITON 80505-1 C S014 4826 Image: Solid				- T		EHEI							
C S014 I LEVITON 80503-I MET C S014 4826 MET O	KE Y	MFG &	NUMBER		PLATE								
Image: State of the state	KE Y	MFG &	NUMBER 5521 2	I LEVIT	PLATE								
Image: Strain	ке ү \$ \$ ₅	MFG &	NUMBER 5521 2 5523-2		PLATE	II							
IEVITON 279 LEVITON 4944 EANGE \$ EV MECH EVAP COOLER CMS3 \$ SAL B CLASS 2510 FOLE VIT11 ON CMP3 \$ SAL B CLASS 2510 FOLE VIT11 ON CMP3 \$ SAL B CLASS 2510 FOLE VIT11 ON CMP3 \$ SINGLE POLE CM3 CM3 CM3 CMP3 \$ SINGLE SINGLE POLE CM3 CM3 CM3 \$ SINGLE POLE CM3 CM3 CM3 CM3 \$ SINGLE POLE CM3 CM3 CM3 CM3 \$ SINGLE POLE CM3 CM3<	A 94 4	MFG &	NUMBER 5521 2 5523-2 5014 1		PLATE DN 8050	t I)3-1 26	NOTE	s					
BY MECH EVAP COOLER CMB3 \$ BY MECH EVAP COOLER CMB3 \$ SA. B CLASS 2510 \$ FOLE WITH ON CMP3 \$ SA. B CLASS 2510 \$ FOLE WITH ON CMP3 \$ SA. B CLASS 2510 \$ FOLE WITH ON CMP3 \$ SA. B CLASS 2510 \$ FOLE WITH ON CMP3 \$ SA. B CLASS 2510 \$ FOLE WITH ON CMP3 \$ SA. B CLASS 2510 \$ FOLE WITH ON CMP3 \$ SA. B CLASS 2510 \$ FOLE WITH ON CMP3 \$ SA. B CLASS 2510 \$ FOLE WITH ON CM93 \$ SA. B CLASS 2510 \$ FOLE WITH ON CM93 \$ SA. B CLASS 2510 \$ FOLE WITH ON CM93 \$ SA. B CLASS 2510 \$ FOLE CM3 \$ MARK TIME 30004 \$ FOLE CM3 \$ TORK 7200 \$ FOLE CM3	E + + 0 0 0	MFG &	NUMBER 5521 2 5523-2 5014 1		PLATE DN 8050	t I)3-1 26	NOTE:	ESSOR	YW	fTH (8	
\$ SA. D CLASS 2510 2 #OLE WITH ON CMP3 \$ SINGLE POLE CM3 \$ SINGLE POLE CM3 [C] EDWARDS C II2		MFG &	NUMBER 5521 2 5523-2 5014 1 5014		PLATE DN 8050 1 DN 8050 492	t I 93-1 26 Ai	NOTE: R COMPEI WELDER	ESSOR	Y W	RTH 1	OWNE	Ł	
Image: Bill of the single pole Image: Bill of the single pole Image: Bill of the single pole Image: Bill of the single pole Image: Bill of the single pole Image: Bill of the single pole Image: Bill of the single pole Image: Bill of the single pole Image: Bill of the single pole Image: Bill of the single pole Image: Bill of the single pole Image: Bill of the single pole Image: Bill of the single pole Image: Bill of the single pole Image: Bill of the single pole Image: Bill of the single pole Image: Bill of the single pole Image: Bill of the single pole Image: Bill of the single pole Image: Bill of the single pole Image: Bill of the single pole Image: Bill of the single pole Image: Bill of the single pole Image: Bill of the single pole Image: Bill of the single pole Image: Bill of the single pole Image: Bill of the single pole Image: Bill of the single pole Image: Bill of the single pole Image: Bill of the single pole Image: Bill of the single pole Image: Bill of the single pole Image: Bill of the single pole Image: Bill of the single pole Image: Bill of the single pole Image: Bill of the single pole Image: Bill of the single pole Image: Bill of the single pole Image: Bill of the single pole Image: Bill of the single po		TEALLON	NUMBER 5521 2 5523-2 5014 1 5014 		PLATE DN 8050 0N 8050 492 	t I	NOTE: R COMPRI WELDER RANGE	ESSOR	YW	PTH (OWNE	Ł	MET
Image: Constraint of the second of the se	* • • • • • • • • •	MFG &	NUMBER 5521 2 5523-2 5014 1 5014 		PLATE DN 8050 0N 8050 492 	t I 03-1 26 Ai 944 ER	NOTE: R COMPRI WELDER RANGE (MB)	ESSOR	ΥW	fTH 1	OW NE	Ł	MET
Image: Second state Image: Second st	4 4 6 6 6 0 0 4 4 4	MFG &	NUMBER 5521 2 5523-2 5014 1 5014 		PLATE DN 8050 0N 8050 492 	t I 93-1 26 Al 944 ER ON ¹	NOTE: R COMPRI WELDER RANGE (MB) (MP)	ESSOR	YW	FTH I	OWNE	Ł	MET
Image: Second state Image: Second st	4 4 6 6 0 0 4 4 4	MFG &	NUMBER 5521 2 5523-2 5014 1 5014 		PLATE DN 8050 0N 8050 492 	t I 93-1 26 Al 944 ER ON ¹	NOTE: R COMPRI WELDER RANGE (MB) (MP)	ESSOR	ΥW	fTH (OWNE	t	MET
340-4N5		MFG &	NUMBER 5521 2 5523-2 5014 1 5014 		PLATE DN 8050 0N 8050 492 	t I 93-1 26 Al 944 ER ON '	NOTE: R COMPRI WELDER RANGE (MB) (MD)		¥ W	F7H (OM NE	R	MET
\$ MARK TIME 90004 POWER		MFG &	NUMBER 5521 2 5523-2 5014 1 5014 		PLATE DN 8050 0N 8050 492 	t I 93-1 26 Al 944 ER ON '	NOTE: R COMPRI WELDER RANGE (MB) (MD)		YW	FTH 1	OWNE	L	мет
TC TORK 7200		MFG &	NUMBER 5521 2 5523-2 5014 1 5014 279 CH LASS 251 C H2	I LEVITI LEVITI LEVITI LEVITI EVI EVI SII	PLATE DN 8050 0N 8050 492 	t I 93-1 26 Al 944 ER ON '	R COMPRI WELDER RANGE (MB) (MD) (M)		Y W	FTH (OWNE	ł	MET
TC TORK 7200		MFG &	NUMBER 5521 2 5523-2 5014 1 5014 5014 279 CH LASS 251 CH LASS 251 CH LASS 251 340-4N 340 64	I LEVITI LEVITI LEVITI EVIT EVIT EVIT EVIT SII SII SII SII	PLATE DN 8050 0N 8050 492 	t I 93-1 26 Al 944 ER ON '	R COMPRI WELDER RANGE (MB) (MD) (M)		YW	FTH I	OW NE	R	MET
		MFG &	NUMBER 5521 2 5523-2 5014 1 5014 5014 279 CH LASS 251 CH LASS 251 CH LASS 251 340-4N 340 64	I LEVITI LEVITI LEVITI EVIT EVIT EVIT EVIT SII SII SII SII	PLATE DN 8050 0N 8050 492 	t I 93-1 26 Al 944 ER ON '	R COMPRI WELDER RANGE (MB) (MD) (M)		Y W	fTH :	OWNE	2	MET
		MFG & LEVITON LEVITON BY MEC SQ. D CI SQ. D CI BY MEC SQ. TII	NUMBER 5521 2 5523-2 5014 1 5014 279 CH LASS 251 CH LASS 251 CH LASS 251 340-4N 340 6A ME 900	I LEVITI LEVITI LEVITI EVI EVI EVI SII SII SII	PLATE DN 8050 0N 8050 492 	t I 93-1 26 Al 944 ER ON '	R COMPRI WELDER RANGE (MB) (MD) (M)		YW	FTH (OWNE	2	MET
		MFG & LEVITON LEVITON BY MEC 50. D CI 50. D CI 50. D CI 9 EDWARDS	NUMBER 5521 2 5523-2 5014 1 5014 279 CH LASS 251 CH LASS 251 CH LASS 251 340-4N 340 6A ME 9000	I LEVITI LEVITI LEVITI LEVITI EVIT EVIT EVIT SII SII SII	PLATE DN 8050 0N 8050 492 	t I 93-1 26 Al 944 ER ON '	R COMPRI WELDER RANGE (MB) (MD) (M)		YW	FTH 1	OWNE		MET
		MFG & LEVITON LEVITON BY MEC 50. D CI 50. D CI 50. D CI 9 EDWARDS	NUMBER 5521 2 5523-2 5014 1 5014 279 CH LASS 251 CH LASS 251 CH LASS 251 340-4N 340 6A ME 9000	I LEVITI LEVITI LEVITI LEVITI EVIT EVIT EVIT SII SII SII	PLATE DN 8050 0N 8050 492 	t I 93-1 26 Al 944 ER ON '	R COMPRI WELDER RANGE (MB) (MD) (M)		Y W	fTH (OWNE	2	MET

240V 10 3W MP BY UTILITY



KEA1210M2

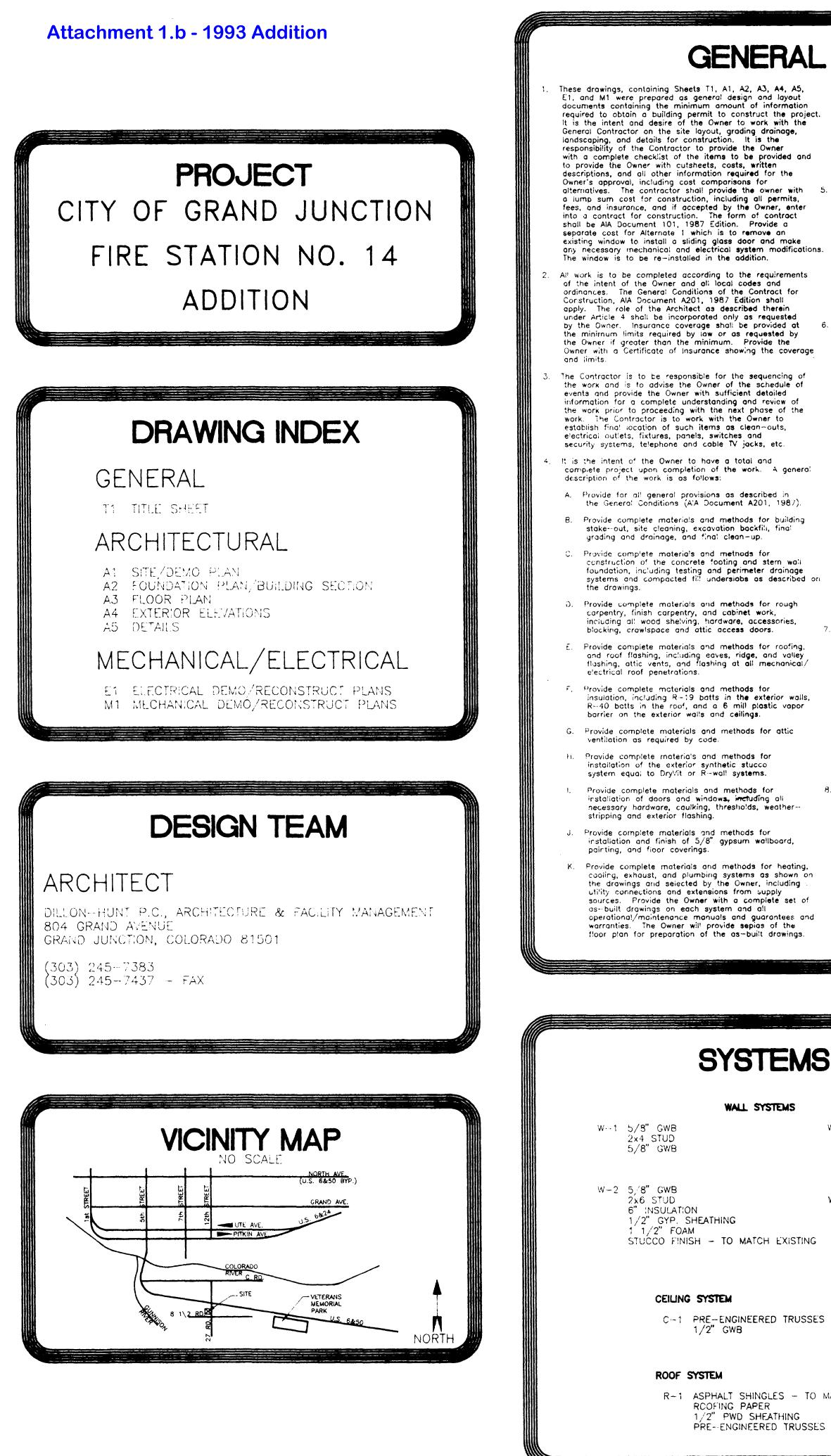
BT

MATERIAL AND SYMBOL LEGENDS

SYMBOL	DESCRIPTION	ABBREVIATION
	BRICK	BRK.
	CONCRETE BLOCK	CONC. BLK.
4 4 4	CONCRETE	CONC.
	RIGID INSULATION	RIGID INSUL.
HI HI H	PLYWOOD	PLY.
	GYPSUM BOARD	GYP. BRD.
	BATT INSULATION	BATT INSUL.
	FINISH LUMBER	FIN. LMBR.
	GLASS	GL.
	WOOD BLOCKING	BLKG.
	STEEL	ST

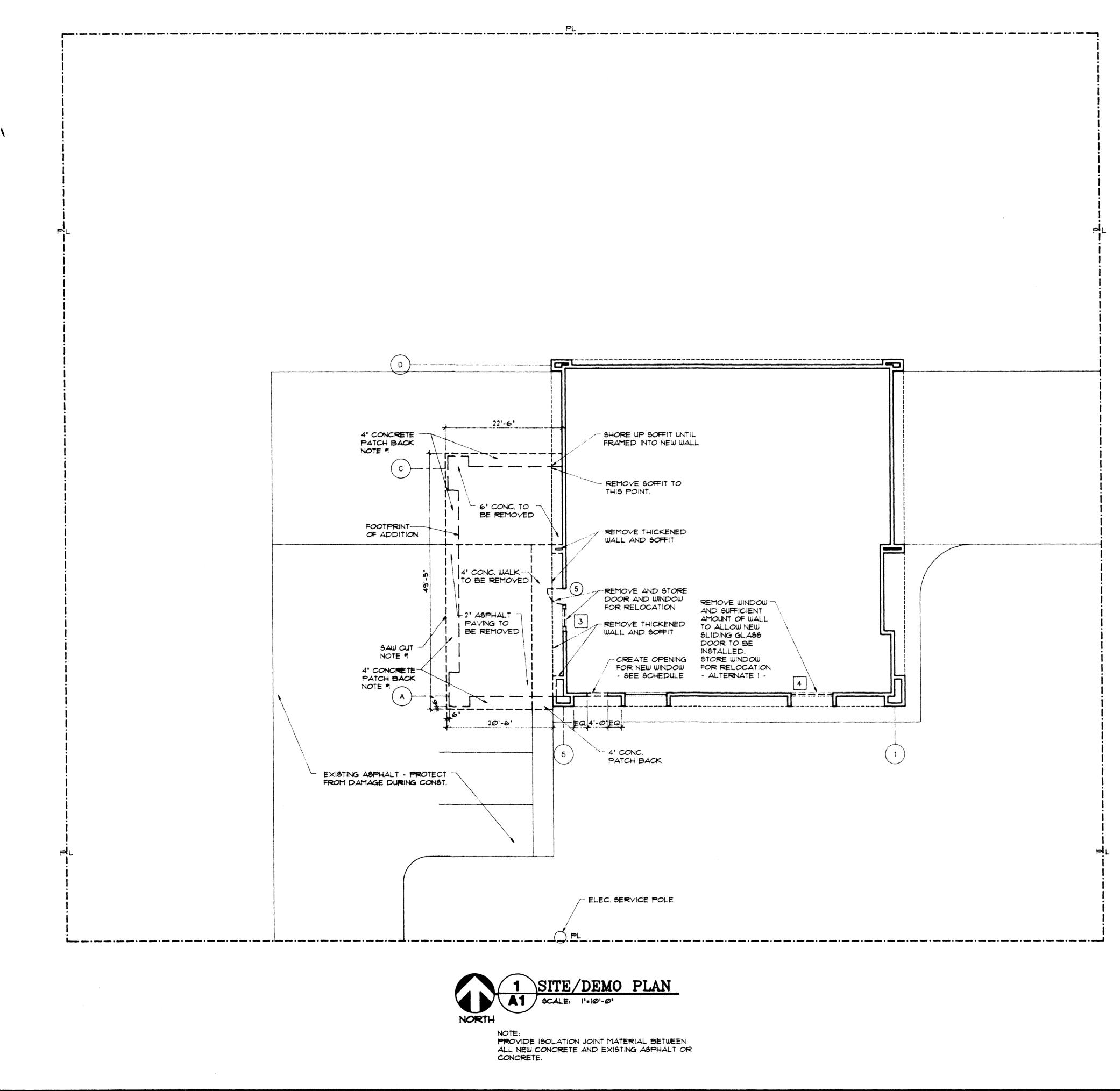
2 WINDOW NUMBER $\langle 6 \rangle$ GENERAL NOTE EW 6 (2)SYSTEMS NOTE DOOR NUMBER \sim ---- ELEV. NUMBER - SHEET NUMBER -- SECTION NUMBER DETAIL NUMBER BUILDING SECTION DETAIL AI ----- SHEET NUMBER

PL	PROPERTY LINE
MO	MASONRY OPENING
RO	ROUGH OPENING
AFF	ABOVE FINISHED FLOOR
TOS	TOP OF STEEL
TOC	TOP OF CONCRETE
TOB	TOP OF BEARING
ТОР	TOP OF PARAPET
TOW	TOP OF WALL
ТОМ	TOP OF MASONRY

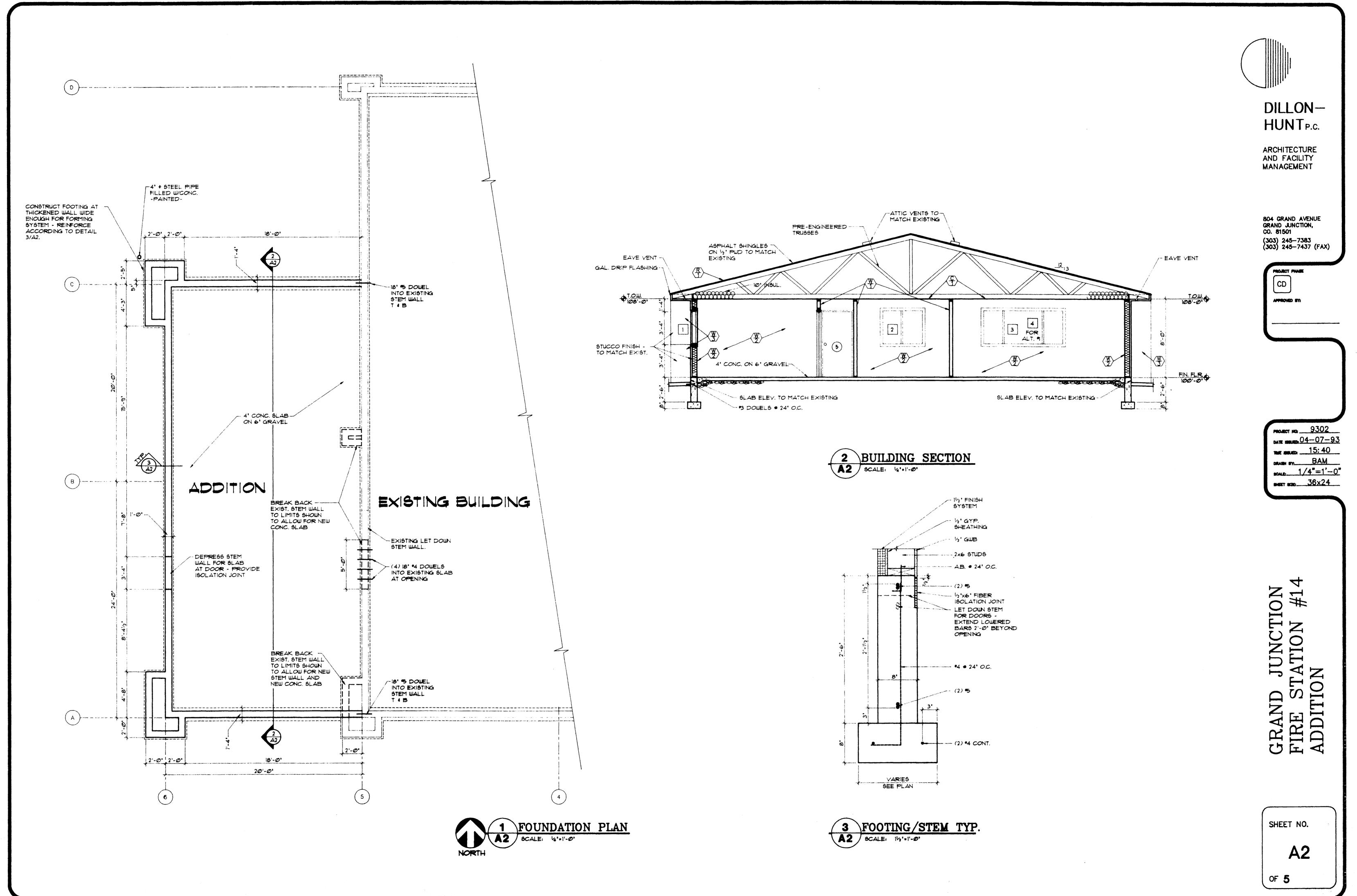


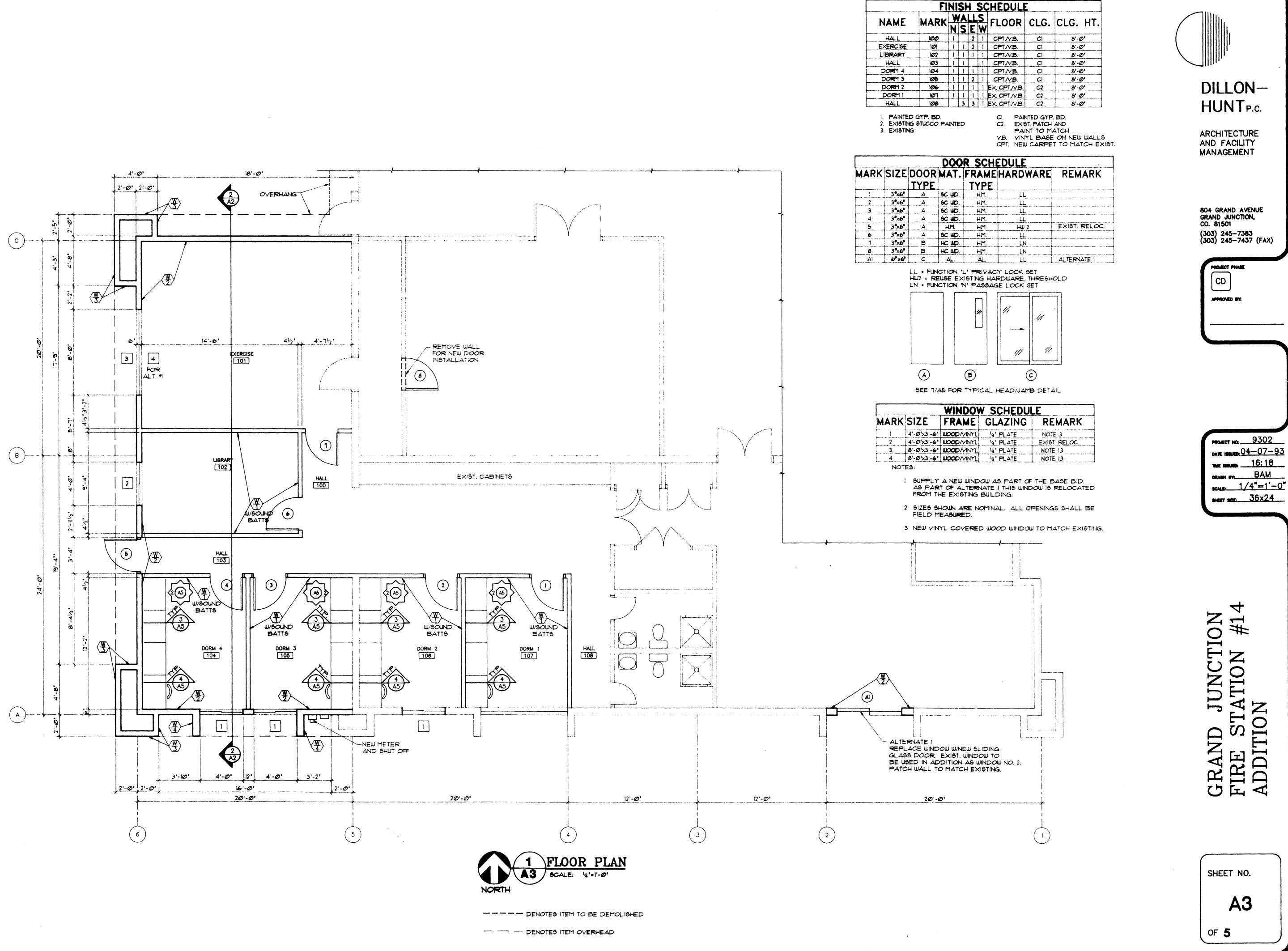
091	065	501	.tif
-----	-----	------------	------

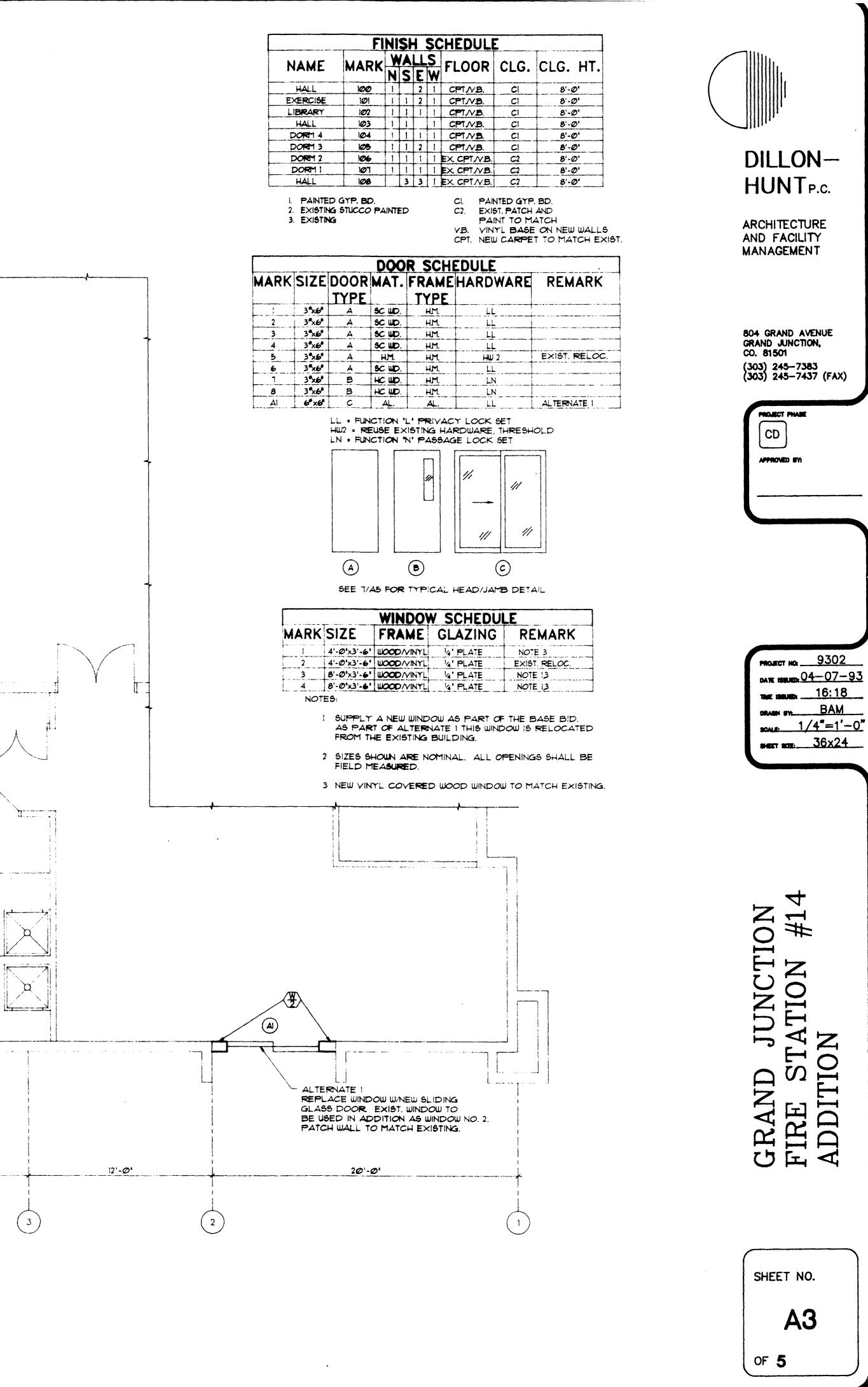
	N
NOTES	
 L. Provide complete materials and methods for the electrical service and distribution system as shown on the drawings and selected by the Owner, including outlets, switches, lights, security system, telephone and cable TV jacks. All items and locations are to be as selected by the Owner. Coordinate all electrical service and wiring requirements with Mechanical Contractor. Provide a complete set of as-built drawings for the entire system. The Owner will provide a sepia for preparation of the as-built drawings. Live Loads Used In Design: 	DILLON- HUNTp.c.
Live Loads Used In Design: A. Roof	ARCHITECTURE AND FACILITY MANAGEMENT
capacity prior to any construction.	
 A. All concrete shall develop 3000 PSI compressive strength in 28 days. B. All reinforcing shall conform to ASTM A615, Grade 60, except dowels to slabs on grade may be Grade 40. C. No splices of reinforcement shall be made, except as detailed or authorized by the Structural Engineer. Lap splices, where permitted, shall be a minimum of a structural continuum of the structural continuum of the	804 GRAND AVENUE GRAND JUNCTION, CO. 81501 (303) 245-7383 (303) 245-7437 (FAX)
Lap splices, where permitted, shall be a minimum of 36 bar diameters. Make all bars continuous around corners. D. Stagger splices a minimum of 4'-0" for top and bottom continuous bars in foundations, unless	PROJECT PHASE
bottom continuous bars in foundations, unless otherwise shown or noted. E. Detail bars in accordance with ACi Detailing Manual and ACI Building Code Requirements for	CD
Reinforced Concrete, latest editions. F. Provide all accessories necessary to support reinforcing at positions shown on the drawings. G. Place 2-#5 (one each face) with 2'-0" projection around all openings in concrete, unless otherwise	
around all openings in concrete, unless otherwise shown or noted. H. All construction joints shall be as detailed or as approved. I. Wire fabric reinforcement must 'ap one full mesh +2" at side and end laps and shall be tied together	
+2" at side and end laps and shall be tied together and all fabric is to be supported on chairs. ". Steel: A. All structural steel shall conform to ASTM A36,	
except pipe columns which shall conform to ASTM A53 (Grade B) or A501, latest editions. B. Structural steel shall be detailed and fabricated in accordance with latest provisions of the AISC	
	PROJECT NO. <u>9302</u> DATE HELIED 04-08-93
 D. Use 3/4" diameter bolts (A307 or welded equivalent) for all connections, unless otherwise shown or noted. E. See drawings for nailer holes or other holes required 	THE ISSUED: 08:48
in steel members. 3. Wood: A. All joists, rafters, b eams , and headers 2 to 4	SOME FULL
inches thick shall be Douglas Fir∼Larch No. 2 and better with Fb ≈ 1,250 PSi and E ≈ 1,700,000 PSI.	
grade with Fb = 800 PSI and E = 1,500,000 PSI. C. All trusses are to be pre→engineered by the supplier. Provide shop drawings for approval prior to ordering.	
	10N #14
NOTES	INCT
W3 2x6 STUD 1/2" GYP. SHEATHING 1 1/2" FOAM STUCCO FINISH - TO MATCH EXISTING	D JU STAJ NON
W-4 STUCCO FINISH - TO MATCH EXISTING 1 1/2" FOAM 1/2" GYP SHEATHING	SE SANI
1/2" GYP. SHEATHING 2x6 STUD 1/2" GYP. SHEATHING 1 1/2" FOAM STUCCO FINISH - TO MATCH EXISTING	ADI ADI ADI
SET NO.	SHEET NO. T1
	OF 1

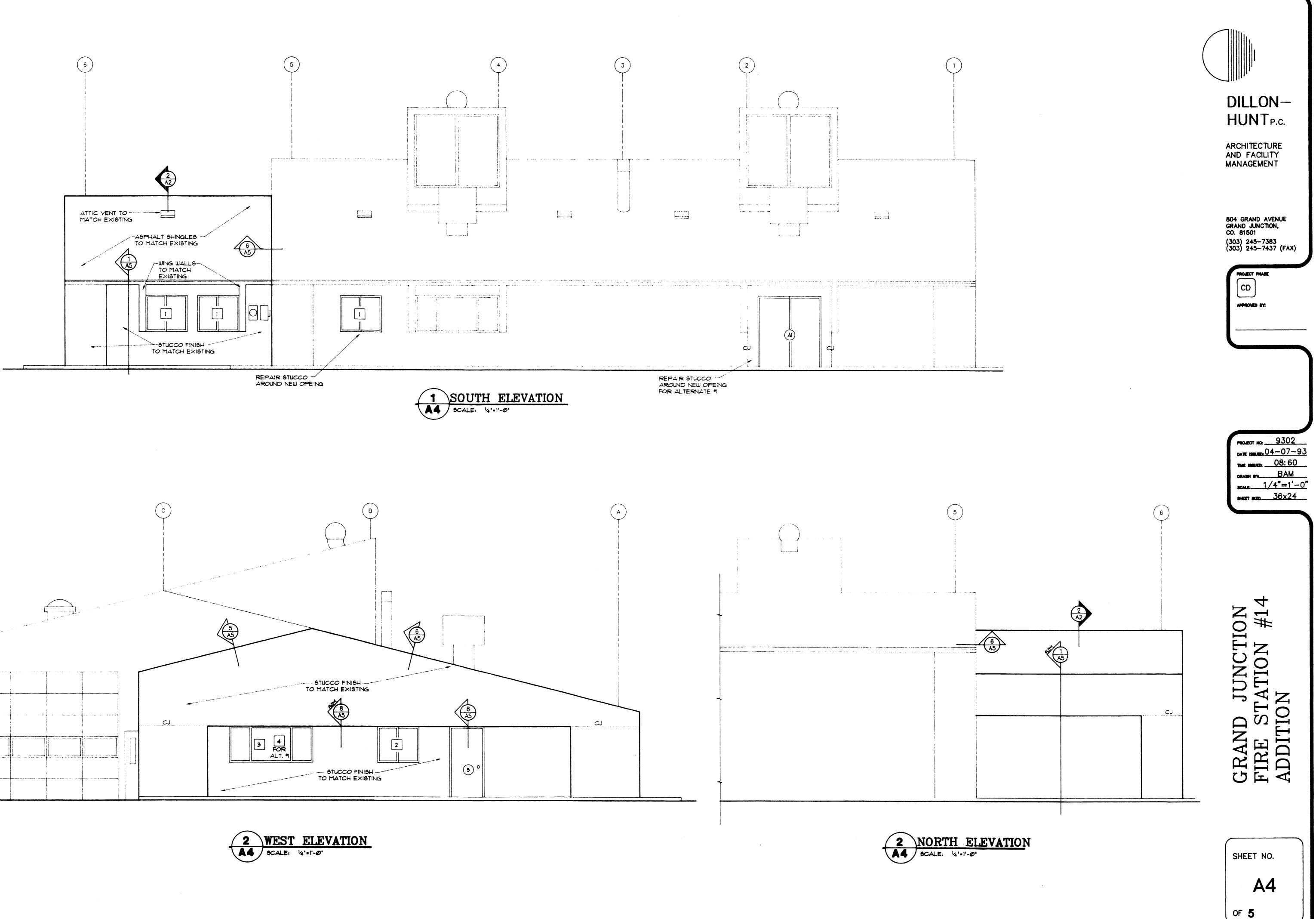


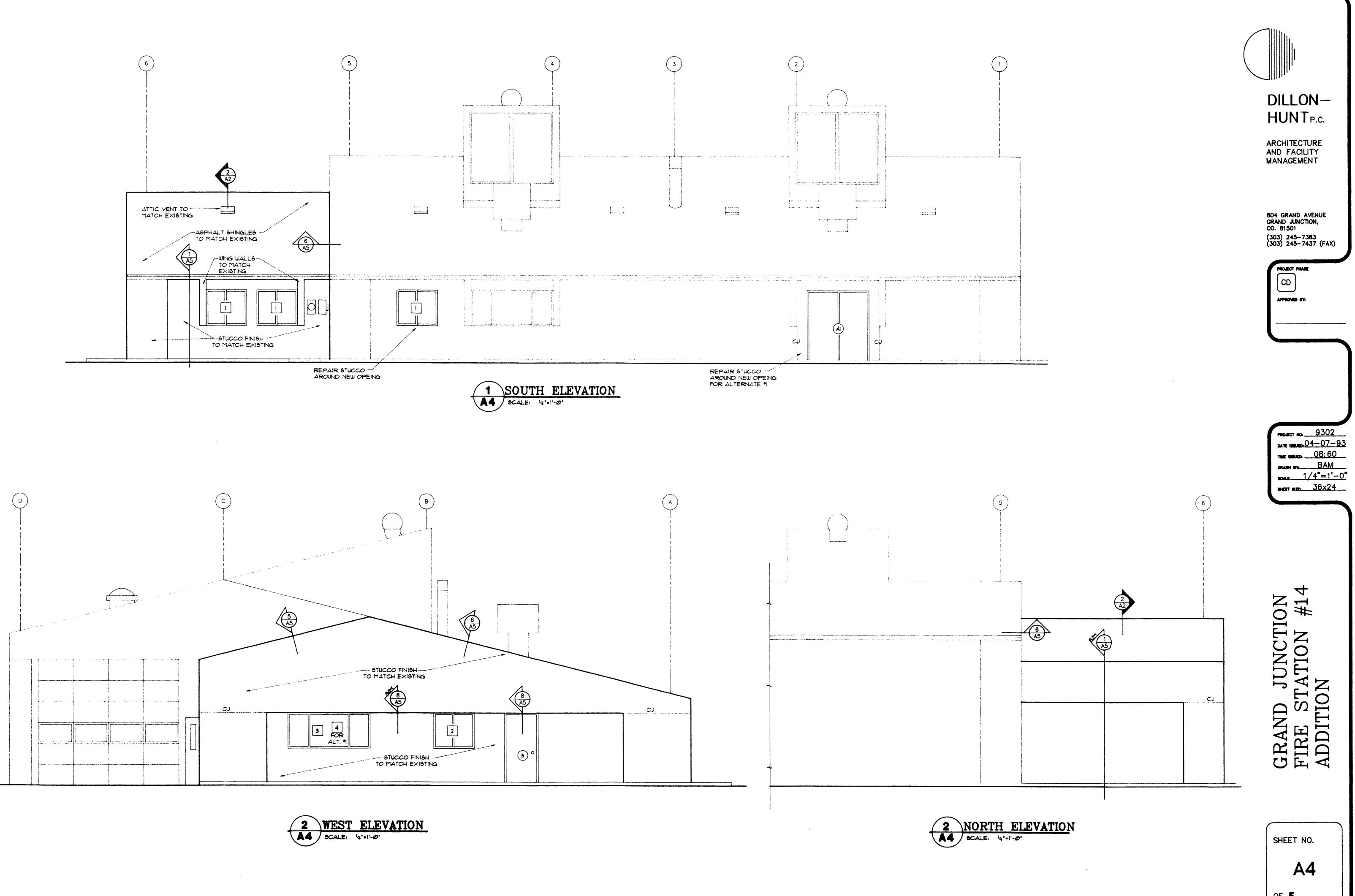
DILLON-HUNT P.C. ARCHITECTURE AND FACILITY MANAGEMENT 804 GRAND AVENUE GRAND JUNCTION, CO. 81501 (303) 245-7383 (303) 245-7437 (FAX) PROJECT PHASE CD APPROVED I PROJECT NO: <u>9302</u> DATE INSUED: <u>04-07-93</u> THE INSUED: <u>15:13</u> BANK SY. BAM 36x24 GRAND JUNCTION FIRE STATION #14 ADDITION 4 SHEET NO. **A1** OF 5



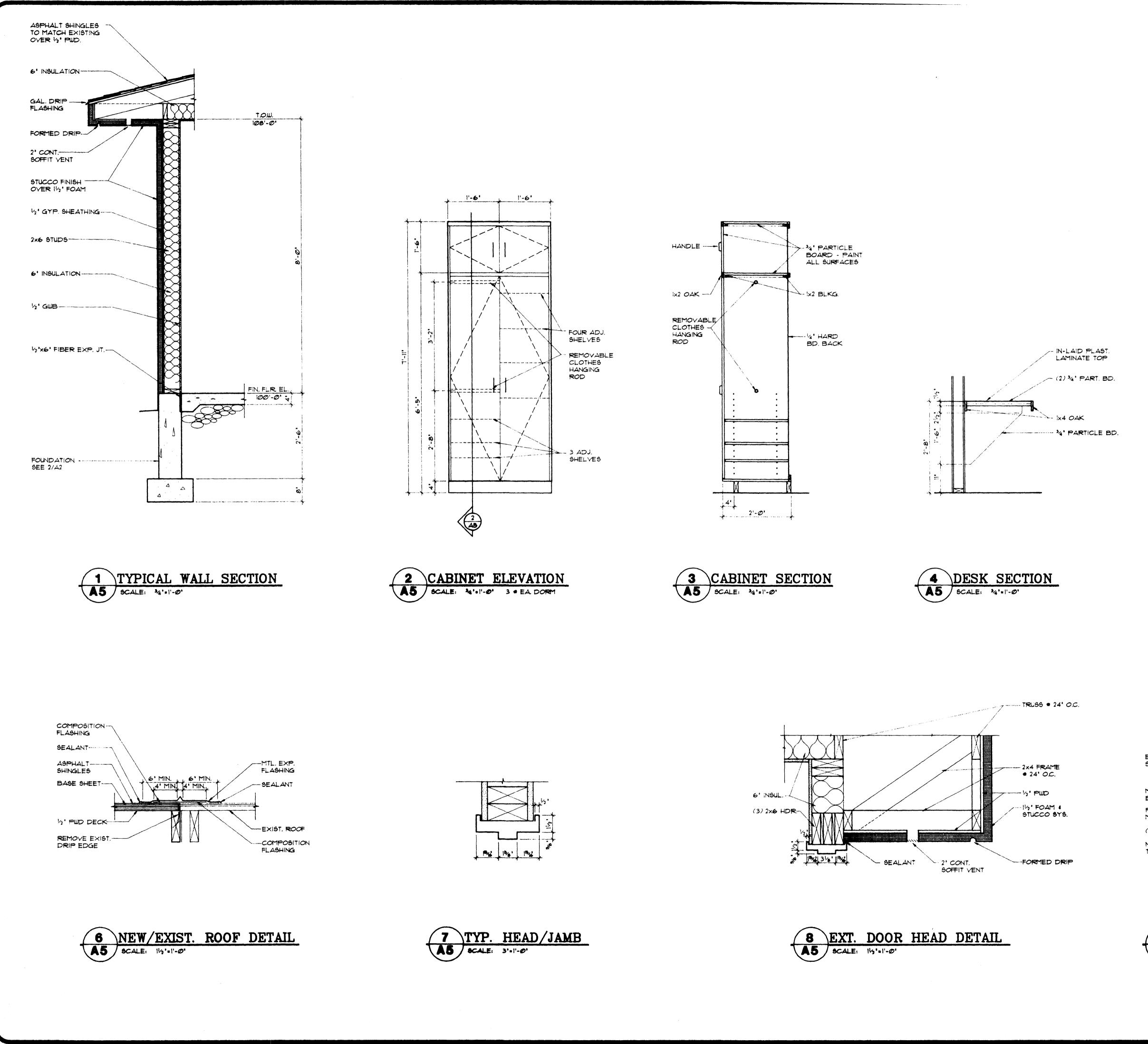


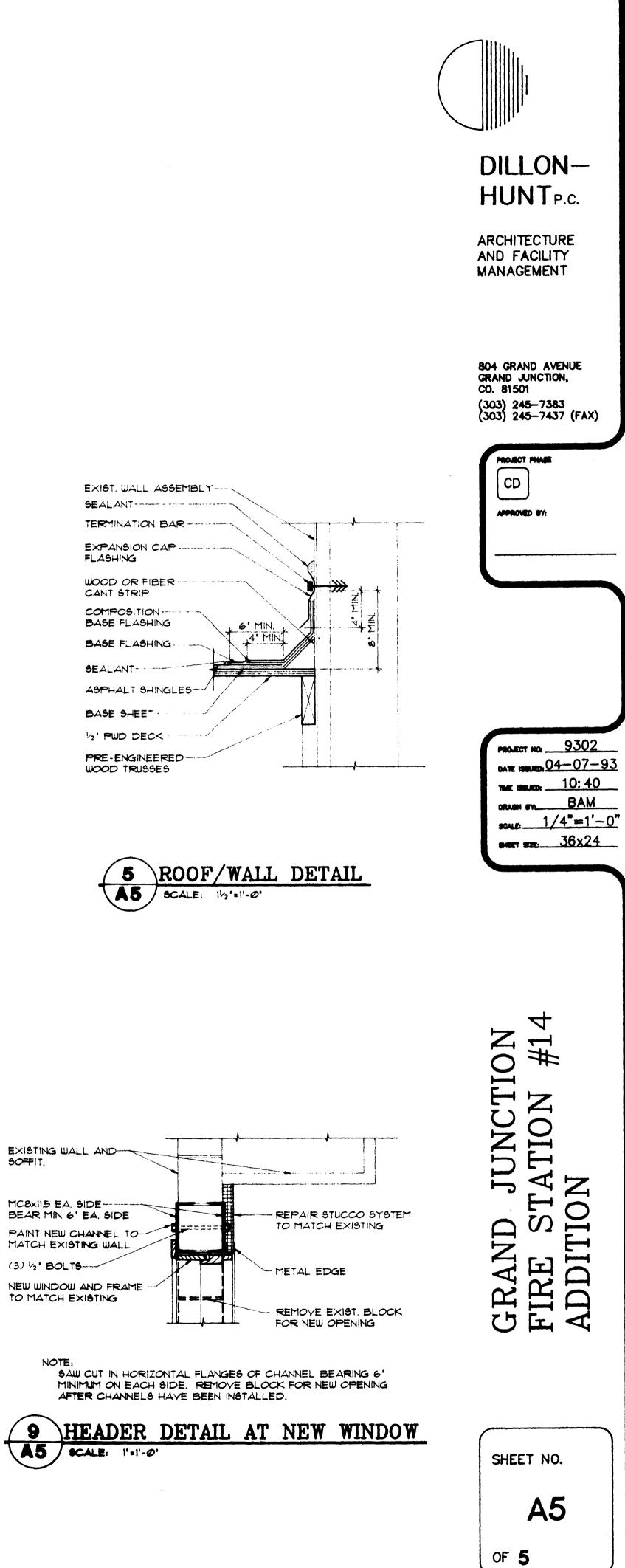


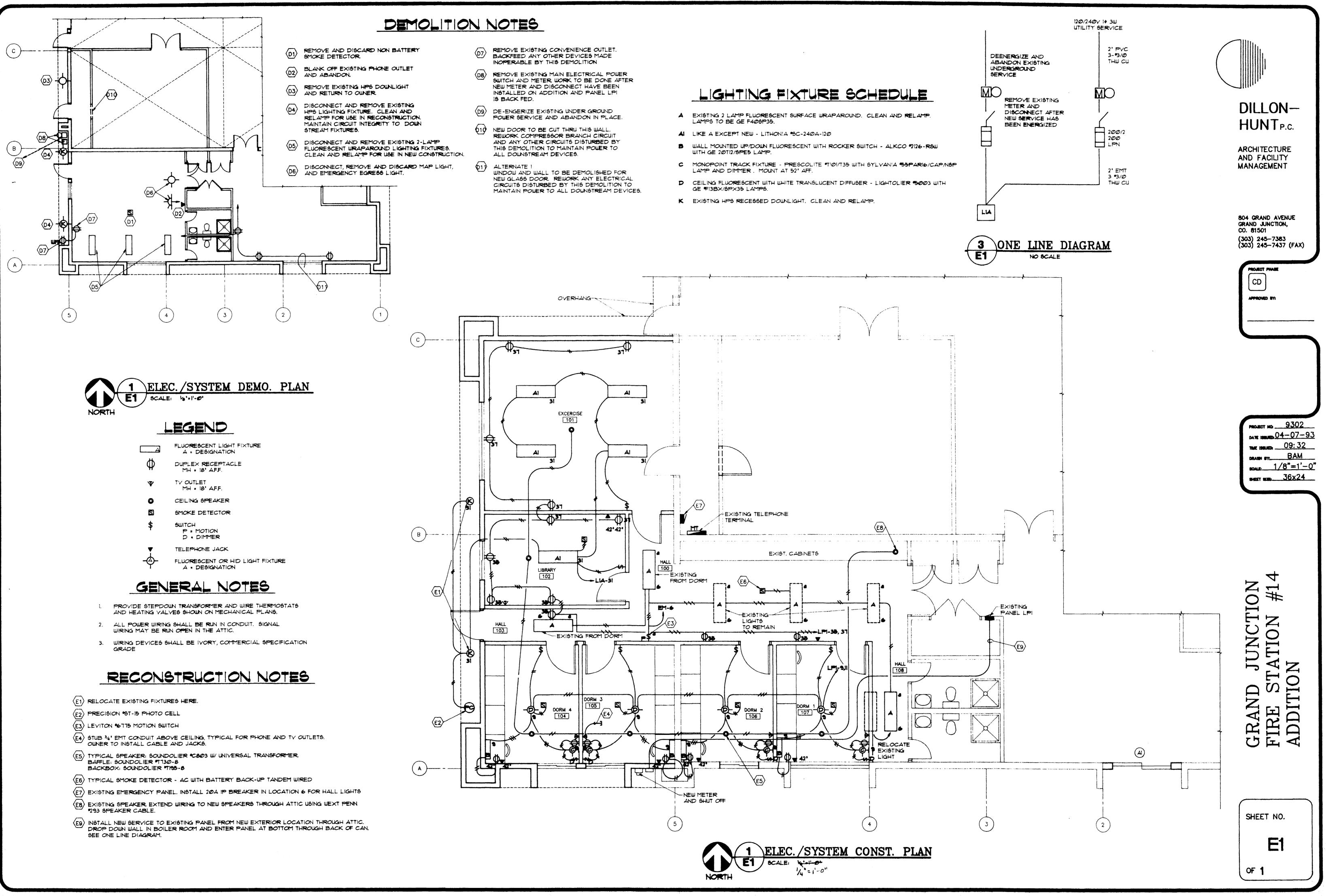


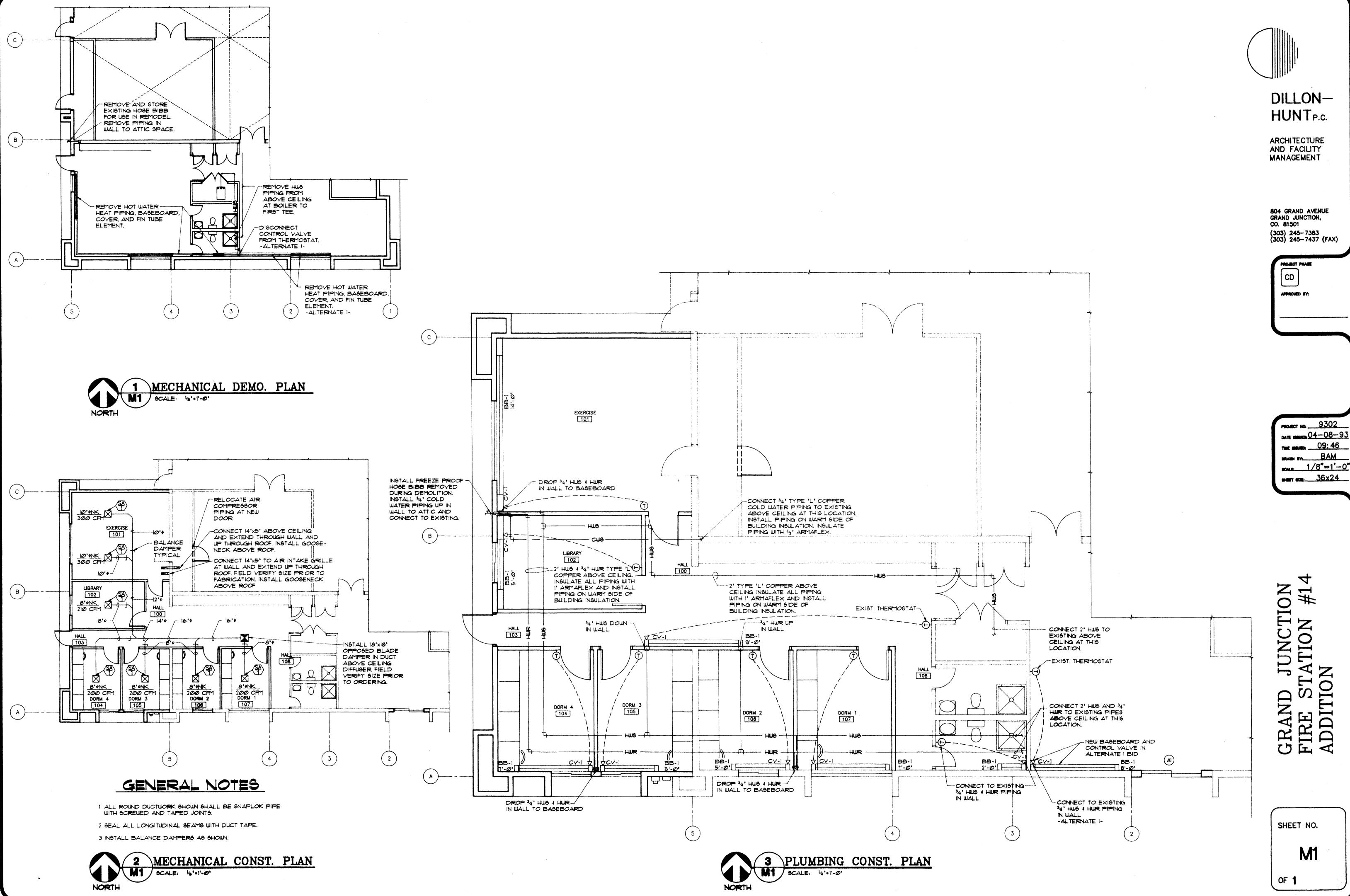














Attachment 2

Northwest Bay Door

Outside view



Inside view




Attachment 3

Southwest Bay Door

Outside view



Inside view



Attachment 4

Trucks stored in the bay

