

NOTICE TO PROCEED

Date: September 25, 2020

Contractor: M.A. Concrete Construction, Inc.

Project: 2020 Sewer Line Replacement Project IFB-4821-20-DH

In accordance with the contract dated <u>September 17, 2020</u> the Contractor is hereby notified to begin work on the Project on or before <u>October 12, 2020</u>.

The date of final completion as determined is <u>80 Calendar Days from the start date of</u> this Notice to Proceed.

CITY OF GRAND JUNCTION, COLORADO

Duane Hoff Jr., Senior Buyer - City of Grand Junction Duane Hoff Jr., Senior Buyer

Receipt of this Notice to Proceed is hereby acknowledged:

Contractor: M.A. Concrete Construction, Inc.

____DocuSigned by:

By: lndy lzearraga - M.l. Concrete Construction, Inc.

Print Name: Andy Azcarraga - M.A. Concrete Construction, Inc.

Title: Project Manager

Date: 9/30/2020 | 07:32 MDT



NOTICE OF AWARD

Date:

September 17, 2020

Company:

M.A. Concrete Construction, Inc.

Project:

2020 Sewer Line Replacement Project IFB-4821-20-DH

You have been awarded the City of Grand Junction 2020 Sewer Line Replacement Project IFB-4821-20-DH for a total price of \$718,447.20.

Please notify Lee Cooper, City of Grand Junction Project Engineer 970-256-4155 for project scheduling, and return to the City Purchasing Division an acknowledged copy of this Notice of Award, signed Contract, Payment & Performance Bonds, and Insurance Certificate, as per the contract documents...

CITY OF GRAND JUNCTION, COLORADO

Duane Hoff Ir., Senior Buyer - City of Grand Junction

Duane Hoff Jr., Senior Buyer

SUPPLIER ACKNOWLEDGEMENT

Receipt of this Notice to Award is hereby acknowledged:

M.A. Concrete Construction, Inc. Company:

Andy Azearraga - M.A. Concrete Construction, Inc. By:

Project Manager Title:

9/17/2020 | 10:00 MDT Date:



CITY OF GRAND JUNCTION, COLORADO

CONTRACT

This CONTRACT made and entered into this <u>17th</u> day of <u>September, 2020</u> by and between the <u>City of Grand Junction</u>, Colorado, a government entity in the County of Mesa, State of Colorado, hereinafter in the Contract Documents referred to as the "Owner" and <u>M.A. Concrete Construction</u>, <u>Inc.</u> hereinafter in the Contract Documents referred to as the "Contractor."

WITNESSETH:

WHEREAS, the Owner advertised that sealed Bids would be received for furnishing all labor, tools, supplies, equipment, materials, and everything necessary and required for the Project described by the Contract Documents and known as **2020 Sewer Line Replacement Project IFB-4821-20-DH**.

WHEREAS, the Contract has been awarded to the above named Contractor by the Owner, and said Contractor is now ready, willing and able to perform the Work specified in the Notice of Award, in accordance with the Contract Documents;

NOW, THEREFORE, in consideration of the compensation to be paid the Contractor, the mutual covenants hereinafter set forth and subject to the terms hereinafter stated, it is mutually covenanted and agreed as follows:

ARTICLE 1

<u>Contract Documents</u>: It is agreed by the parties hereto that the following list of instruments, drawings, and documents which are attached hereto, bound herewith, or incorporated herein by reference constitute and shall be referred to either as the "Contract Documents" or the "Contract", and all of said instruments, drawings, and documents taken together as a whole constitute the Contract between the parties hereto, and they are fully a part of this agreement as if they were set out verbatim and in full herein:

The order of contract document governance shall be as follows:

- a. The body of this contract agreement
- b. Solicitation Documents for the Project; 2020 Sewer Line Replacement Project;
- c. Notice of Award
- d. Contractors Response to the Solicitation
- e. Work Change Requests (directing that changed work be performed);
- f. Field Orders
- g. Change Orders.

ARTICLE 2

<u>Definitions:</u> The clauses provided in the Solicitation apply to the terms used in the Contract and all the Contract Documents.

ARTICLE 3

<u>Contract Work:</u> The Contractor agrees to furnish all labor, tools, supplies, equipment, materials, and all that is necessary and required to complete the tasks associated with the Work described, set forth, shown, and included in the Contract Documents as indicated in the Solicitation Document.

ARTICLE 4

Contract Time and Liquidated Damages: Time is of the essence with respect to this Contract. The Contractor hereby agrees to commence Work under the Contract on or before the date specified in the Solicitation from the Owner, and to achieve Substantial Completion and Final Completion of the Work within the time or times specified in the Solicitation. In the event the Work is not completed in the times set forth and as agreed upon, the Contractor further agrees to pay Liquidated Damages to the Owner as set forth in the Solicitation. The Contractor acknowledges and recognizes the delays, expenses and difficulties involved in proving in a legal proceeding the actual losses suffered by the Owner if the work is not completed on time. Accordingly, instead of requiring any such proof, the Owner and the Contractor agree that as Liquidated Damages for delay, but not as a penalty, the Contractor shall pay to the Owner the amounts specified in the Solicitation.

ARTICLE 5

Contract Price and Payment Procedures: The Contractor shall accept as full and complete compensation for the performance and completion of all of the Work specified in the Contract Documents, the sum of Seven Hundred Eighteen Thousand Four Hundred Forty Seven and 20/100 Dollars (\$718,447.20). If this Contract contains unit price pay items, the Contract Price shall be adjusted in accordance with the actual quantities of items completed and accepted by the Owner at the unit prices quoted in the Solicitation Response. The amount of the Contract Price is and has heretofore been appropriated by the Grand Junction City Council for the use and benefit of this Project. The Contract Price shall not be modified except by Change Order or other written directive of the Owner. The Owner shall not issue a Change Order or other written directive which requires additional work to be performed, which work causes the aggregate amount payable under this Contract to exceed the amount appropriated for this Project, unless and until the Owner provides Contractor written assurance that lawful appropriations to cover the costs of the additional work have been made.

Unless otherwise provided in the Solicitation, monthly partial payments shall be made as the Work progresses. Applications for partial and Final Payment shall be prepared by the Contractor and approved by the Owner in accordance with the Solicitation.

Upon Final Completion of the Work under the Contract and before the Contractor shall receive final payment, the Owner shall publish at least twice in a newspaper of general circulation published in the County a notice that: 1. the Owner has accepted such Work as completed according to the Contract Documents; 2. the Contractor is entitled to final payment therefore; 3. thirty days after the first publication, specifying the exact date, the

Owner shall pay the full balance due under the Contract; and 4. persons having claims for labor, materials, team hire, sustenance, provisions, provender, or other supplies used or consumed by the Contractor or a subcontractor shall file a verified statement of the amount due and unpaid on account of such claim prior to the date specified for such payment. Nothing herein shall be construed as relieving the Contractor and the Sureties on the Contractor's Bonds from any claim or claims for work or labor done or materials or supplies furnished in the execution of the Contract.

ARTICLE 6

<u>Bonds:</u> The Contractor shall furnish currently herewith the Bonds required by the Contract Documents, such Bonds being attached hereto. The Performance Bond shall be in an amount not less than one hundred percent (100%) of the Contract Price set forth in Article 5. The Payment Bond shall be in an amount not less than one hundred (100%) of the Contract Price set forth in Article 5.

ARTICLE 7

Contract Binding: The Owner and the Contractor each binds itself, its partners, successors, assigns and legal representatives to the other party hereto in respect to all covenants, agreements and obligations contained in the Contract Documents. The Contract Documents constitute the entire agreement between the Owner and Contractor and may only be altered, amended or repealed by a duly executed written instrument. Neither the Owner nor the Contractor shall, without the prior written consent of the other, assign or sublet in whole or in part its interest under any of the Contract Documents and specifically, the Contractor shall not assign any moneys due or to become due without the prior written consent of the Owner.

ARTICLE 8

<u>Severability:</u> If any part, portion or provision of the Contract shall be found or declared null, void or unenforceable for any reason whatsoever by any court of competent jurisdiction or any governmental agency having the authority thereover, only such part, portion or provision shall be effected thereby and all other parts, portions and provisions of the Contract shall remain in full force and effect.

IN WITNESS WHEREOF, City of Grand Junction, Colorado, has caused this Contract to be subscribed and sealed and attested in its behalf; and the Contractor has signed this Contract the day and the year first mentioned herein.

The Contract is executed in two counterparts.

CITY OF GRAND JUNCTION, COLORADO

By: Duane Hoff Jr., Senior Buyer - City of Grand S Duane Hoff Jr., Senior Buyer	Durction 9/17/2020 10:21 MDT
Duane Hoff Jr., Senior Buyer	Date

M.A. Concrete Construction, Inc.





Purchasing Division

Invitation for Bid

IFB-4821-20-DH

2020 Sewer Line Replacement Project

Responses Due:

September 1, 2020 prior to 3:00 pm

Accepting Electronic Responses Only Responses Only Submitted Through the Rocky Mountain E-Purchasing System (RMEPS)

https://www.rockymountainbidsystem.com/default.asp

(Purchasing Representative does not have access or control of the vendor side of RMEPS. If website or other problems arise during response submission, vendor <u>MUST</u> contact RMEPS to resolve issue prior to the response deadline. 800-835-4603)

Purchasing Representative:

Duane Hoff, Senior Buyer duaneh@gjcity.org 970-244-1545

This document has been developed specifically to solicit competitive responses for this solicitation, and may not be the same as previous City of Grand Junction solicitations. All vendors are urged to thoroughly review this solicitation prior to responding. Submittal by FAX, EMAIL or HARD COPY IS NOT ACCEPTABLE for this solicitation.

Invitation for Bids

Table of Contents

Section 1 Instruction to Bidders

Section 2 General Contract Conditions

Section 3 Statement of Work

Section 4 Contractor's Bid Form

Price Proposal/Bid Schedule Form

Appendix A Project Submittal Form

Appendix B Project Special Provisions

Appendix C Castagra Ecodur 201 Protective Coating Specification

Appendix D Geotechnical Soils Report

Construction Drawings Attached

1. Instructions to Bidders

1.1. Purpose: The City of Grand Junction is soliciting competitive bids from qualified and interested companies for all labor, equipment, and materials required for the 2020 Sewer Line Replacement Project. All dimensions and scope of work should be verified by Contractors prior to submission of bids.

IFB Questions:

Duane Hoff, Senior Buyer duaneh@gicity.org 970-244-1545

The City would like to remind all Contractors, Sub-Contractors, Vendors, Suppliers, Manufacturers, Service Providers, etc. that (with the exception of Pre-Bid or Site Visit Meetings) all questions, inquiries, comments, or communication pertaining to any formal solicitation (whether process, specifications, scope, etc.) must be directed (in writing) to the Purchasing Agent assigned to the project, or Purchasing Division. Direct communication with the City assigned Project Managers/Engineers is not appropriate for public procurement, and may result in disqualification.

- 1.2. <u>Mandatory Pre-Bid Meeting: Prospective bidders are required to attend a pre-bid meeting on August 19, 2020 at 12:00 pm</u>. <u>Meeting location will in the City Hall Auditorium, located at 250 N. 5th Street, Grand Junction, CO.</u> The purpose of this visit will be to inspect and to clarify the contents of this Invitation for Bids (IFB).
- **1.3. The Owner:** The Owner is the City of Grand Junction, Colorado and is referred to throughout this Solicitation. The term Owner means the Owner or his authorized representative.
- **1.4. Procurement Process:** Procurement processes shall be governed by the most current version of the City of Grand Junction <u>Purchasing Policy and Procedure Manual</u>.
- 1.5. Submission: Each bid shall be submitted in electronic format only, and only through the Rocky Mountain E-Purchasing website (https://www.rockymountainbidsystem.com/default.asp). This site offers both "free" and "paying" registration options that allow for full access of the Owner's documents and for electronic submission of proposals. (Note: "free" registration may take up to 24 hours to process. Please Plan accordingly.) Please view our "Electronic Vendor Registration Guide" at http://www.gjcity.org/business-and-economic-development/bids/ for details. (Purchasing Representative does not have access or control of the vendor side of RMEPS. If website or other problems arise during response submission, vendor MUST contact RMEPS to resolve issue prior to the response deadline. 800-835-4603)
- **1.6.** Modification and Withdrawal of Bids Before Opening. Bids may be modified or withdrawn by an appropriate document stating such, duly executed and submitted to the place where Bids are to be submitted at any time prior to Bid Opening.

1.7. Printed Form for Price Bid: All Price Bids must be made upon the Price Bid Schedule attached, and should give the amounts both in words and in figures, and must be signed and acknowledged by the bidder.

The Offeror shall specify a unit price in figures for each pay item for which a quantity is given and shall provide the products (in numbers) of the respective unit prices and quantities in the Extended Amount column. The total Bid price shall be equal to the sum of all extended amount prices. When an item in the Price Bid Schedule provides a choice to be made by the Offeror, Offeror's choice shall be indicated in accordance with the specifications for that particular item and thereafter no further choice shall be permitted.

Where the unit of a pay item is lump sum, the lump sum amount shall be shown in the "extended amount" column and included in the summation of the total Bid.

All blank spaces in the Price Bid Schedule must be properly filled out.

Bids by corporations must be executed in the corporate name by the president or vice president or other corporate office accompanied by evidence of authority to sign. The corporate address and state of incorporation shall be shown below the signature.

Bids by partnerships must be executed in the partnership name and signed by a partner whose title must appear under the signature and the official address of the partnership must be shown below the signature.

All names must be typed or printed below the signature.

The Offeror's Bid shall contain an acknowledgement of receipt of all Addenda, the numbers of which shall be filled in on the Contractor's Bid Form.

The contact information to which communications regarding the Bid are to be directed must be shown.

- 1.8. Exclusions: No oral, telephonic, emailed, or facsimile bid will be considered
- **1.9. Contract Documents:** The complete IFB and bidder's response compose the Contract Documents. Copies of bid documents can be obtained from the City Purchasing website, http://www.gicity.org/business-and-economic-development/bids/.
- 1.10. Additional Documents: The July 2010 edition of the "City Standard Contract Documents for Capital Improvements Construction", Plans, Specifications and other Bid Documents are available for review or download on the Public Works & Planning/Engineering page at www.gjcity.org. Electronic copies may be obtained on a CD format at the Department of Public Works and Planning at City Hall.
- **1.11. Definitions and Terms:** See Article I, Section 3 of the General Contract Conditions in the *Standard Contract Documents for Capital Improvements Construction*.
- **1.12. Examination of Specifications:** Bidders shall thoroughly examine and be familiar with the project Statement of Work. The failure or omission of any Offeror to receive or

examine any form, addendum, or other document shall in no way relieve any Offeror from any obligation with respect to his bid. The submission of a bid shall be taken as evidence of compliance with this section. Prior to submitting a bid, each Offeror shall, at a minimum:

- a. Examine the Contract Documents thoroughly;
- b. Visit the site to familiarize themselves with local conditions that may in any manner affect cost, progress, or performance of the Work;
- Become familiar with federal, state, and local laws, ordinances, rules, and regulations that may in any manner affect cost, progress or performance of the Work;
- d. Study and carefully correlate Bidder's observations with the *Contract Documents*, and;
- e. Notify the Purchasing Agent of all conflicts, errors, ambiguities or discrepancies in or among the *Contract Documents* within the designated inquiry period.

On request, the Owner will provide each Offeror access to the site to conduct such investigations and tests as each Bidder deems necessary for submission of a Bid. It shall be the Offeror's responsibility to make or obtain any additional examinations, investigations, explorations, tests and studies and obtain any additional information and data which pertain to the physical conditions (including without limitation, surface, subsurface and underground utilities) at or contiguous to the site or otherwise which may affect cost, progress or performance of the work and which the Offeror deems necessary to determine its Bid for performing the work in accordance with the time, price and other terms and conditions of the Contract Documents. Location of any excavation or boring made by Offeror shall be subject to prior approval of Owner and applicable agencies. Offeror shall fill all holes, restore all pavements to match the existing structural section and shall clean up and restore the site to its former condition upon completion of such exploration. The Owner reserves the right to require the Offeror to execute an access agreement with the Owner prior to accessing the site.

The lands upon which the Work is to be performed, rights of way, and access thereto, and other lands designated for use by Contractor in performing the Work, are identified on the Drawings.

Information and data reflected in the *Contract Documents* with respect to underground utilities at or contiguous to the site are based upon information and data furnished to the Owner and the Engineer by the owners of such underground utilities or others, and the Owner does not assume responsibility for the accuracy or completeness thereof, unless it is expressly provided otherwise in the *Contract Documents*.

By submission of a Bid, the Offeror shall be conclusively presumed to represent that the Offeror has complied with every requirement of these Instructions to Bidders, that the *Contract Documents* are not ambiguous and are sufficient in scope and detail to indicate and convey understanding of all terms and conditions for performance of the Work.

- **1.13.** Questions Regarding Statement of Work: Any information relative to interpretation of Scope of Work or specifications shall be requested of the Purchasing Representative, in writing, in ample time, prior to the inquiry deadline.
- 1.14. Addenda & Interpretations: If it becomes necessary to revise any part of this solicitation, a written addendum will be posted electronically on the City's website at http://www.gicity.org/business-and-economic-development/bids/. The Owner is not bound by any oral representations, clarifications, or changes made in the written specifications by Owner, unless such clarification or change is provided in written addendum form from the City Purchasing Representative.
- **1.15. Taxes:** The Owner is exempt from State retail and Federal tax. The bid price must be net, exclusive of taxes.
- 1.16. Sales and Use Taxes: The Contractor and all Subcontractors are required to obtain exemption certificates from the Colorado Department of Revenue for sales and use taxes in accordance with the provisions of the General Contract Conditions. Bids shall reflect this method of accounting for sales and use taxes on materials, fixtures and equipment.
- **1.17. Offers Binding 60 Days:** Unless additional time is required by the Owner, or otherwise specified, all formal offers submitted shall be binding for sixty (60) calendar days following opening date, unless the Bidder, upon request of the Purchasing Representative, agrees to an extension.
- 1.18. Exceptions and Substitutions: Bidders taking exception to the specifications and/or scope of work shall do so at their own risk. The Owner reserves the right to accept or reject any or all substitutions or alternatives. When offering substitutions and/or alternatives, Bidder must state these exceptions in the section pertaining to that area. Exception/substitution, if accepted, must meet or exceed the stated intent and/or specifications and/or scope of work. The absence of such a list shall indicate that the Bidder has not taken exceptions, and if awarded a contract, shall hold the Bidder responsible to perform in strict accordance with the specifications and/or scope of work contained herein.
- 1.19. Collusion Clause: Each bidder by submitting a bid certifies that it is not party to any collusive action or any action that may be in violation of the Sherman Antitrust Act. Any and all bids shall be rejected if there is evidence or reason for believing that collusion exists among bidders. The Owner may, or may not, accept future bids for the same services or commodities from participants in such collusion.
- **1.20. Disqualification of Bidders:** A Bid will not be accepted from, nor shall a Contract be awarded to, any person, firm, or corporation that is in arrears to the Owner, upon debt or contract, or that has defaulted, as surety or otherwise, upon any obligation to the Owner, or that is deemed irresponsible or unreliable.

Bidders may be required to submit satisfactory evidence that they are responsible, have a practical knowledge of the project bid upon and that they have the necessary financial and other resources to complete the proposed Work.

Either of the following reasons, without limitation, shall be considered sufficient to disqualify a Bidder and Bid:

- a. More than one Bid is submitted for the same Work from an individual, firm, or corporation under the same or different name; and
- b. Evidence of collusion among Bidders. Any participant in such collusion shall not receive recognition as a Bidder for any future work of the Owner until such participant has been reinstated as a qualified bidder.
- 1.21. Public Disclosure Record: If the bidder has knowledge of their employee(s) or sub-contractors having an immediate family relationship with a City employee or elected official, the bidder must provide the Purchasing Representative with the name(s) of these individuals. These individuals are required to file an acceptable "Public Disclosure Record", a statement of financial interest, before conducting business with the City.

2. General Contract Conditions for Construction Projects

- 2.1. The Contract: This Invitation for Bid, submitted documents, and any negotiations, when properly accepted by the City, shall constitute a contract equally binding between the City and Contractor. The contract represents the entire and integrated agreement between the parties hereto and supersedes all prior negotiations, representations, or agreements, either written or oral. The contract may be amended or modified with Change Orders, Field Orders, or Addendums.
- **2.2. The Work**: The term Work includes all labor necessary to produce the construction required by the Contract Documents, and all materials and equipment incorporated or to be incorporated in such construction.
- 2.3. Execution, Correlation, Intent, and Interpretations: The Contract Documents shall be signed by the Owner (City) and Contractor. City will provide the contract. By executing the contract, the Contractor represents that he/she has visited the site, familiarized himself with the local conditions under which the Work is to be performed, and correlated his observations with the requirements of the Contract Documents. The Contract Documents are complementary, and what is required by any one, shall be as binding as if required by all. The intention of the documents is to include all labor, materials, equipment and other items necessary for the proper execution and completion of the scope of work as defined in the technical specifications and drawings contained herein. All drawings, specifications and copies furnished by the City are, and shall remain, City property. They are not to be used on any other project, and with the exception of one contract set for each party to the contract, are to be returned to the owner on request at the completion of the work.

- 2.4. The Owner: The Owner is the City of Grand Junction, Colorado and is referred to throughout the Contract Documents. The term Owner means the Owner or his authorized representative. The Owner shall, at all times, have access to the work wherever it is in preparation and progress. The Contractor shall provide facilities for such access. The Owner will make periodic visits to the site to familiarize himself generally with the progress and quality of work and to determine, in general, if the work is proceeding in accordance with the contract documents. Based on such observations and the Contractor's Application for Payment, the Owner will determine the amounts owing to the Contractor and will issue Certificates for Payment in such amounts, as provided in the contract. The Owner will have authority to reject work which does not conform to the Contract documents. Whenever, in his reasonable opinion, he considers it necessary or advisable to insure the proper implementation of the intent of the Contract Documents, he will have authority to require the Contractor to stop the work or any portion, or to require special inspection or testing of the work, whether or not such work can be then be fabricated, installed, or completed. The Owner will not be responsible for the acts or omissions of the Contractor, and sub-Contractor, or any of their agents or employees, or any other persons performing any of the work.
- 2.5. Contractor: The Contractor is the person or organization identified as such in the Agreement and is referred to throughout the Contract Documents. The term Contractor means the Contractor or his authorized representative. The Contractor shall carefully study and compare the General Contract Conditions of the Contract, Specification and Drawings, Scope of Work, Addenda and Modifications and shall at once report to the Owner any error, inconsistency or omission he may discover. Contractor shall not be liable to the Owner for any damage resulting from such errors, inconsistencies or omissions. The Contractor shall not commence work without clarifying Drawings, Specifications, or Interpretations.
- **2.6. Sub-Contractors**: A sub-contractor is a person or organization who has a direct contract with the Contractor to perform any of the work at the site. The term sub-contractor is referred to throughout the contract documents and means a sub-contractor or his authorized representative.
- 2.7. Award of Sub-Contractors & Other Contracts for Portions of the Work: Contractor shall submit with their bid response to the Owner, in writing for acceptance, a list of the names of the sub-contractors or other persons or organizations proposed for such portions of the work as may be designated in the proposal requirements, or, if none is so designated, the names of the sub-contractors proposed for the principal portions of the work. Prior to the award of the contract, the Owner shall notify the successful Contractor in writing if, after due investigation, has reasonable objection to any person or organization on such list. If, prior to the award of the contract, the Owner has a reasonable and substantial objection to any person or organization on such list, and refuses in writing to accept such person or organization, the successful Contractor may, prior to the award, withdraw their proposal without forfeiture of proposal security. If the successful Contractor submits an acceptable substitute with an increase in the proposed price to cover the difference in cost occasioned by the substitution, the Owner may, at their discretion, accept the increased proposal or may disqualify the Contractor. If, after the award, the Owner refuses to accept any person or organization on such list, the Contractor shall submit an acceptable substitute and the contract sum shall be increased

or decreased by the difference in cost occasioned by such substitution and an appropriate Change Order shall be issued. However, no increase in the contract sum shall be allowed for any such substitution unless the Contractor has acted promptly and responsively in submitting a name with respect thereto prior to the award.

- 2.8. Quantities of Work and Unit Price: Materials or quantities stated as unit price items in the Bid are supplied only to give an indication of the general scope of the Work, and are as such, estimates only. The Owner does not expressly or by implication agree that the actual amount of Work or material will correspond therewith, and reserves the right after award to increase or decrease the quantity of any unit item of the Work without a change in the unit price except as set forth in Article VIII, Section 70 of the General Contract Conditions. The City also reserves the right to make changes in the Work (including the right to delete any bid item in its entirety or add additional bid items) as set forth in Article VIII, Sections 69 through 71 of the General Contract Conditions.
- 2.9. Substitutions: The materials, products and equipment described in the Solicitation Documents shall be regarded as establishing a standard of required performance. function, dimension, appearance, or quality to be met by any proposed substitution. No substitution will be considered prior to receipt of Bids unless the Offeror submits a written request for approval to the City Purchasing Division at least ten (10) days prior to the date for receipt of Bids. Such requests for approval shall include the name of the material or equipment for which substitution is sought and a complete description of the proposed substitution including drawings, performance and test data, and other information necessary for evaluation, including samples if requested. The Offeror shall set forth changes in other materials, equipment, or other portions of the Work including changes of the work of other contracts, which incorporation of the proposed substitution would require to be included. The Owner's decision of approval or disapproval of a proposed substitution shall be final. If the Owner approves a proposed substitution before receipt of Bids, such approval will be set forth in an Addendum. Offerors shall not rely upon approvals made in any other manner.
- **2.10.** Supervision and Construction Procedures: The Contractor shall supervise and direct the work, using his best skill and attention. He shall be solely responsible for all construction means, methods, techniques, sequences and procedures and for coordinating all portions of the work under the contract.
- 2.11. Warranty: The Contractor warrants to the Owner that all materials and equipment furnished under this contract will be new unless otherwise specified, and that all work will be of good quality, free from faults and defects and in conformance with the Contract Documents. All work not so conforming to these standards may be considered defective. If required by Owner, the Contractor shall furnish satisfactory evidence as to the kind and quality of materials and equipment. If within ten (10) days after written notice to the Contractor requesting such repairs or replacement, the Contractor should neglect to make or undertake with due diligence to the same, the City may make such repairs or replacements. All indirect and direct costs of such correction or removal or replacement shall be at the Contractor's expense. The Contractor will also bear the expenses of making good all work of others destroyed or damaged by the correction, removal or replacement of his defective work.

- 2.12. Permits, Fees, & Notices: The Contractor shall secure and pay for all permits, governmental fees and licenses necessary for the proper execution and completion of the work. The Contractor shall give all notices and comply with all laws, ordinances, rules, regulations and orders of any public authority bearing on the performance of the work. If the Contractor observes that any of the Contract Documents are at variance in any respect, he shall promptly notify the Owner in writing, and any necessary changes shall be adjusted by approximate modification. If the Contractor performs any work knowing it to be contrary to such laws, ordinances, rules and regulations, and without such notice to the Owner, he shall assume full responsibility and shall bear all costs attributable.
- 2.13. Responsibility for Those Performing the Work: The Contractor shall be responsible to the Owner for the acts and omissions of all his employees and all sub-contractors, their agents and employees, and all other persons performing any of the work under a contract with the Contractor.
- **2.14. Use of the Site:** The Contractor shall confine operations at the site to areas permitted by law, ordinances, permits and the Contract Documents, and shall not unreasonably encumber the site with any materials or equipment.
- **2.15. Cleanup**: The Contractor at all times shall keep the premises free from accumulation of waste materials or rubbish caused by his operations. At the completion of work he shall remove all his waste materials and rubbish from and about the project, as well as all his tools, construction equipment, machinery and surplus materials.
- **2.16. Insurance:** The Contractor shall secure and maintain such insurance policies as will provide the coverage and contain other provisions specified in the General Contract Conditions, or as modified in the Special Contract Conditions.
 - The Contractor shall file a copy of the policies or Certificates of Insurance acceptable to the City with the Engineer within ten (10) Calendar Days after issuance of the Notice of Award. These Certificates of Insurance shall contain a provision that coverage afforded under the policies shall not be canceled unless at least thirty (30) Calendar Days prior written notice has been given to the City.
- 2.17. Indemnification: The Contractor shall defend, indemnify and save harmless the Owner, and all its officers, employees, insurers, and self-insurance pool, from and against all liability, suits, actions, or other claims of any character, name and description brought for or on account of any injuries or damages received or sustained by any person, persons, or property on account of any negligent act or fault of the Contractor, or of any Contractor's agent, employee, sub-contractor or supplier in the execution of, or performance under, any contract which may result from proposal award. Contractor shall pay any judgment with cost which may be obtained against the Owner growing out of such injury or damages.
- 2.18. Miscellaneous Conditions: Material Availability: Contractors must accept responsibility for verification of material availability, production schedules, and other pertinent data prior to submission of bid. It is the responsibility of the bidder to notify the Owner immediately if materials specified are discontinued, replaced, or not available for

an extended period of time. **OSHA Standards:** All bidders agree and warrant that services performed in response to this invitation shall conform to the standards declared by the US Department of Labor under the Occupational Safety and Health Act of 1970 (OSHA). In the event the services do not conform to OSHA standards, the Owner may require the services to be redone at no additional expense to the Owner.

- 2.19. Time: Time is of the essence with respect to the time of completion of the Project and any other milestones or deadline which are part of the Contract. It will be necessary for each Bidder to satisfy the City of its ability to complete the Work within the Contract Time set forth in the Contract Documents. The Contract Time is the period of time allotted in the Contract Documents for completion of the work. The date of commencement of the work is the date established in a Notice to Proceed. If there is no Notice to Proceed, it shall be the date of the Contract or such other date as may be established therein, or as established as entered on the Bid Form. The Date of Final Completion of the work is the date certified by the Owner when all construction, and all other work associated to include, but not be limited to: testing, QA/QC, receipt of required reports and/or forms, grant requirements (if applicable), punch list items, clean-up, receipt of drawings and/or as-builts, etc., is fully complete, and in accordance with the Contract Documents.
- **2.20. Progress & Completion:** The Contractor shall begin work on the date of commencement as defined in the Contract and shall carry the work forward expeditiously with adequate forces and shall complete it within the contract time.
- 2.21. Payment & Completion: The Contract Sum is stated in the Contract and is the total amount payable by the Owner to the Contractor for the performance of the work under the Contract Documents. Upon receipt of written notice that the work is ready for final inspection and acceptance and upon receipt of application for payment, the Owner's Project Manager will promptly make such inspection and, when he finds the work acceptable under the Contract Documents and the Contract fully performed, the Owner shall make payment in the manner provided in the Contract Documents.
- 2.22. Bid Bond: Each Bid shall as a guaranty of good faith on the part of the Bidder be accompanied by a Bid Guaranty consisting of: a certified or cashier's check drawn on an approved national bank or trust company in the state of Colorado, and made payable without condition to the City; or a Bid Bond written by an approved corporate surety in favor of the City. The amount of the Bid Guaranty shall not be less than 5% of the total Bid amount. Once a Bid is accepted and a Contact is awarded, the apparent successful bidder has ten calendar days to enter into a contractor in the form prescribed and to furnish the bonds with a legally responsible and approved surety. Failure to do so will result I forfeiture of the Bid Guaranty to the City as Liquidated Damages.

Each bidder shall guaranty its total bid price for a period of sixty (60) Calendar Days from the date of the bid opening.

2.23. Performance & Payment Bonds: Contractor shall furnish a Performance and a Payment Bond, each in an amount at least equal to that specified for the contract amount as security for the faithful performance and payment of all Contractor's obligations under the Contract Documents. These bonds shall remain in effect for the duration of the Warranty Period (as specified in the Special Conditions). Contractor shall also furnish

other bonds that may be required by the Special Conditions. All bonds shall be in the forms prescribed by the Contract Documents and be executed by such sureties as (1) are licensed to conduct business in the State of Colorado and (2) are named in the current list of "Companies Holding Certificates of Authority as Acceptable Sureties on Federal Bonds and as Acceptable Reinsuring Companies" as published in Circular 570 (amended) by the Audit Staff, Bureau of Accounts, U.S. Treasury Department. All bonds singed by an agent must be accompanied by a certified copy of the Authority Act. If the surety on any bond furnished by the Contractor is declared bankrupt, or becomes insolvent, or its rights to do business in Colorado are terminated, or it ceases to meet the requirements of clauses (1) and (2) of this section, Contractor shall within five (5) days thereafter substitute another bond and surety, both of which shall be acceptable to the City.

- 2.24. Retention: The Owner will deduct money from the partial payments in amounts considered necessary to protect the interest of the Owner and will retain this money until after completion of the entire contract. The amount to be retained from partial payments will be five (5) percent of the value of the completed work, and not greater than five (5) percent of the amount of the Contract. When the retainage has reached five (5) percent of the amount of the Contract no further retainage will be made and this amount will be retained until such time as final payment is made.
- 2.25. Liquidated Damages for Failure to Enter Into Contract: Should the Successful Bidder fail or refuse to enter into the Contract within ten Calendar Days from the issuance of the Notice of Award, the City shall be entitled to collect the amount of such Bidder's Bid Guaranty as Liquidated Damages, not as a penalty but in consideration of the mutual release by the City and the Successful Bidder of all claims arising from the City's issuance of the Notice of Award and the Successful Bidder's failure to enter into the Contract and the costs to award the Contract to any other Bidder, to re-advertise, or otherwise dispose of the Work as the City may determine best serves its interest.
- 2.26. Liquidated Damages for Failure to Meet Project Completion Schedule: If the Contractor does not achieve Final Completion by the required date, whether by neglect, refusal or any other reason, the parties agree and stipulate that the Contractor shall pay liquidated damages to the City for each such day that final completion is late. As provided elsewhere, this provision does not apply for delays caused by the City. The date for Final Completion may be extended in writing by the Owner.

The Contractor agrees that as a part of the consideration for the City's awarding of this Contract liquidated damages in the daily amount of \$1,000.00 is reasonable and necessary to pay for the actual damages resulting from such delay. The parties agree that the real costs and injury to the City for such delay include hard to quantify items such as: additional engineering, inspection and oversight by the City and its agents; additional contract administration; inability to apply the efforts of those employees to the other work of the City; perceived inefficiency of the City; citizens having to deal with the construction and the Work, rather than having the benefit of a completed Work, on time; inconvenience to the public; loss of reputation and community standing for the City during times when such things are very important and very difficult to maintain.

The Contractor must complete the Work and achieve final completion included under the Bid Schedule in the number of consecutive calendar days after the City gives is written Notice to Proceed. When the Contractor considers the entire Work ready for its intended use, Contractor shall certify in writing that the Work is fully complete. Final Completion date is the date by which the Contractor shall have fully completed all clean-up, and all items that were identified by the City in the inspection for final completion. Unless otherwise stated in the Special Conditions, for purposes of this liquidated damages clause, the Work shall not be finished and the Contract time shall continue to accrue until the City gives its written Final Acceptance.

If the Contractor shall fail to pay said liquidated damages promptly upon demand thereof after having failed to achieve Final Completion on time, the City shall first look to any retainage or other funds from which to pay said liquidated damages; if retainage or other liquid funds are not available to pay said liquidated damages amounts, the Surety on the Contractor's Performance Bond and Payment Bond shall pay such liquidated damages. In addition, the City may withhold all, or any part of, such liquidated damages from any payment otherwise due the Contractor.

Liquidated damages as provided do not include any sums to reimburse the City for extra costs which the City may become obligated to pay on other contracts which were delayed or extended because of the Contractor's failure to complete the Work within the Contract Time. Should the City incur additional costs because of delays or extensions to other contracts resulting from the Contractor's failure of timely performance, the Contractor agrees to pay these costs that the City incurs because of the Contractor's delay, and these payments are separate from and in addition to any liquidated damages.

The Contractor agrees that the City may use its own forces or hire other parties to obtain Final Completion of the work if the time of completion has elapsed and the Contractor is not diligently pursuing completion. In addition to the Liquidated Damages provided for, the Contractor agrees to reimburse the City for all expenses thus incurred.

- 2.27. Contingency/Force Account/Minor Contract Revisions: Contingency/Force Account/Minor Contract Revisions work will be authorized by the Owner's Project Manager and is defined as minor expenses to cover miscellaneous or unforeseen expenses related to the project. The expenses are not included in the Drawings, Specifications, or Scope of Work and are necessary to accomplish the scope of this contract. Contingency/Force Account/Minor Contract Revisions Authorization will be directed by the Owner through an approved form. Contingency/Force Account/Minor Contract Revisions funds are the property of the Owner and any Contingency/Force Account/Minor Contract Revisions funds, not required for project completion, shall remain the property of the Owner. Contractor is not entitled to any Contingency/Force Account/Minor Contract Revisions funds, that are not authorized by Owner or Owner's Project Manager.
- 2.28. Protection of Persons & Property: The Contractor shall comply with all applicable laws, ordinances, rules, regulations and orders of any public authority having jurisdiction for the safety of persons or property or to protect them from damage, injury or loss. Contractor shall erect and maintain, as required by existing safeguards for safety and protection, and all reasonable precautions, including posting danger signs or other warnings against hazards promulgating safety regulations and notifying owners and

users of adjacent utilities. When or where any direct or indirect damage or injury is done to public or private property by or on account of any act, omission, neglect, or misconduct by the Contractor in the execution of the work, or in consequence of the non-execution thereof by the Contractor, he shall restore, at his own expense, such property to a condition similar or equal to that existing before such damage or injury was done, by repairing, rebuilding, or otherwise restoring as may be directed, or it shall make good such damage or injury in an acceptable manner.

- 2.29. Changes in the Work: The Owner, without invalidating the contract, may order changes in the work within the general scope of the contract consisting of additions, deletions or other revisions, the contract sum and the contract time being adjusted accordingly. All such changes in the work shall be authorized by Change Order and shall be executed under the applicable conditions of the contract documents. A Change Order is a written order to the Contractor signed by the Owner issued after the execution of the contract, authorizing a change in the work or an adjustment in the contract sum or the contract time. The contract sum and the contract time may be changed only by Change Order.
- 2.30. Claims for Additional Cost or Time: If the Contractor wishes to make a claim for an increase in the contract sum or an extension in the contract time, he shall give the Owner written notice thereof within a reasonable time after the occurrence of the event giving rise to such claim. This notice shall be given by the Contractor before proceeding to execute the work, except in an emergency endangering life or property in which case the Contractor shall precede in accordance with the regulations on safety. No such claim shall be valid unless so made. Any change in the contract sum or contract time resulting from such claim shall be authorized by Change Order.
- **2.31. Minor Changes in the Work:** The Owner shall have authority to order minor changes in the work not involving an adjustment in the contract sum or an extension of the contract time and not inconsistent with the intent of the contract documents.
- **2.32. Field Orders:** The Owner may issue written Field Orders which interpret the Contract Documents in accordance with the specifications, or which order minor changes in the work in accordance with the agreement, without change in the contract sum or time. The Contractor shall carry out such Field Orders promptly.
- 2.33. Uncovering & Correction of Work: The Contractor shall promptly correct all work rejected by the Owner as defective or as failing to conform to the contract documents whether observed before or after substantial completion and whether or not fabricated installed or competed. The Contractor shall bear all costs of correcting such rejected work, including the cost of the Owner's additional services thereby made necessary. If within one (1) year after the date of completion or within such longer period of time as may be prescribed by law or by the terms of any applicable special guarantee required by the contract documents, any of the work found to be defective or not in accordance with the contract documents, the Contractor shall correct it promptly after receipt of a written notice from the Owner to do so unless the Owner has previously given the Contractor a written acceptance of such condition. The Owner shall give such notice promptly after discover of condition. All such defective or non-conforming work under the above paragraphs shall be removed from the site where necessary and the work shall be corrected to comply with the contract documents without cost to the Owner. The

Contractor shall bear the cost of making good all work of separate Contractors destroyed or damaged by such removal or correction. If the Owner prefers to accept defective or non-conforming work, he may do so instead of requiring its removal and correction, in which case a Change Order will be issued to reflect an appropriate reduction in the payment or contract sum, or, if the amount is determined after final payment, it shall be paid by the Contractor.

- **2.34. Amendment:** No oral statement of any person shall modify or otherwise change, or affect the terms, conditions or specifications stated in the resulting contract. All amendments to the contract shall be made in writing by the Owner.
- **2.35. Assignment:** The Contractor shall not sell, assign, transfer or convey any contract resulting from this IFB, in whole or in part, without the prior written approval from the Owner.
- 2.36. Compliance with Laws: Bids must comply with all Federal, State, County and local laws governing or covering this type of service and the fulfillment of all ADA (Americans with Disabilities Act) requirements.
- **2.37. Confidentiality:** All information disclosed by the Owner to the Contractor for the purpose of the work to be done or information that comes to the attention of the Contractor during the course of performing such work is to be kept strictly confidential.
- **2.38.** Conflict of Interest: No public official and/or City/County employee shall have interest in any contract resulting from this IFB.
- **2.39. Contract Termination**: This contract shall remain in effect until any of the following occurs: (1) contract expires; (2) completion of services; (3) acceptance of services or, (4) for convenience terminated by either party with a written *Notice of Cancellation* stating therein the reasons for such cancellation and the effective date of cancellation.
- **2.40. Employment Discrimination:** During the performance of any services per agreement with the Owner, the Contractor, by submitting a Bid, agrees to the following conditions:
 - 2.40.1. The Contractor shall not discriminate against any employee or applicant for employment because of race, religion, color, sex, age, handicap, or national origin except when such condition is a legitimate occupational qualification reasonably necessary for the normal operations of the Contractor. The Contractor agrees to post in conspicuous places, visible to employees and applicants for employment, notices setting forth the provisions of this nondiscrimination clause.
 - 2.40.2. The Contractor, in all solicitations or advertisements for employees placed by or on behalf of the Contractor, shall state that such Contractor is an Equal Opportunity Employer.
 - **2.40.3.** Notices, advertisements, and solicitations placed in accordance with federal law, rule, or regulation shall be deemed sufficient for the purpose of meeting the requirements of this section.

- **2.41. Affirmative Action:** In executing a Contract with the City, the Contractor agrees to comply with Affirmative Action and Equal Employment Opportunity regulations presented in the General Contract Conditions.
- 2.42. Immigration Reform and Control Act of 1986 and Immigration Compliance: The Offeror certifies that it does not and will not during the performance of the contract employ illegal alien workers or otherwise violate the provisions of the Federal Immigration Reform and Control Act of 1986 and/or the immigration compliance requirements of State of Colorado C.R.S. § 8-17.5-101, et. seq. (House Bill 06-1343).
- **2.43. Ethics:** The Contractor shall not accept or offer gifts or anything of value nor enter into any business arrangement with any employee, official, or agent of the Owner.
- **2.44.** Failure to Deliver: In the event of failure of the Contractor to deliver services in accordance with the contract terms and conditions, the Owner, after due oral or written notice, may procure the services from other sources and hold the Contractor responsible for any costs resulting in additional purchase and administrative services. This remedy shall be in addition to any other remedies that the Owner may have.
- **2.45.** Failure to Enforce: Failure by the Owner at any time to enforce the provisions of the contract shall not be construed as a waiver of any such provisions. Such failure to enforce shall not affect the validity of the contract or any part thereof or the right of the Owner to enforce any provision at any time in accordance with its terms.
- 2.46. Force Majeure: The Contractor shall not be held responsible for failure to perform the duties and responsibilities imposed by the contract due to legal strikes, fires, riots, rebellions, and acts of God beyond the control of the Contractor, unless otherwise specified in the contract.
- 2.47. Independent Contractor: The Contractor shall be legally considered an Independent Contractor and neither the Contractor nor its employees shall, under any circumstances, be considered servants or agents of the Owner. The Owner shall be at no time legally responsible for any negligence or other wrongdoing by the Contractor, its servants, or agents. The Owner shall not withhold from the contract payments to the Contractor any federal or state unemployment taxes, federal or state income taxes, Social Security Tax or any other amounts for benefits to the Contractor. Further, the Owner shall not provide to the Contractor any insurance coverage or other benefits, including Workers' Compensation, normally provided by the Owner for its employees.
- 2.48. Nonconforming Terms and Conditions: A bid that includes terms and conditions that do not conform to the terms and conditions of this Invitation for Bid is subject to rejection as non-responsive. The Owner reserves the right to permit the Contractor to withdraw nonconforming terms and conditions from its bid prior to a determination by the Owner of non-responsiveness based on the submission of nonconforming terms and conditions.

Items for non-responsiveness may include, but not be limited to:

a. Submission of the Bid on forms other than those supplied by the City;

- b. Alteration, interlineation, erasure, or partial detachment of any part of the forms which are supplied herein;
- c. Inclusion of unauthorized additions conditional or alternate Bids or irregularities of any kind which may tend to make the Bid incomplete, indefinite, or ambiguous as to its meaning;
- d. Failure to acknowledge receipt of any or all issued Addenda;
- e. Failure to provide a unit price or a lump sum price, as appropriate, for each pay item listed except in the case of authorized alternative pay items;
- f. Failure to list the names of Subcontractors used in the Bid preparation as may be required in the Solicitation Documents;
- g. Submission of a Bid that, in the opinion of the Owner, is unbalanced so that each item does not reasonably carry its own proportion of cost or which contains inadequate or unreasonable prices for any item;
- h. Tying of the Bid with any other bid or contract; and
- i. Failure to calculate Bid prices as described herein.

2.49. Evaluation of Bids and Offerors: The Owner reserves the right to:

- reject any and all Bids,
- waive any and all informalities,
- take into account any prompt payment discounts offered by Bidder,
- negotiate final terms with the Successful Bidder,
- take into consideration past performance of previous awards/contracts with the Owner of any Contractor, Vendor, Firm, Supplier, or Service Provider in determining final award. and
- disregard any and all nonconforming, nonresponsive or conditional Bids.

Discrepancies between words and figures will be resolved in favor of words. Discrepancies between Unit Prices and Extended Prices will be resolved in favor of the Unit Prices. Discrepancies between the indicated sum of any column of figures and the correct sum thereof will be resolved in favor of the correct sum. The corrected extensions and totals will be shown in the tabulation of Bids.

The Owner may consider the qualifications and experience of Subcontractors and other persons and organizations (including those who are to furnish the principal items of material or equipment) proposed for those portions of the work as to which the identity of Subcontractors and other persons and organizations must be submitted. Operating costs, maintenance considerations performance data, and guarantees of materials and equipment may also be considered by the Owner.

The Owner will conduct such investigations as deemed necessary to assist in the evaluation of any Bid and to establish the responsibility, qualifications and financial ability of the Offeror, proposed Subcontractors and other persons and organizations to do the Work in accordance with the *Contract Documents* to the City's satisfaction within the Contract Time.

The Offeror shall furnish the Owner all information and data requested by the Owner to determine the ability of the Offeror to perform the Work. The Owner reserves the right to reject the Bid if the evidence submitted by, or investigation of such Offeror fails to satisfy the Owner that such Offeror is properly qualified to carry out the obligations of the Contract and to complete the Work contemplated therein.

By submitting a Bid, each Offeror authorizes the Owner to perform such investigation of the Offeror as the Owner deems necessary to establish the responsibility, qualifications and financial ability of the Offeror and, by its signature thereon, authorizes the Owner to obtain reference information concerning the Offeror and releases the party providing such information and the Owner from any and all liability to the Offeror as a result of such reference information so provided.

The Owner reserves the right to reject the Bid of any Offeror who does not pass any evaluation to the Owner's satisfaction.

If the Contract is to be awarded, it will be awarded to the Offeror who, by evaluation, the Owner determines will best meet the Owner's interests.

The Owner reserves the right to accept or reject the Work contained in any of the Price Bid Schedules or alternates, either in whole or in part.

2.50. Award of Contract: Unless otherwise indicated, a single award will be made for all the bid items in an individual bid schedule. In the event that the Work is contained in more than one Bid Schedule, the City may award Schedules individually or in combination. In the case of two Bid Schedules which are alternative to each other, only one of such alternative Schedules will be awarded. Within forty-five (45) Calendar Days of Bid Opening, the City will issue a Notice of Award to the Successful Bidder which will be accompanied by four (4) unsigned copies of the Contract and the Performance and Payment Bond forms. Within ten (10) Calendar Days thereafter, the Successful Bidder shall sign and deliver four (4) copies of the Contract, Performance Bond, Payment Bond and Certificates of Insurance to the City. Within ten (10) Calendar Days thereafter, the City will deliver two (2) fully executed counterparts of the Contract to the Contractor. No contract shall exist between the Successful Bidder and the City and the Successful Bidder shall have no rights at law or in equity until the Contract has been duly executed by the City.

The Successful Bidder's failure to sign and submit a Contract and other documents set forth in this Paragraph within the prescribed time shall be just cause of annulment of the award, and forfeiture of the Bid Guaranty. The award of Contract may then be made to the next qualified Bidder in the same manner as previously prescribed.

- **2.51. Ownership:** All plans, prints, designs, concepts, etc., shall become the property of the Owner.
- 2.52. Oral Statements: No oral statement of any person shall modify or otherwise affect the terms, conditions, or specifications stated in this document and/or resulting agreement. All modifications to this request and any agreement must be made in writing by the Owner.
- 2.53. Patents/Copyrights: The Contractor agrees to protect the Owner from any claims involving infringements of patents and/or copyrights. In no event shall the Owner be liable to the Contractor for any/all suits arising on the grounds of patent(s)/copyright(s) infringement. Patent/copyright infringement shall null and void any agreement resulting from response to this IFB.
- **2.54. Remedies**: The Contractor and Owner agree that both parties have all rights, duties, and remedies available as stated in the Uniform Commercial Code.
- 2.55. Venue: Any agreement as a result of responding to this IFB shall be deemed to have been made in, and shall be construed and interpreted in accordance with, the laws of the City of Grand Junction, Mesa County, Colorado.
- **2.56. Expenses:** Expenses incurred in preparation, submission and presentation of this IFB are the responsibility of the company and cannot be charged to the Owner.
- **2.57. Sovereign Immunity:** The Owner specifically reserves its right to sovereign immunity pursuant to Colorado State Law as a defense to any action arising in conjunction to this agreement.
- 2.58. Non-Appropriation of Funds: The contractual obligation of the Owner under this contract is contingent upon the availability of appropriated funds from this fiscal year budget as approved by the City Council or Board of County Commissioners from this fiscal year only. State of Colorado Statutes prohibit obligation of public funds beyond the fiscal year for which the budget was approved. Anticipated expenditures/obligations beyond the end of the current Owner's fiscal year budget shall be subject to budget approval. Any contract will be subject to and must contain a governmental non-appropriation of funds clause.
- 2.59. Cooperative Purchasing: Purchases as a result of this solicitation are primarily for the City/County. Other governmental entities may be extended the opportunity to utilize the resultant contract award with the agreement of the successful provider and the participating agencies. All participating entities will be required to abide by the specifications, terms, conditions and pricings established in this Bid. The quantities furnished in this bid document are for only the City/County. It does not include quantities for any other jurisdiction. The City or County will be responsible only for the award for its jurisdiction. Other participating entities will place their own awards on their respective Purchase Orders through their purchasing office or use their purchasing card for purchase/payment as authorized or agreed upon between the provider and the individual entity. The City/County accepts no liability for payment of orders placed by other participating jurisdictions that choose to piggy-back on our solicitation. Orders placed by

participating jurisdictions under the terms of this solicitation will indicate their specific delivery and invoicing instructions.

2.60. Keep Jobs in Colorado Act: Contractor shall be responsible for ensuring compliance with Article 17 of Title 8, Colorado Revised Statutes requiring 80% Colorado labor to be employed on public works. Contractor shall, upon reasonable notice provided by the Owner, permit the Owner to inspect documentation of identification and residency required by C.R.S. §8-17-101(2)(a). If Contractor claims it is entitled to a waiver pursuant to C.R.S. §8-17-101(1), Contractor shall state that there is insufficient Colorado labor to perform the work such that compliance with Article 17 would create an undue burden that would substantially prevent a project from proceeding to completion, and shall include evidence demonstrating the insufficiency and undue burden in its response.

Unless expressly granted a waiver by the Owner pursuant to C.R.S. §8-17-101(1), Contractor shall be responsible for ensuring compliance with Article 17 of Title 8, Colorado Revised Statutes requiring 80% Colorado labor to be employed on public works. Contractor shall, upon reasonable notice provided by the Owner, permit the Owner to inspect documentation of identification and residency required by C.R.S. §8-17-101(2)(a).

- 2.60.1. "Public project" is defined as:
 - (a) any construction, alteration, repair, demolition, or improvement of any land, building, structure, facility, road, highway, bridge, or other public improvement suitable for and intended for use in the promotion of the public health, welfare, or safety and any maintenance programs for the upkeep of such projects
 - (b) for which appropriate or expenditure of moneys may be reasonably expected to be \$500,000.00 or more in the aggregate for any fiscal year
 - (c) except any project that receives federal moneys.

3. Statement of Work

3.1. <u>GENERAL</u>: The City of Grand Junction is soliciting competitive bids from qualified and interested companies for all labor, equipment, and materials required for the 2020 Sewer Line Replacement Project. All dimensions and scope of work should be verified by Contractors prior to submission of bids.

NOTE: The descriptions of the pay items listed in the Price Bid Schedule for this Project may not agree with those listed in the Standard Specifications. Payment for all Work performed, as required in the Contract Documents, will be in accordance with the items and units listed in the Price Bid Schedule.

The performance of the Work for this Project shall conform to the General Contract conditions presented in the City of Grand Junction's Standard Contract Documents for Capital Improvements Construction, revised July 2010, except as specifically modified or supplemented herein or on the Construction Drawings.

3.2. PROJECT DESCRIPTION: The Project generally consists of: 2,856 L.F. of SDR-35 PVC sewer pipe (sizes 4" – 15"); 14 48" I.D. sanitary sewer manholes, 3 sanitary sewer drop manholes, interior manhole protective coating, installation of sewer fittings, restoration of disturbed areas including, gravel and asphalt road surfaces, driveways, and concrete replacement. Work will also include restoration of disturbed landscape areas.

3.3. SPECIAL CONDITIONS & PROVISIONS:

3.3.1 <u>Mandatory Pre-Bid Meeting:</u> <u>Prospective bidders are required to attend a pre-bid meeting on August 19, 2020 at 12:00 pm. Meeting location will in the City Hall Auditorium, located at 250 N. 5th Street, Grand Junction, CO. The purpose of this visit will be to inspect and to clarify the contents of this Invitation for Bids (IFB).</u>

3.3.2 QUESTIONS REGUARDING SOLICIATION PROCESS/SCOPE OF WORK:

Duane Hoff, Senior Buyer City of Grand Junction duaneh@gicity.org 970-244-1545

3.3.3 <u>Project Manager:</u> The Project Manager for the Project is Lee Cooper, Project Engineer, who can be reached at (970) 256-4155. <u>During Construction</u>, all notices, letters, submittals, and other communications directed to the City shall be addressed and mailed or delivered to:

City of Grand Junction
Department of Public Works - Engineering
Attn: Lee Cooper, Project Manager
333 West Ave., Building C
Grand Junction, CO 81501

- **3.3.4** Affirmative Action: The Contractor is not required to submit a written Affirmative Action Program for the Project.
- 3.3.5 <u>Pricing:</u> Pricing shall be all inclusive to include but not be limited to: all labor, equipment, supplies, materials, freight (F.O.B. Destination Freight Pre-paid and Allowed to each site), travel, mobilization costs, fuel, set-up and take down costs, and full-time inspection costs, and all other costs related to the successful completion of the project.

The Owner shall not pay nor be liable for any other additional costs including but not limited to: taxes, shipping charges, insurance, interest, penalties, termination payments, attorney fees, liquidated damages, etc.

3.3.6 <u>Freight/Shipping:</u> All freight/shipping shall be F.O.B. Destination – Freight Pre-Paid and Allowed to the project site(s), Grand Junction, CO.

Contractor must meet all federal, state, and local rules, regulations, and requirements for providing such services.

- 3.3.7 Contract: A binding contract shall consist of: (1) the IFB and any amendments thereto, (2) the bidder's response (bid) to the IFB, (3) clarification of the bid, if any, and (4) the City's Purchasing Department's acceptance of the bid by "Notice of Award" or by "Purchase Order". All Exhibits and Attachments included In the IFB shall be incorporated into the contract by reference.
 - A. The contract expresses the complete agreement of the parties and, performance shall be governed solely by the specifications and requirements contained therein.
 - B. Any change to the contract, whether by modification and/or supplementation, must be accomplished by a formal contract amendment signed and approved by and between the duly authorized representative of the bidder and the City Purchasing Division or by a modified Purchase Order prior to the effective date of such modification. The bidder expressly and explicitly understands and agrees that no other method and/or no other document, including acts and oral communications by or from any person, shall be used or construed as an amendment or modification to the contract.
- **3.3.8** <u>Time of Completion:</u> The scheduled time of Completion for the Project is <u>80</u> Calendar Days from the starting date specified in the Notice to Proceed.

Completion is achieved when site cleanup and all punch list items (resulting from the final inspection) have been completed. Completion shall have the meaning set forth in Article I, Section 3 (Definitions and Terms) of the General Contract Conditions.

- **3.3.9** Working Days and Hours: The working days and hours shall be as stated in the General Contract Conditions, Section VI Contractor's Responsibilities, Subsection 36; or as mutually agreed upon in the preconstruction meeting.
- 3.3.10 <u>Licenses and Permits:</u> Contractor is responsible for obtaining all necessary licenses and permits required for Construction, at Contractors expense. See Section 2.12. Contractor shall supply to Owner all copies of finalized permits.
- **3.3.11** Permits: The following permits are required for the Project and will be obtained by the City at no cost to the Contractor:
 - <u>CDOT Special Use/Utility Permit:</u> Permit needed for sewer installation work on 1st Street between Pitkin Ave. and Grand Ave.

The following permits are required for the Project and shall be obtained and paid for by the Contractor, with the costs included in the total bid price for the Project:

Colorado Department of Public Health and Environment Dewatering Permit:
 (If necessary due to the presence of groundwater) For more information, contact the Colorado Dept. of Public Health and Environment: www.cdphe.state.co.us/wq/PermitsUnit/wqcdpmt.html Approximately 7 – 10 days is required for processing of the permit application. The Contractor

should begin preparing the permit application immediately upon notice of award.

- **3.3.12** <u>City Furnished Materials:</u> The City will furnish the following materials for the Project:
 - Door-hangers (as necessary)
 - AutoCAD drawings for survey stake-out
 - Variable message boards for upcoming construction locations
- 3.3.13 <u>Project Newsletters:</u> A newsletter for the Project will be prepared and distributed by the City. It will include general information about the Project including interruptions in utility services, street closures, parking restrictions, project schedule, and the names and telephone numbers of the contacts for the City and Contractor. The newsletter will be mailed approximately one week before the Contractor commences work.
- **3.3.14 Project Sign:** Project signs, if any, will be furnished and installed by the City.
- **3.3.15** Authorized Representatives of the City: Those authorized to represent the City shall include Purchasing Agent, Engineers, and Inspectors employed by the City, only.
- **3.3.16 <u>Stockpiling Materials and Equipment:</u>** All stockpiling/storage shall be in accordance with General Contract Condition Section 51.
- 3.3.17 <u>Traffic Control</u>: The Contractor shall provide and maintain traffic control in accordance with the approved Traffic Control Plan and the *Manual on Uniform Traffic Control Devices (MUTCD)*. The traffic control plans shall be presented to the Project Engineer at or prior to the pre-construction meeting for review and approval. The following requirements and limitations shall apply to the traffic control:

No personal driveway and/or access point to a property shall be left inaccessible at the end of each work day or over a weekend; and no construction equipment shall be parked in front of a driveway and/or access point during Contractor's non-working hours. When a driveway and/or access point has to be closed off due to construction activity, the Contractor shall provide advanced notification to the affected resident(s) at least two-days prior to closure and arrange an alternative access point to the property. Refer to General Contract Condition 26 – Maintenance of Access and Services.

Special conditions for traffic control:

1. All trenches shall be backfilled or protected at the end of each working day and access restored to all driveways. If trenches are left open at night, the trenches will be limited to 30 feet in length. The entire perimeter of the excavation shall be barricaded with construction equipment and/or temporary construction fence.

- 2. At all times during the project, the contractor must ensure access is available for the U.S. Postal Service, trash collection trucks, school buses, emergency vehicles, etc., per the General Contract Conditions.
- 3. The Contractor shall adhere to all traffic control requirements when working within City and CDOT right-of-way. The City is pursuing daytime working hours on 1st Avenue from CDOT. The City proposes for traffic control to close northbound 1st Street and shift traffic to one-lane each direction utilizing the southbound lanes of 1st Street. Similar traffic control setups have been used on North Ave. with success. The City is proposing similar traffic control setups for North Ave.
- 4. The Contractor shall utilize temporary concrete barriers along 1st Street to help protect the sewer trench from traffic.
- 5. Detours shall be provided when a section of road is closed to through traffic for water and sewer construction. Residents, employees, property owners shall have access to their respected properties during construction.
- 6. Access to residents and/or businesses shall always be provided during construction.
- 3.3.18 <u>Clean-Up:</u> The Contractor is responsible for cleaning up all loose materials that have been deposited or swept into gutters, and onto sidewalks and driveways as a result of sidewalk operations. The costs for all clean-up work shall be considered incidental and will not be paid for separately.
- **3.3.19** Quality Assurance Testing: The City will be providing quality assurance (QA) testing on this sewer project.
- **3.3.20** Schedule of Submittals: Contractor shall deliver these submittals at least two days prior to the pre-construction meeting:
 - Traffic Control Plans
 - Construction Schedule submitted at or prior to the pre-construction meeting
 - Sewer Pipe SDR-35 PVC
 - Sewer Fittings (wyes, elbows, caps)
 - Manholes
 - Drop Manholes
 - Manhole Corrosion Protection
 - Manhole Ring & Covers
 - Bedding Gradation, Type A
 - Imported Trench Backfill gradation (Class 3)
 - Granular Stabilization Material (Type B)
 - Flow-Fill Material
 - Base Course Gradation & Proctor Curve (Class 6)
 - Hot Bituminous Pavement Mix Design
 - Non-woven Geotextile Fabric

- **3.3.21** <u>Uranium Mill Tailings:</u> It is anticipated that radioactive mill tailings can possibly be encountered on this Project. They include:
 - 1st Street

If mill tailings are encountered, the Contractor will be required to remove the tailings from the trench and haul the millings to the mill tailings disposal site at City Shops located at 333 West Ave. Consult with Project Engineer prior to removing and hauling to disposal site.

- 3.3.22 <u>Fugitive Petroleum or Other Contamination:</u> It is anticipated that soil contamination from fugitive petroleum or other contaminants will not be encountered with the Project.
- **3.3.23** Excess Material: All excess materials shall be disposed in accordance with General Contract Condition Section 50.
- 3.3.24 Existing Utilities and Structures: The location of existing utilities and structures shown on the Plans are approximate. All underground utilities were <u>not</u> potholed. It is the responsibility of the Contractor to locate and protect all structures and utilities in accordance with General Contract Condition Section 37. Conflicts between water and gas lines and/or storm drain pipe may be encountered. At such conflicts, the Contractor shall relocate the water and/or gas lines. Payment for utility relocations due to a conflict with the new sewer will be paid for using the Minor Contract Revision line item assigned to the Project.

If the Contractor discovers a conflict with an existing utility (either horizontal or vertical), the Contractor shall contact the Project Engineer and the utility owner immediately to assist in resolving the conflict.

- 3.3.25 Existing Property Pins and Survey Monuments: The City of Grand Junction did not perform an exhaustive search for existing property pins when compiling survey data for this Project. Property pins and survey monuments have been shown on the construction drawings that were found in the field. The Contractor shall be responsible for locating, protecting and resetting property pins when and where necessary, including those shown on the plans, and including those not shown but found in the field during the course of the work. The cost of locating, protecting, referencing and resetting of property pins is incidental to the Construction Surveying pay item. The cost of referencing and resetting of survey monuments shall be paid for as described in Section 629 Survey Monumentation within the July 2010 Standard Contract Documents.
- **3.3.26** <u>Incidental Items:</u> Any item of work not specifically identified or paid for directly, but which is necessary for the satisfactory completion of any paid items of work, will be considered as incidental to those items, and will be included in the cost of those items.
- 3.3.27 Existing Concrete Sidewalks, Pans, Fillets, Curbs and Gutters: The existing sidewalks, pans, fillets, curb and gutter are in good serviceable condition. In most instances the installation of new sidewalk and pavement will be adjacent to existing concrete. The Contractor will need to protect all concrete adjacent to construction. If

the concrete is damaged during construction the Contractor will be responsible for its replacement at no cost to the City. The Contractor, the City Project Inspector, and/or the City Project Manager will walk and record any concrete that is deemed to be damaged before construction has started.

- 3.3.28 <u>ACI Concrete and Flatwork Finisher and Technician:</u> Hand finishing concrete will be permitted only when performed under the direct supervision of a craftsman holding the following certificate: ACI Concrete Flatwork Finisher and Technician (ACICFFT) or other Flatwork Finisher certification program approved by the City Engineering Manager.
- 3.3.29 <u>Confined Space Entry:</u> The Contractor is responsible for providing any and all confined space entry safety equipment; including, but not limited to: air testing equipment, fresh air blowers, tripods, harnesses, and SCBA equipment. The Contractor's air monitoring devices shall be calibrated and certified. The cost for all confined space entry equipment shall be incidental to the project cost, and will not be paid for separately.
- **3.3.30** <u>Construction Dewatering:</u> All construction dewatering must meet the requirements specified in the CDPHE Dewatering Permit. Construction dewatering will be considered incidental and will not be measured and paid for separately.
- 3.3.31 <u>Temporary Steel Plating:</u> If the Contractor chooses to use steel plates to protect an open trench section, the cost for supplying and securely placing the steel plates will not be paid for separately but shall be included in the work.
- 2.3.32 Payment for Damage to Private Property beyond Easement Limits/ROW Limits:

 Easement and Right-of-Way (ROW) lines are indicated on the Construction Plans. Any and all damage to improvements outside of easements and ROW, and/or outside the Construction Limit lines shall be repaired at the Contractor's expense. There will be no additional payment made for restoration of sod, landscaping, gravel, concrete or asphalt driveways, irrigation systems, decorative borders, fences, etc. beyond the property line or the construction easements as shown on the plan set.
- **3.3.33** Interruption of Utilities and Services: The Contractor shall notify all property owners affected by the interruption of utilities and other services caused by his operation. Such notice shall be given at least 24 hours prior to the interruption. Notice shall be given for, but not limited to the interruption of domestic water, sanitary sewer, trash pickup, mail delivery and changes in access to the property.
- **3.3.34** Project Location Work Schedule: Due to the time of year this Project is Bidding, the Contractor shall complete the 1st Street sewer replacement first to ensure asphalt plants are open for asphalt patching.
- 3.3.35 <u>Construction Surveying & "As-Built" Drawings:</u> In addition to Items I and II in the General Contract Conditions, Section 54, As-Built record information will be provided to, and approved by City staff prior to Final Acceptance of the Project. Information to be provided must be in electronic format (e.g. AutoCAD and/or survey files) along with a PDF set of As-Built drawings. As-Built electronic files must contain information

suitable for the City to maintain Utility records to the standards set forth in the new Colorado 811 One Call/Subsurface Utility Law (effective August 8, 2018) and standards as described in the American Society of Civil Engineers (ASCE) Standard Guidelines for the Collection and Depiction of Existing Subsurface Utility Data (ASCE 38-02).

Electronic information for As-Built records shall include, but is not limited to, verification of all horizontal and vertical changes in pipe alignments, elbows, tees, manholes, valves, control structures, service taps, service pipe (horizontal and vertical deflections to ROW line, meter pits, or clean-outs, whichever is closer), beginning and ending of slip-lined segments, tie-in or connection to existing infrastructure, etc. Distance between As-Built data points along pipe alignment is dependent on the amount of deflection used to install the pipe in the field. There must be sufficient point data to create a plan and profile of all infrastructure accurate to within eighteen inches (18") of the physical structures anywhere along the project.

Sanitary Sewer Service Lines – The Contractor is responsible for providing to the City survey grade accuracy for As-Built locations for all sewer wye fittings, sewer service elbows, and sewer service clean-outs. The Contractor shall provide survey coordinates in the X,Y,Z dimensions for these fittings. The Contractor shall provide this survey information in electronic format (e.g. AutoCAD and/or survey files). The coordinates for this survey data shall be surveyed in the Mesa County Local System (MCLS). Accuracy on survey equipment shall be within 0.1 feet both vertically and horizontally. The Contractor will be required by the City to provide information on equipment being used and if the Contractor will be performing the as-built surveys or if a surveying subcontractor will be performing the as-built surveys.

The cost for all surveying the all fittings, both sewer and water, shall be incidental to the project cost, and will not be paid for separately.

- 3.3.36 <u>As-Built Manhole Survey Shots:</u> All manhole invert as-built survey shots taken on the installed manholes and drop manholes shall be taken before the Contractor installs the manhole cone sections. This way the surveyor is able to shoot the manhole inverts with the survey rod in a vertical (plumb) position. Invert elevations on the 'shallow' sewer and the 'deep' sewer lines need to be provided to the Project Engineer.
- 3.3.37 <u>Manhole Grade Rings:</u> Concrete grade rings, shims and non-shrink grout shall not be used on the sewer manhole sections. Approved grade rings for this project shall be either HDPE Adjusting Rings by LadTech, Inc., or Expanded Polyproplyene grade rings by Cretex Pro-Ring.

Grade rings shall be installed per the manufacturer's recommendations and directions. Caulk and sealants shall be approved by the manufacturer and shall be applied per the manufacturer's recommendation. The top grade ring shall match as close as possible the cross-slope of the existing roadway surface. Both manufacturers of grade rings provide grade rings that can accommodate the existing roadway cross-slope.

- **3.3.38** Manhole Ring and Cover: Manhole ring and covers for this project shall be Castings model MH-310-24 CI.
- 3.3.39 References for Manhole Corrosion Protection: The Contractor applying the interior manhole corrosion protection shall provide a minimum of 3 references of projects for completed restoration and corrosion barrier liner installation of similar scope and size using the protective coating specified and/or approved equal by the City Project Engineer. References shall include project name and location; contact information of Owner/Engineer; and description of project, what the substrate was, and the application procedures.
- 3.3.40 Grand Valley Irrigation Co. (GVIC) Sewer Easement Status and the Lakeside Apartments Sewer Replacement: The City's Attorney's office is currently working with GVIC on acquiring additional sewer easement, as well as, a temporary construction easement for the installation of the Lakeside Apartments sewer line. The Bidder's shall be aware that getting easements from GVIC can take months and there's a chance the easements won't be finalized by the time the Contractor is ready to start on the Lakeside sewer replacement phase.

The City wants the 1st Street sewer and Shadow Lake sewer replacements to be completed first to allow the City more time to acquire the sewer easements from GVIC. If the City hasn't been successful in acquiring the sewer easements before the Contractor is ready to start the Lakeside sewer replacement, the City reserves the right to delete the portion of work comprising the Lakeside sewer replacement from the construction contract. The other option is delaying the start of the Lakeside sewer replacement until the City has acquired the necessary easements.

3.4. SCOPE OF WORK: The Project generally consists of: 2,856 L.F. of SDR-35 PVC sewer pipe (sizes 4" – 15"); 14 48" I.D. sanitary sewer manholes, 3 sanitary sewer drop manholes, interior manhole protective coating, installation of sewer fittings, restoration of disturbed areas including, gravel and asphalt road surfaces, driveways, and concrete replacement. Work will also include restoration of disturbed landscape areas.

3.5. Attachments:

Appendix A: Project Submittal Form
 Appendix B: Project Special Provisions

Appendix C: Castagra Ecodur 201 Protective Coating Specification

• Appendix D: Geotechnical Investigation Report

Construction Plans

- 3.6. Contractor Bid Documents: For Contractor's convenience, the following is a list of forms/items to be submitted with the Contractor's bid response. However, should a form/item not be listed in this section, but required in the solicitation documents, it is the Contractor's responsibility to ensure all forms/items are submitted.
 - Contractor's Bid Form
 - Price Bid Schedule

3.7. IFB TENTATIVE TIME SCHEDULE:

August 11, 2020 Invitation for Bids available: Mandatory Pre-Bid Meeting: August 19, 2020 August 24, 2020

Inquiry deadline, no questions after this date:

Addendum Posted:

Submittal deadline for proposals (Bid Opening):

City Council Approval:

Notice of Award & Contract execution:

Bonding & Insurance Cert. due:

Preconstruction meeting: Work begins no later than:

Final Completion

80 Calendar Days from

Notice to Proceed

Proceed

August 26, 2020

September 1, 2020 September 16, 2020

September 17, 2020

September 24, 2020

September 24, 2020

Upon Receipt of Notice to

Holidays: Thanksgiving, Nov. 26th

4. Contractor's Bid Form

Bid Date:		, Dia i diiii	
Project: IFB-4821-20-DH "2020 Se	ewer Line Replacement Project'	,	
Bidding Company:			
Name of Authorized Agent:			
Email			
Telephone	Address		
City	State	Zip	
The undersigned Bidder, in complia Contract Conditions, Statement of V of, and conditions affecting the propall work for the Project in accordan These prices are to cover all expens Contractor's Bid Form is a part.	Nork, Specifications, and any and posed work, hereby proposes to funce with Contract Documents, with	I all Addenda thereto, having urnish all labor, materials and hin the time set forth and at	investigated the location supplies, and to perform the prices stated below.
The undersigned Contractor does connection to any person(s) providiterms and conditions of the Instruction been examined by the undersigned.	ing an offer for the same work, a ons to Bidders, the Specifications,	nd that it is made in pursuan	ice of, and subject to, all
The Contractor also agrees that if avatate of Notification of Award. Subm be prepared to complete the project	ittal of this offer will be taken by th		
The Owner reserves the right to ma or technicalities and to reject any or (60) calendar days after closing time (30) period.	r all offers. It is further agreed tha	at this offer may not be withd	rawn for a period of sixty
Prices in the bid proposal have not I	knowingly been disclosed with and	other provider and will not be	prior to award.
Prices in this bid proposal have been purpose of restricting competition. No attempt has been made nor will be competition. The individual signing this bid proposis legally responsible for the offer will Direct purchases by the City of Gran	pe to induce any other person or firm osal certifies they are a legal agent ith regard to supporting document and Junction are tax exempt from Co	m to submit a bid proposal for t of the offeror, authorized to ation and prices provided. blorado Sales or Use Tax. Tax	the purpose of restricting represent the offeror and x exempt No. 98-903544.
The undersigned certifies that no Fe City of Grand Junction payment term Prompt payment discount of days after the receipt when determining the bid award.	ns shall be Net 30 days.	be offered to the Owner if t	the invoice is paid within
RECEIPT OF ADDENDA: the under and other Contract Documents. State number of Addenda received the state of th		receipt of Addenda to the So	olicitation, Specifications,
It is the responsibility of the Bidder t	o ensure all Addenda have been r	received and acknowledged.	
By signing below, the Undersigned	agree to comply with all terms and	I conditions contained herein.	
Company:			
Authorized Signature:			
Title:			

Bid Schedule: 2020 Sewer Line Replacement Project

Item No.	CDOT, City Ref.	Description	Quantity	Units	Unit Price	e Total Price
1	108.2	4" Sewer Pipe Service (SDR-35 PVC) (Includes cost of connection to the existing sewer service line) (Shadow Lake)	30.	Lin. Ft.	\$	\$
2	108.2	6" Gravity Sewer Pipe (SDR-35 PVC) (1st Street) (Includes cost of connection to the existing sewer pipe and Type A Bedding and Haunching Material and Backfill of Trench with Class 3 Imported Trench Backfill Material)	117.	Lin. Ft.	\$	\$
3	108.2	8" Gravity Sewer Pipe (SDR-35 PVC) (1st Street) (Includes cost of connection to the existing sewer pipe and Type A Bedding and Haunching Material and Backfill of Trench with Class 3 Imported Trench Backfill Material)	400.	Lin. Ft.	\$	\$
4	108.2	10" Gravity Sewer Pipe (SDR-35 PVC) (1st Street Only) (Includes Type A Bedding and Haunching Material and Backfill of Trench with Class 3 Imported Trench Backfill Material)	910.	Lin. Ft.	\$	\$
5	108.2	10" Gravity Sewer Pipe (Certa-Flo Pipe) (Certa-Flo PVC Gravity Sewer Pipe) (SDR-21) (ASTM D-2241) (20-ft Joints) (Joint Type: Certa-Lok Restrained Joint Integral Bell) (Includes all necessary Pipe-Bursting Installation Equipment) (1st Street Pipe-Bursting)	245.	Lin. Ft.	\$	\$
6	108.2	24" Gravity Sewer Pipe (SDR-35 PVC) (ASTM F-679, PS 46) (1st Street) (Includes cost of connection to the existing sewer pipe and Type A Bedding and Haunching Material and Backfill of Trench with Class 3 Imported Trench Backfill Material)	10.	Lin. Ft.	\$	\$
7	108.2	27" Gravity Sewer Pipe (SDR-35 PVC) (ASTM F-679, PS 46) (1st Street) (Includes cost of connection to the existing sewer pipe and Type A Bedding and Haunching Material and Backfill of Trench with Class 3 Imported Trench Backfill Material)	12.	Lin. Ft.	\$	\$

Item No.	CDOT, City Ref.	Description	Quantity	Units	Unit Price	e Total Price
8	108.2	8" Gravity Sewer Pipe (SDR-35 PVC) (Shadow Lake) (Includes cost of connection to the existing sewer pipe and Type A Bedding and Haunching Material and Backfill of Trench with Native Materials meeting 103.16 Earth Backfill Materials)	274.	Lin. Ft.	\$	\$
9	108.2	10" Gravity Sewer Pipe (SDR-35 PVC) (Shadow Lake) (Includes cost of connection to the existing sewer pipe and Type A Bedding and Haunching Material and Backfill of Trench with Native Materials meeting 103.16 Earth Backfill Materials)	216.	Lin. Ft.	\$	\$
10	108.2	Imported Trench Backfill (Class 3) (Includes haul and disposal of unsuitable excavated material) (Assumed material unit weight = 133 lbs/ft³)	1,400.	Ton	\$	\$
11	108.3	8" Cap (PVC) (Gasketed) (Includes 4-ft long 4"x4" wood post per City Std. Detail SS-06)	1.	Each	\$	\$
12	108.3	10" x 4" Sewer Service Tap (Full Body Wye w/ Street 45-deg.) (Includes full body wye, and all fittings required to align and connect into the existing sewer service pipe at the locations shown on the plans) (See City Std. Detail SS-06)	1.	Each	\$	\$
13	108.3	10" 45-degree Elbow (GxG) (1st Street Drop Manhole)	1.	Each	\$	\$
14	108.3	10" x 10" Wye Fitting (Full Body Wye) (GxGxG) (1st Street Drop Manhole)	1.	Each	\$	\$
15	108.5	Sanitary Sewer Basic Manhole (48" I.D.) (Includes connection of adjacent sewer line, forming inverts and adjusting to final grade. (See City Std. Detail SS-02)	11.	Each	\$	\$
16	108.5	Sanitary Sewer Basic Manhole (60" I.D.) (Includes connection of adjacent sewer line, forming inverts and adjusting to final grade. (See City Std. Detail SS-02)	1.	Each	\$	\$
17	108.5	Sanitary Sewer Basic Drop Manhole (60" I.D.) (Includes connection of adjacent sewer line, forming inverts and adjusting to final grade. (See City Std. Detail SS-02)	1.	Each	\$	\$
18	108.5	Manhole Barrel Section (D>5') (48" I.D.)	48.	Vert. Ft.	\$	\$

Item No.	CDOT, City Ref.	Description	Quantity	Units	Unit Price	Total Price
19	108.5	Manhole Barrel Section (D>5') (60" I.D.)	21.	Vert. Ft.	\$	\$
20	108.5	Connect to Existing Manhole (6" pipe) (Manhole D2-261-259 in alley north of White Ave.)	1.	Each	\$	\$
21	108.5	Manhole Protective Coating (Castagra Ecodur 201 Coating or Approved Equal) (Coating only applies to 1st Street Sewer Manholes) (40 mils Thickness, min.)	107.	Vert. Ft.	\$	\$
22	108.7	Granular Stabilization Material (Type B) (Crushed Rock) (18" Thick Min.) (Includes haul and disposal of unsuitable excavated material) (Assumed Unit Weight = 138 lbs/ft ³)	350.	Ton	\$	\$
23	201	Clearing and Grubbing (Shadow Lake Sewer)	1.	Lump Sum	\$	\$
24	202	Abandon Pipe (Abandon pipe by plugging ends with concrete)	25.	Each	\$	\$
25	202	Abandon Manhole (Remove cone section, ring & cover, and fill remaining barrel sections with flow-fill material)	3.	Each	\$	\$
26	202	Abandon Existing Water Valve Box (Close valve, remove top half of existing valve box, fill cavity to finished subgrade with flow-fill material) (1st Street)	1.	Each	\$	\$
27	202	Removal of Existing Pipe (Size & type as shown on plans)	993.	Lin. Ft.	\$	\$
28	202	Removal of Asphalt Mat (Full Depth)	1,100.	Sq. Yd.	\$	\$
29	202	Removal of Asphalt Mat (Planing) (2" Thick for T-Top Section)	670.	Sq. Yd.	\$	\$
30	202	Removal of Concrete (Includes, but not limited to, curb, gutter, sidewalk, driveway, slabs, V-pans, curb ramps, intersection corners, aprons, landscape borders, and concrete walls)	53.	Sq. Yd.	\$	\$
31	202	Removal of Sod	42.	Sq. Ft.	\$	\$
32	202	Removal of Manhole (Price to include plugging existing abandoned pipes and removal and disposal of concrete sections)	10.	Each	\$	\$

Item No.	CDOT, City Ref.	Description	Quantity	Units	Unit Price	Total Price
33	203	Disposal of Radioactive Material (Dispose at City Shops, 333 West Ave.) (If necessary) (Potenital for Mill Tailings in 1st Street)	500.	Cu. Yd.	\$ \$.
34	206	Structure Backfill (Flow-Fill)	100.	Cu. Yd.	\$	5
35	208	Storm Drain Inlet Protection (Silt-Sack Style or Approved Equal) (Includes Maintenance & Removal of Debris, & Removal of Inlet Protection)	6.	Each	\$ \$	5
36	208	Temporary Earth Berm (Shadow Lake Sewer)	443.	Lin. Ft.	\$ \$	
37	208	Concrete Washout Facility	1.	Lump Sum	\$	S
38	210	Reset Landscape Ground Cover (Match in Kind) (Contractor shall remove ground cover and underlying weed barrier as needed and stockpile materials. Contractor shall reset these materials and provide additional materials as needed)	32.	Sq. Ft.	\$ {	
39	210	Reset/Repair Sprinkler System (Complete in Place) (1st Street)	1.	Lump Sum	\$3	
40	210	Reset Irrigation Pipe (Shadow Lake) (PVC Irrigation Pipe) (The City believes 4-inch dia. irrigation pipe was laid above or near the existing sewer line requiring relocation between stations 4+00 to 4+75) (Includes pipe, fittings, equipment, materials, and labor to relocate irrigation pipe)	1.	Lump Sum	\$ \$	
41	212	Re-Sod Area as Shown (1st Street) (Includes 6" Thick Imported Topsoil placed prior to sod placement)	42.	Sq. Ft.	\$ \$	
42	304	Aggregate Base Course (Class 6) (4" thick) (Shadow Lake Surface Treatment)	640.	Sq. Yd.	\$1	
43	304	Aggregate Base Course (Class 6) (8" thick)	45.	Sq. Yd.	\$	
44	304	Aggregate Base Course (Class 6) (15" thick)	715.	Sq. Yd.	\$	5
45	401	Cold Mix Asphalt (Temporary Patching) (3" Thick) (To be used on 1st Street as deemed necessary by Project Engineer)	250.	Sq. Yd.	\$ \$	

Item No.	CDOT, City Ref.	Description	Quantity	Units	Unit Price	e Total Price
46	401	Hot Bituminous Pavement (Patching) (2" Thick) (Grading SX, PG 64-22) (GYR.=75) (One 2" Top Mat) (T-Top)	1,350.	Sq. Yd.	\$	\$
47	401	Hot Bituminous Pavement (Patching) (4 " Thick) (Grading SX, PG 64-22) (GYR.=75) (Two 2" Lifts)	1,100.	Sq. Yd.	\$	\$
48	407	Emulsified Asphalt (Tack Coat)	355.	Gallon	\$	\$
49	608	Concrete Drainage Pan (3' Wide) (Match in Kind)	120.	Sq. Ft.	\$. \$
50	608	Monolithic Vertical Curb, Gutter, and Sidewalk (7.5-ft wide)	8.	Sq. Yd.	\$	\$
51	608	Monolithic Vertical Curb, Gutter, and Sidewalk (8-ft wide)	9.	Sq. Yd.	\$	\$
52	608	Concrete Driveway Section and Gutter (8" Thick) (CDOT Class D, 4500 psi Mix at 28-days)	22 .	Sq. Yd.	\$	\$
53	608	Cap Top Half of Sewer Pipe in Concrete per City Std. Detail GU-04 (20' long) (If necessary)	1.	Each	\$	\$
54	614	Concrete Barrier (Temporary) (Sewer Trench Protection along 1st Street) (Contractor shall provide and move barricades with the installation of the sewer line)	200.	Lin. Ft.	\$	\$
55	620	Portable Sanitary Facility	2.	Each	\$	\$
56	625	Construction Surveying (Includes As-Built Drawings) (1st Street & Shadow Lake Only)	1.	Lump Sum	\$	\$
57	626	Mobilization (1st Street & Shadow Lake Only)	1.	Lump Sum	\$	\$
58	627	Pavement Marking Paint (Water Based) (Single White Line) (Match Existing) (Pufferbelly Restaurant Parking Lot)	125.	Lin. Ft.	\$	\$
59	627	Pavement Marking Paint (Water Based) (Dashed White Line Marking) (1st Street) (Match Existing Dashed Lines)	1,260.	Lin. Ft.	\$	\$
60	627	Preformed Thermoplastic Pavement Marking (Xwalk-Stop Line) (1st Street Intersections)	162.	Sq. Ft.	\$	\$

Item No.	CDOT, City Ref.	Description	Quantity	Units	Unit Pric	e	Total Price
61	630	Traffic Control Plan	1.	Lump Sum	\$	_ \$	
62	630	Traffic Control (Complete in Place)	1.	Lump Sum	\$	_ \$	
63	630	Flagging	1,500.	Hour	\$	_ \$	
64	Pump	Bypass Sewage Pumping (As deemed necessary by City or Contractor)	1.	Lump Sum	\$	_ \$	
65							
66		<u>Lakeside Sewer Replacement Bid Items:</u> (Bid Items below pertain only to the Lakeside Sewer Replacement Only)					
67	108.2	4" Sewer Pipe Service (SDR-35 PVC) (Includes cost of connection to the existing sewer service line)	50.	Lin. Ft.	\$	_ \$	
68	108.2	6" Gravity Sewer Pipe (SDR-35 PVC) (Includes cost of connection to the existing sewer pipe and/or manhole) (Use MaxAdaptor Coupling for pipe connection or approved equal)	12.	Lin. Ft.	\$	_ \$	
69	108.2	8" Gravity Sewer Pipe (SDR-35 PVC) (Includes cost of connection to the existing sewer pipe and/or manhole) (Use MaxAdaptor Coupling for pipe connection or approved equal)	610.	Lin. Ft.	\$	\$	
70	108.2	24" Storm Drain Pipe (CMP)	15.	Lin. Ft.	\$	_ \$	
71	108.2	Imported Trench Backfill (Class 3) (Includes haul and disposal of unsuitable excavated material) (Assumed material unit weight = 133 lbs/ft³)	300.	Ton	\$	_ \$	
72	108.3	8" x 4" Sewer Service Tap (Full Body Wye) (Includes Wye and all fittings required to align and connect the sewer service pipe to the sewer tap)	1.	Each	\$	_ \$	
73	108.3	8" x 6" Sewer Service Tap (Full Body Wye) (Includes Wye and all fittings required to align and connect the sewer service pipe to the sewer tap)	1.	Each	\$	_ \$	
74	108.3	6" 45-degree Elbow (GxG) (Lakeside Sewer Drop Manholes)	1.	Each	\$	_ \$	
75	108.3	6" x 6" Wye Fitting (Full Body Wye) (GxGxG) (Lakeside Sewer Drop Manholes)	1.	Each	\$	_ \$	

Item No.	CDOT, City Ref.	Description	Quantity	Units	Unit Price	Total Price
76	108.3	8" 45-degree Elbow (GxG) (Lakeside Sewer Drop Manholes)	2.	Each	\$\$;
77	108.3	8" x 8" Wye Fitting (Full Body Wye) (GxGxG) (Lakeside Sewer Drop Manholes)	2.	Each	\$\$	i
78	108.3	Install 2-way Sewer Service Cleanout and Ring and Cover (Castings Inc. CO-8030-CI or Approved Equal) (Includes concrete collar in unpaved areas per City Std. Detail SS-07)	2.	Each	\$\$	5
79	108.5	Sanitary Sewer Basic Manhole (48" I.D.) (Includes connection of adjacent sewer line, forming inverts and adjusting to final grade. (See City Std. Detail SS-02)	3.	Each	\$\$	5
80	108.5	Sanitary Sewer Basic Drop Manhole (48" I.D.) (Includes connection of adjacent sewer line, forming inverts and adjusting to final grade. (See City Std. Detail SS-02)	2.	Each	\$\$	<u> </u>
81	108.5	Manhole Barrel Section (D>5') (48" I.D.)	9.	Vert. Ft.	\$\$	
82	108.7	Granular Stabilization Material (Type B) (Crushed Rock) (18" Thick Min.) (Includes haul and disposal of unsuitable excavated material) (Assumed Unit Weight = 138 lbs/ft³)	150.	Ton	\$\$	<u> </u>
83	202	Abandon Pipe (Abandon pipe by plugging ends with concrete)	6.	Each	\$\$	
84	202	Abandon Manhole (Remove cone section, ring & cover, and fill remaining barrel sections with flow-fill material)	1.	Each	\$\$	<u> </u>
85	202	Removal of Existing Pipe (Size & type as shown on plans)	144.	Lin. Ft.	\$\$	i
86	202	Removal of Asphalt Mat (Full Depth)	45.	Sq. Yd.	\$\$	i
87	202	Removal of Asphalt Mat (Planing) (2" Thick for T-Top Section)	20.	Sq. Yd.	\$ \$	i
88	202	Removal of Concrete (Includes, but not limited to, curb, gutter, sidewalk, driveway, slabs, V-pans, curb ramps, intersection corners, aprons, landscape borders, and concrete walls)	1,060.	Sq. Ft.	\$\$	
89	202	Removal of Sod	630.	Sq. Ft.	\$\$	i

Item No.	CDOT, City Ref.	Description	Quantity	Units	Unit Price	Total Price
90	202	Removal of Tree (Size as shown on Plans)	3.	Each	\$	\$
91	202	Removal of Shrub/Bush	5.	Each	\$	\$
92	202	Removal of Tree Stump	2.	Each	\$	\$
93	202	Removal of Manhole (Price to include plugging existing abandoned pipes and removal and disposal of concrete sections)	4.	Each	\$	\$
94	206	Structure Backfill (Flow-Fill)	15.	Cu. Yd.	\$	\$
95	208	Storm Drain Inlet Protection (Silt-Sack Style or Approved Equal) (Includes Maintenance & Removal of Debris, & Removal of Inlet Protection)	2.	Each	\$	\$
96	208	Concrete Washout Facility	1.	Lump Sum	\$	\$
97	210	Reset/Repair Sprinkler System (Complete in Place) (Lakeside Park Area)	1.	Lump Sum	\$	\$
98	210	Reset Sign	1.	Each	\$	\$
99	212	Re-Sod Area as Shown (Includes 6" Thick Imported Topsoil placed prior to sod placement)	630.	Sq. Ft.	\$	\$
100	304	Aggregate Base Course (Class 6) (4" thick) (Lakeside Surface Treatment)	200.	Sq. Yd.	\$	\$
101	304	Aggregate Base Course (Class 6) (8" thick) (Basketball Court)	93.	Sq. Yd.	\$	\$
102	304	Aggregate Base Course (Class 6) (15" thick) (Lakeside Court)	44.	Sq. Yd.	\$	\$
103	401	Cold Mix Asphalt (Temporary Patching) (3" Thick) (To be used on Lakeside Court)	44.	Sq. Yd.	\$	\$
104	401	Hot Bituminous Pavement (Patching) (2" Thick) (Grading SX, PG 64-22) (GYR.=75) (One 2" Top Mat) (T-Top)	20.	Sq. Yd.	\$	\$
105	401	Hot Bituminous Pavement (Patching) (3" Thick) (Grading SX, PG 64-22) (GYR.=75) (One 3" Lift)	44.	Sq. Yd.	\$	\$
106	407	Emulsified Asphalt (Tack Coat)	6.	Gallon	\$	\$

Item No.	CDOT, City Ref.	Description	Quantity	Units	Unit Price	Total Price	
107	608	Concrete Pavement (Basketball Court) (6" Thick) (Class D, 4500 psi Mix at 28-days) (Includes #5 tie-bars at 12" O.C. spacing) (Joints shall be sealed with an approved joint sealant) (See City Std. Detail C-32 for concrete patch details)	93.	Sq. Yd.	\$	\$	
108	608	Monolithic Vertical Curb, Gutter, and Sidewalk (6.5-ft wide)	24.	Sq. Yd.	\$	\$	
109	620	Portable Sanitary Facility	1.	Each	\$	\$	
110	625	Construction Surveying (Includes As-Built Drawings) (Lakeside Sewer Only)	1.	Lump Sum	\$	\$	
111	626	Mobilization (Lakeside Sewer Only)	1.	Lump Sum	\$	\$	
112	630	Traffic Control Plan (Lakeside Sewer Only)	1.	Lump Sum	\$	\$	
113	630	Traffic Control (Complete in Place) (Lakeside Sewer Only)	1.	Lump Sum	\$	\$	
114	Pump	Bypass Sewage Pumping (As deemed necessary by City or Contractor)	1.	Lump Sum	\$	\$	
MCR		Minor Contract Revisions				\$ 75,000.00	
			Bie	d Amount:	: \$		
	Bid Am	ount:				dollars	
	Contractor Name:						
	Contra	ctor Address:					
	Contrac	ctor Phone #:					

The undersigned Bidder proposes to subcontract the following portion of Work:

Description of work	% of
to be performed	Contract
	<u> </u>
	<u> </u>
	_
	Description of work to be performed

The undersigned Bidder acknowledges the right of the City to reject any and all Bids submitted and to waive informalities and irregularities therein in the City's sole discretion.

By submission of the Bid, each Bidder certifies, and in the case of a joint Bid each party thereto certifies as to his own organization, that this Bid has been arrived at independently, without collusion, consultation, communication, or agreement as to any matter relating to this Bid with any other Bidder or with any competitor.

Appendix A

Project Submittal Form

PROJECT SUBMITTAL FORM

PROJECT: 2020 Sewer Line Replacement Project

CONTRACTOR:

PROJECT ENGINEER: Lee Cooper

Description	Date Received	Resubmittal Requested	Resubmittal Received	Date Accepted
	CONSTRUC	CTION	•	
Gravity Sewer Pipe (SDR-35 PVC)				
Imported Trench Backfill				
Granular Stabilization Material (Type B)				
Pipe Fittings – Wye, elbow, cap				
Sewer Manhole and barrel sections				
Drop Manhole and barrel sections				
Manhole Ring and Cover (Castings MH-310-24 C.I.)				
Manhole Grade Rings (See Special Condition 3.3.37)				
Manhole Corrosion Protection (See Appendix C)				
Geotextile Fabric (Non-woven)				
Flow-Fill				
Pipe Bedding Material, Type A				
Aggregate Base Course, Class 6				
Hot Bituminous Pavement Mix Design				
Construction Schedule				

Appendix B

Project Special Provisions

CITY OF GRAND JUNCTION DEPARTMENT OF PUBLIC WORKS AND UTILITIES ENGINEERING DIVISION

2020 Sewer Line Replacement Project

SPECIAL PROVISIONS

GENERAL:

The descriptions of the pay items listed in the Bid Schedule for this Project may not agree with those listed in the Standard Specifications. Payment for all Work performed, as required in the Contract Documents, will be in accordance with the items and units listed in the Bid Schedule.

STANDARD SPECIFICATIONS FOR ROAD AND BRIDGE CONSTRUCTION:

The City of Grand Junction Standard Specifications for Road and Bridge Construction are hereby modified or supplemented for this Project by the following modifications to The Standard Specifications for Road and Bridge Construction, State Department of Highways, Division of Highways, State of Colorado:

SP-1 SECTION 208 – EROSION CONTROL

Section 208 of the Standard Specifications is hereby revised for this project as follows:

Subsection 208.04 shall include the following:

Any of the materials to be installed or used for the installation of the sewer line shall be stored within the construction area where the Contractor is working unless permission is granted to store materials elsewhere. Any glues and/or adhesives necessary shall be contained at all times within a spill proof and waterproof container when not being used.

All vehicle and equipment maintenance and fueling shall be performed in a designated area within the construction area that will not interfere with roadway traffic operations unless traffic control is provided. The fueling area shall exhibit Best Management Practices in order to minimize and/or eliminate the potential of fuel spillage. Any spillage of fuel onto the ground shall be immediately cleaned up and any contaminated soil disposed of properly at the Mesa County Landfill. Documentation of spills, leaks and overflows that result in the discharge of pollutants, including logging and reporting of the spill is required to the Water Quality Control Division at their toll-free 24-hour environmental emergency spill reporting line — 1-877-518-5608.

The Contractor shall clear the site of all on-site waste daily, including scrap from construction materials.

Concrete trucks will be required to wash out in a portable concrete washout pool supplied by the Contractor or the concrete truck can wait to washout back at the concrete batching facility. The Contractor will be responsible for maintaining the washout pool. The washout pool shall be cleaned out and/or replaced when the washout pool reaches 50% of total capacity. The concrete washout pool needs to be dynamic and durable in its ability to be moved with the progress of construction.

The Contractor shall clear the site of all trash and litter daily. Portable toilets will be maintained (cleaned and emptied) by a local supplier.

<u>SP-2 SECTION 420 – GEOSYNTHETICS</u>

Section 420 of the Standard Specification is hereby revised for this project as follows:

Subsection 420.02 in the City of Grand Junction's Standard Specifications shall include the following:

The materials supplied for the "Geotextile (Non-Woven Separator for use with Type B Granular Stabilization Material)" shall be Contech C-60NW or Nilex NW60, or approved equal. Where specified by the Engineer, Geotextile shall be installed per Std. Detail GU-03.

SP-3 SECTION 601 – STRUCTURAL CONCRETE

Section 601 of the Standard Specifications is hereby revised for this project as follows:

Delete subsection 601.02 from the City of Grand Junction Standard Specifications and replace with the following:

Concrete for construction of curbs, gutters, sidewalks, irrigation structures, curb ramps, driveway approaches, corner fillets, drainage pans, median cover, and trails shall be CDOT Class D concrete per the 2017 CDOT Standard Specifications for Road and Bridge Construction (Red Book).

Minimum field compressive strength: 4,500 psi at 28 days

• Air Content: 6% +/- 1.5%

Maximum water cement ratio: 0.45

 Maximum slump at delivery shall be 4-inches. In the event that the concrete slump from the first truck of the day exceeds 5-inches the load will be rejected. Subsequent batches shall be adjusted so that the slump at delivery does not exceed 4-inches.

STANDARD SPECIFICATIONS FOR CONSTRUCTION OF WATER LINES, SANITARY SEWERS, STORM DRAINS, UNDERDRAINS AND IRRIGATION SYSTEMS

The City of Grand Junction Standard Specifications for Construction of Water Lines, Sanitary Sewers, Storm Drains, Underdrains and Irrigation Systems are hereby modified for this Project as follows:

SP-4 SECTION 102 - MATERIALS

Section 102 of the Standard Specification is hereby revised for this project as follows:

Within subsection 102.11, replace the Corrosion Protection section with the following:

Corrosion Protection: See Appendix C for manhole corrosion protection specification.

Subsection 103.16, Earth Backfill Material, shall include the following:

Native material excavated on site shall be used for backfill on all pipelines and appurtenances above the bedding and haunching material unless the native material is too wet and/or otherwise unsuitable for backfill as determined by the Project Engineer or the Project Inspector. In such case, imported trench backfill material, or other approved material, shall be used and paid for per ton of material supplied, placed and compacted. The Contractor will be required to salvage useable materials from the project excavations and mix the useable material with imported trench backfill prior to placing backfill in the trench. The contract price for "Imported Trench Backfill" shall include the disposal of the unsuitable material.

SP-5 SECTION 105 – PIPELINE TESTING

The City will provide CCTV video inspection of the new sewer lines. The Contractor will not be responsible for CCTV video inspection.

Appendix C

Castagra Ecodur 201
Protective Coating Specification



Ecodur 201 Coating, Potable Water – Concrete

PART 1 - GENERAL

1.1 Scope

- 1.1.1 Specification includes requirements for preparation and installation of a coating installed to concrete substrate
- 1.1.2 Standard system average minimum thickness of 40 mils.

1.2 Definitions

1.2.1 Ecodur 201: A two-component modified urethane coating / lining.

1.3 Reference Organizations

1.3.1 ASTM: American Society for Testing and Materials

1.3.2 SSPC: Society for Protective Coatings

1.3.3 NACE: National Association of Corrosion Engineers **1.3.4** ISO: International Organization for Standardization

1.4. Reference Standards

1.4.1 The below listed standards are incorporated into specification by reference and are a part of requirements for the Work.

ASTM C 627 Robinson type Floor Tester

ASTM D 412 Standard Test Methods for Vulcanized Rubber

ASTM D 6677 Standard Test Method for Evaluating Adhesion by Knife

ISO 16773-2; 2007 Paints and varnishes - Electrochemical Impedance Spectroscopy (EIS) on high-impedance coated specimens

ASTM 4060 Standard Test Method for Abrasion Resistance of Organic Coatings by the Taber Abraser

ASTM D 570-98 Standard Test Method for Water Absorption of Plastics

ASTM C 1202 Standard Test Method for Electrical Indication of Concrete's Ability to Resist Chloride Ion Penetration NACE 6/SSPC-SP 13 Surface Preparation of Concrete

1.5 Submittals

- **1.5.1** Submit project name and description, Owner's name and address, and name of installing Contractor to Castagra Products, Inc.
- **1.5.2** Submit product data sheets for material incorporated in Work and this Guide Specification to Owner's Representative.
- 1.5.3 Submit shop drawings, samples, certifications, project field reports, and warranties as directed.
- 1.5.4 Submit MSDS sheets for material used in the Work.

1.6 Quality Assurance

- **1.6.1** Contractor. Employ lead person holding a current certificate from Castagra Products, Inc. Employ experienced superintendents and installers.
- **1.6.2** Schedule pre-installation conference to review installation schedule, shut down and restricted access procedures. Indicate Owner's Representative and Contractor's Superintendent.
- **1.6.3** Schedule post-installation conference for punch list items, Owner check-off on completed work, and submittal of warranty.

1.7 Delivery, Storage, and Handling

- 1.7.1 Deliver material in manufacturer's original containers.
- **1.7.2** Store material indoors if possible.



Part A: Storage Temperature: No less than 32°F (0°C). Storage: Recommend storing product upside down for ease of mixing when used and flip over several days before use. Shelf Life: 1 year. Lot numbers indicate date of manufacture are on the labels in YYYYMMDD format.

Part B: Storage Temperature: 75° to 105°F (24° to 41°C). Moisture: Product must be kept free of moisture. Keep container closed because the product absorbs moisture from the air over time. Moisture in the product causes it to produce CO2 gas which may cause pressure build-up inside a sealed container. Shelf Life: 1 year. Once opened, must be used right away. Lot numbers indicate date of manufacture are on the labels in YYYYMMDD format. **1.7.3** Replace material damaged by shipment, weather or job conditions.

1.8 Project Conditions

- 1.8.1 Assure Owner's material, equipment, and personal possessions are removed to Owner's satisfaction.
- **1.8.2** Sign removal exception list and retain record copy. List Owner's property to remain in place during preparation and installation of coating system.
- 1.8.3 Dew point temperature 5°C or 10°F below the substrate temperature. Clean, Dry, Tight.
- 1.8.4 Assure ventilation of enclosed spaces and illumination is adequate for installation. Submit plan if required.
- 1.8.5 Assure no personal property is within spray fly pattern during installation of spray components.

1.9 Scheduling

1.9.1 Maintain approved installation schedule. Notify Owner's Representative of changes to the Work.

PART 2 - PRODUCTS

2.1 Manufacturer: Castagra Products, Inc. 5605 Riggins Court, Suite 200 Reno, Nevada, USA 89502 1 (888) 388-2935

2.2. Materials (Physical Properties)

2.2.1 Ecodur 201: A two-component 100% solid modified urethane coating / lining. Certified NSF/ANSI-61 compliant by CSA INTERNATIONAL for use in potable water storage tanks. Install by plural component spray at 40 mils. This is recommended average minimum thickness.

Durability - ASTM C627 (HBT AGRA)	16,000 passes of an average sized car] [No Debonding or Deterioration Occurred]
Estimated Tensile Strength - ASTM D412 (HBT AGRA)	900 psi (6 MPa)
Pull-off Strength from Steel (Charter) -ASTM D4541-09 AT 23°C / 73°F	1000 psi with 95-100% cohesive
Knife Adhesion Test (Charter) -PDO SP-2095 App B.2 / ASTM D6677	0 mm (2 mm allowed) Rating 10 (ASTM D6677)
Estimated Elongation (HBT AGRA) - ASTM D412	20 - 100 % (Equipment typically set up to 20 %-40 %)
Flexibility (Charter) -CSA Z245.20-10 Section 12.11m @-30°C / -22°F Shoe Radius 95mm, Chord 152mm, Arc 178mm	>4.07 degree bend/PD
Chemical Resistance Test (Attached Cell Method) (Charter) (40% MEG & 60% Oilfield formation water) for 7 days @ 93°C/200°F	No defects. No blisters, cracks, delamination. No adhesion loss.
Electrical Impedance Spectroscopy (EIS) (Charter) ISO 16773-2; 2007 96 hours @ 23°C with 5% NaCl followed by 7 day attached cell method chemical test	Log Z value at 0.1 Hz: 9.19 ohms-cm2 before chemical test and 9.46 ohms-cm2 after chemical test - results higher than 9, indicating good barrier and corrosion protection properties that remained excellent after chemical resistance test.



Cathodic Disbondment - EN 10288 (Charter) 48 hours @	6mm (avg. of 6 tests), 7mm allowable for oil & gas
65°C / 149°F @ -1.5V in 3% NaCl electrolyte	12mm allowable for water
Abrasion Resistance (Polyhedron) ASTM 4060, CS-10,	25.7 mg loss
1000 Cycles, 500g load	
Crack Bridging (HBT AGRA)	1/16" (1.6mm)
Estimated Impact Resistance (IZOD) (HBT AGRA)	2 FT-LBSf/INCH (11 Kgf-mm/mm)
(DROPS SHARPLY AT -20°C) 2 FT-LBSf/INCH (11 Kgf-	
mm/mm)	
Hardness – Shore Durometer (HBT AGRA)	D 50+/-10
Heat Resistance – Continuous	200°F (93°C)
Minimum Service Temperature	-20 TO -40°F (-30 TO -40°C)
Maximum Service Temperature	200°F (93°C)
Water Absorption ASTM D570 (1993) (HBT AGRA), ASTM	0.3 % 30 g/m2 @ 85°C or 185°F - 30 days
D570-98 (2005) (Charter)	
Rapid Chloride Permeability (AGRA) ASTM C1202	17 (NIL) COULOMBS [After 6 Hours]
Tensile Bond Strength to Concrete (HBT AGRA) 5 Cycles	200 - 300 psi (1.5 - 2.0 MPa)
Freeze/Thaw & Water Immersion	
Coefficient of Slip Resistance (HBT AGRA) Rubber Test	0.92 / 0.95
Surface Wet/Dry Can/CGSB-75.1-M88	

Some Liquid (un-cured) Product Properties for Ecodur 201:

Mix Ratio by Weight 83 Parts Catalyst (Part A) 17 Parts Resin (Part B) (or 5:1 PBW)

Mix Ratio by Volume ***

4.3:1 CAT-Part A to RES-Part B

*** Volume measurements are subject to variations during mixing and stirring that might entrain air.

Pot Life 100 grams at 23°C (easily varied)	Less than 45 minutes				
Recommended Cure Cycle	36 hours at 23°C				
Mixed Viscosity at 23°C	2000 - 3000 CPS				
Resin Viscosity at 23°C	200 CPS				
Catalyst Viscosity at 23°C	6000 - 10000 CPS				

This information is from independently certified tests performed by HBT AGRA, Charter Coating Services, Polyhedron Laboratories and CSA International. Since conditions of use are beyond our control, we do not assume any liability except to replace that quantity, in containers, of the product which is defective and for which we are responsible.

2.3 Equipment

- 2.3.1 Provide spray equipment suitable for performance requirements of Ecodur 201 spray material.
- 2.3.2 Ensure daily maintenance conducted (Refer to daily maintenance worksheet)
- **2.3.3** Safety glasses and a respirator or a full face mask must be worn whenever working with any hazardous or high pressure equipment or products. Everyone must comply with OSHA regulations. No exceptions.
- **2.3.4** The user must review all product MSDS (supplied separately with Coating Materials) before using the Coating Materials.



All manufacturers' application and safety instructions must be strictly followed through all phases of the coating application. See Castagra Applicator Manual and PIDS Traffic Membrane for detailed application instructions.

2.4 Source Quality Control

2.4.1 List manufacturer's batch numbers for each unit of material used in Work.

PART 3 - EXECUTION

3.1 Examination

3.1.1 Assure Owner's property removals have been made prior to commencement of preparation and installation of coating.

3.2 Preparation

- **3.2.1** Perform a soluble salts test. Surface chlorides more than 10 ppm shall be deemed contaminated. Surface must be free of all containments.
- 3.2.2 Dew point temperature 5°C or 10°F below the substrate temperature.
- **3.2.3** Provide clean, sound and dry concrete surfaces. Free of any laitance. Free of any curing agents and sealers that have not been determined to be compatible with the coating material. Utilize appropriate controlled high pressure water cleaning or abrasive blasting to achieve a surface of NACE 6/SSPC SP 13. New concrete shall be cured a minimum of 28 days.
- **3.2.4** Fill bugholes prior to application of the coating system. For filling large holes or voids, simply trowel up to 2 inches thick of product into the holes/vids.
- 3.2.5 Key in necessary termination areas including penetrations to accept proper application of coating.

3.3 Installation

- 3.3.1 Spray coat of Ecodur 201 at 40 mils DFT nominal.
- **3.3.2** Spray additional material to achieve specified system thickness. Retouch as required (See Ecodur M-kit application instructions) product.
- 3.3.3 Minimize pinholing (see General pinhole tip sheet)

3.4 Field Quality Control

- 3.4.1 Maintain spray and other installation equipment in proper operating condition throughout installation.
- 3.4.2 Perform DTF film thickness tests.
- **3.4.3** Conduct Visual Inspection (pinholes, discoloration, delamination, blisters).
- **3.4.4** Conduct Spark Tester/Holiday Tester to verify quality of spray.
- **3.4.5** Conduct Ultra-violet light inspection to check for off-ratio and other defects. Use black light to check for and highlight visual defects. UV frequency range 365-400 nanometers. ASTM E2501 standard applies.
- 3.4.6 Complete Daily Coating Work Report log file.
- 3.4.7 Complete Post Spray Inspection Check sheet.
- **3.4.8** Provide free film cured samples for each spray shift for conformance and physical property testing. Hardness measurements Shore D 50 +/-10 (measured at room temp)
- 3.4.9 Retain records for quality assurance purposes.

3.5 Cleaning

- 3.5.1 Clean spills and over sprays as they occur.
- 3.5.2 Consult manufacturer's literature and MSDS sheets for proper cleaning materials and methods.
- 3.5.3 Clean site to Owner's satisfaction prior to final acceptance.

3.6 Testing

3.6.1 Conduct water testing if required.

3.7 Protection

General Reference Only



3.7.1 Protect installed work prior to acceptance by Owner.

3.8 Schedules

3.8.1 Submit maintenance schedule if required.

Appendix D

Geotechnical Investigation Report



2789 Riverside Parkway Grand Junction, Colorado 81501 Phone: 970-255-8005 Fax: 970-255-6818 Info@huddlestonberry.com

> March 12, 2019 Project#00208-0094

City of Grand Junction 333 West Avenue, Building C Grand Junction, Colorado 81501

Attention: Mr. Lee Cooper

Subject: Geotechnical Investigation

2019 Sewer Replacements Grand Junction, Colorado

Dear Mr. Cooper,

At your request, Huddleston-Berry Engineering and Testing, LLC (HBET) conducted a subsurface exploration for the 2019 Sewer Replacements project. The scope of work included conducting geotechnical borings at five locations in Grand Junction, Colorado. The boring locations are shown on the attached figures. In addition, typed boring logs are included in Appendix. A. The results of laboratory soil classification testing are included in Appendix B.

Boring B-1 was conducted on Sundra Avenue, between 29 and 29½ Roads. This boring encountered 4.0-inches of asphalt pavement above granular base course to a depth of 1.5 feet. Below the base course, brown, moist, medium stiff to very loose lean clay with layers of clayey sand extended to the bottom of the boring. Groundwater was not encountered in B-1 at the time of the investigation.

Boring B-2 was conducted on N. 1st Street, just south of Rood Avenue. This boring encountered 50-inches of asphalt pavement above brown, moist, stiff to soft lean clay with sand soils to the bottom of the boring. Groundwater was not encountered in B-2 at the time of the investigation.

Boring B-3 was conducted on the west side of a pond located in the Lakeside Subdivision. This boring encountered 1.0 foot of topsoil above gray, moist, soft to medium hard, moderately weathered shale bedrock to the bottom of the boring. Groundwater was not encountered in B-3 at the time of the investigation.

Boring B-4 was conducted on Formay Avenue, between 29 and 29½ Roads. This boring encountered 4.0-inches of asphalt pavement above brown, moist, medium stiff lean clay to the bottom of the boring. Groundwater was not encountered in B-4 at the time of the investigation.

Boring B-5 was conducted on Court Road, south of Walnut Avenue. This boring encountered 5.0-inches of asphalt pavement above granular base course to a depth of 1.0 foot. The base course was underlain by brown, moist, stiff to medium stiff sandy lean clay soils to the bottom of the boring. Groundwater was not encountered in B-5 at the time of the investigation.

2019 Sewer #00208-0094 03/12/19



The blow counts (N-values) of the native soils encountered in the borings ranged from 3 to 14 blows-perfoot. The moisture contents in the soils ranged from 6 to 22%. The N-values of the shale bedrock ranged from 34 to 40 blows-per-foot. The moisture content of the bedrock ranged from 11 to 12%.

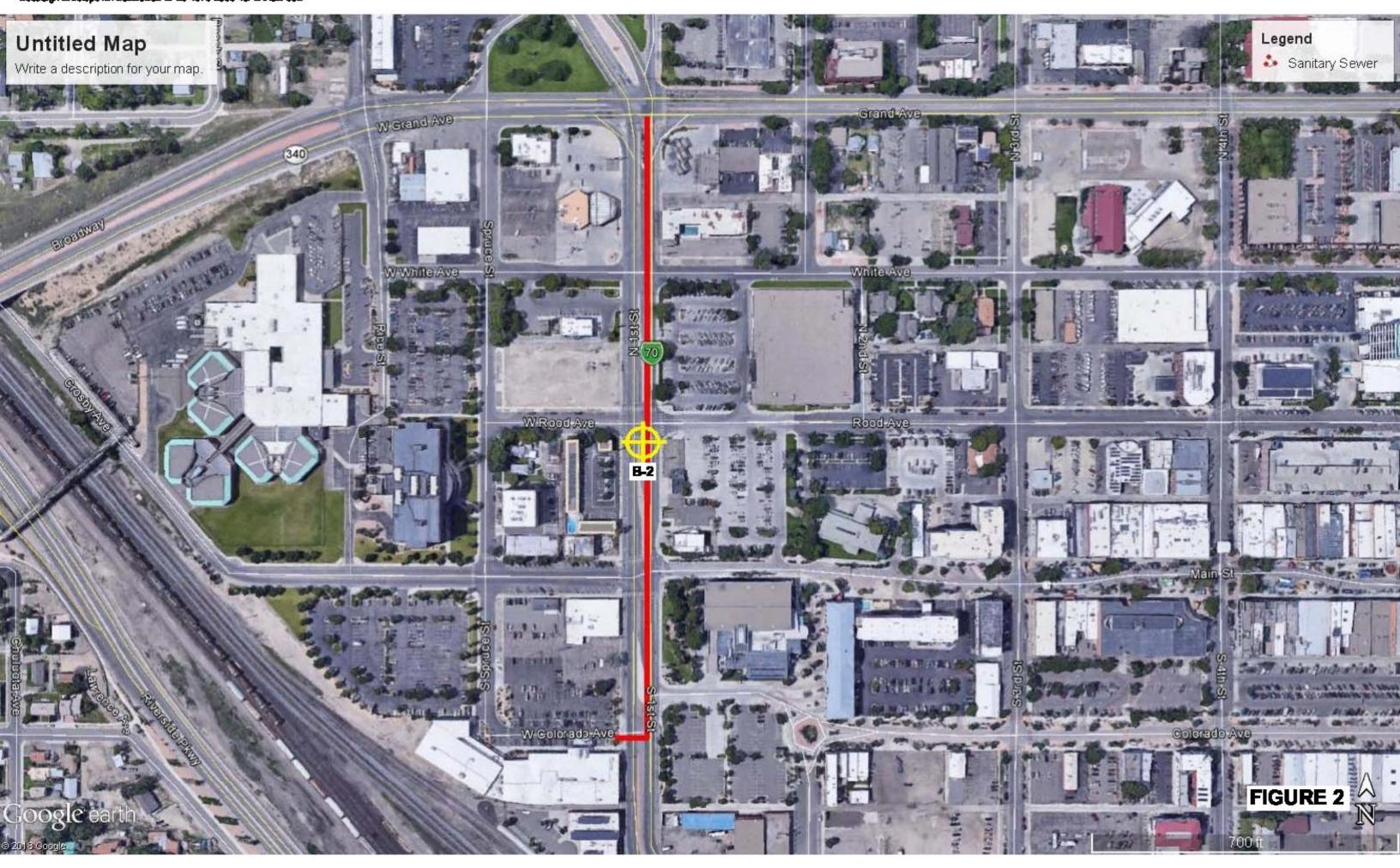
We are pleased to be of service to your project. Please contact us if you have any questions or comments regarding the contents of this report.

Respectfully Submitted:

Huddleston-Berry Engineering and Testing, LLC



Michael A. Berry, P.E. Vice President of Engineering





DocuSign Envelope ID: 2C2D5B32-BFB0-4870-B908-43F2AA92F832

GEOTECH BH COLUMNS 00208-0094 2019 SEWER.GPJ GINT US LAB.GDT 3/12/19

TESTATE TO	B SK	Huddleston-Berry Engineering & Testing, LLC 640 White Avenue, Unit B Grand Junction, CO 81501 970-255-8005 970-255-6818				ВО	RIN	IG N	NUN		R E	
CLIEN	Π Cit	y of Grand Junction PROJE	CT NAME	2019	Sewer Line							
PROJI	ECT N	JMBER <u>00208-0094</u> PROJE	CT LOCAT	ION _	Grand Junct	tion, Co	0					
DATE	STAR	TED <u>2/5/19</u> COMPLETED <u>2/5/19</u> GROUN						SIZE	4-inc	hes		
DRILL	ING C	ONTRACTOR S. McKracken GROUN	ID WATER	LEVE	LS:							
					L ING dry							
					ING dry							
NOTE	s		FTER DR									
DEPTH (ft)	GRAPHIC LOG	MATERIAL DESCRIPTION	SAMPLE TYPE NUMBER	RECOVERY % (RQD)	BLOW COUNTS (N VALUE)	POCKET PEN. (tsf)	DRY UNIT WT. (pcf)	MOISTURE CONTENT (%)	LIQUID	PLASTIC LIMIT		FINES CONTENT
0.0		ASPHALT										
		Lean CLAY with Sand (CL), brown, moist, stiff to soft	SS 1	89	5-4-5 (9)			19				
5.0					(6)							
7.5		***Lab Classified SS2	SS 2	100	2-1-2 (3)			18	26	16	10	77
12.5			ss 3	75	2-2-2-2 (4)			22				
10.0	/////	Bottom of hole at 15.0 feet.	1			1						

GEOTECH BH COLUMNS 00208-0094 2019 SEWER.GPJ GINT US LAB.GDT 3/12/19

12.5

SS

Bottom of hole at 14.0 feet.

100

16-23

11

DocuSign Envelope ID: 2C2D5B32-BFB0-4870-B908-43F2AA92F832

CLIENT City of Grand Junction

2/2019

2/2019

B-4, SS3

B-5, SS3

GRAIN SIZE

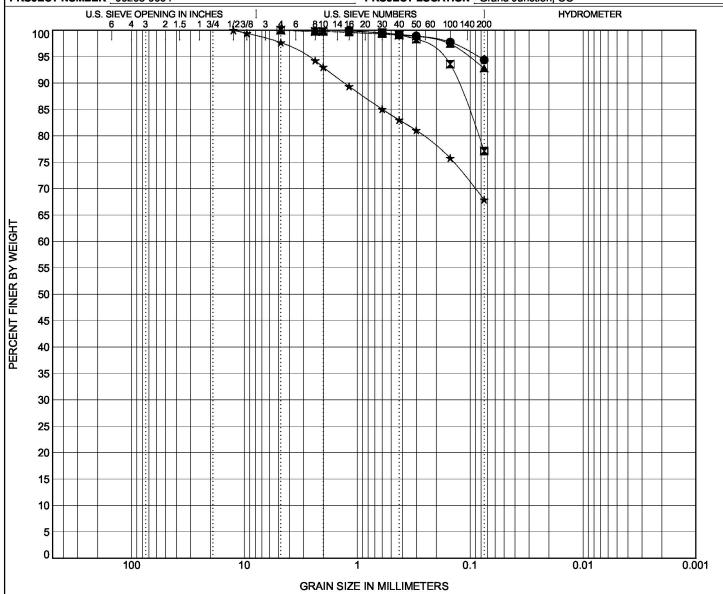
4.75

12.5

GRAIN SIZE DISTRIBUTION

PROJECT NAME 2019 Sewer Line

PROJECT NUMBER 00208-0094 PROJECT LOCATION Grand Junction, CO



CORRI ES	GRA	VEL		SAND		SILT OR CLAY
COBBLES	coarse	fine	coarse	medium	fine	SILT OR CLAY

띰			-				1							1
9	Spe	cimen Ider	ntification			LL	PL	PI	Сс	Cu				
SI	• E	3-1, SS3	2/2019			LEA	32	19	13					
	X E	3-2, SS2	2/2019		LE/	26	16	10						
2	▲ E	3-4, SS3	2/2019		LEAN CLAY(CL)						19	12		
ER.G	⋆ E	-5, SS3	2/2019		S	ANDY	LEAN CLAY	CL)		27	19	8		
SEW														
2019	Spe	cimen Ider	ntification	D100	D60		D30	D10	%Gravel	%Sand	i	%Silt	%(Clay
909	• E	3-1, SS3	2/2019	1.18					0.0	5.6		9	94.4	
0208-0094 2019 SEWER.GPJ GINT US LAB.GDT	X E	3-2, SS2	2/2019	4.75					0.0	22.9		7	77.1	

7.2

29.8

0.0

2.3

92.8

67.9

ATTERBERG LIMITS' RESULTS

PROJECT NAME 2019 Sewer Line

CLIENT City of Grand Junction **PROJECT NUMBER** 00208-0094 PROJECT LOCATION Grand Junction, CO 60 (CL) (CH) 50 L A S T 40 CITY 30 NDEX 20 10 CL-ML (ML)(MH) 20 40 60 80 100 LIQUID LIMIT PI #200 Specimen Identification LL PL Classification ● B-1, SS3 2/2019 32 19 13 LEAN CLAY(CL) 94 **▼** B-2, SS2 2/2019 26 16 10 **LEAN CLAY with SAND(CL)** B-3, SS2 2/2019 45 22 23 B-4, SS3 19 2/2019 31 12 93 LEAN CLAY(CL) B-5, SS3 2/2019 27 19 8 **SANDY LEAN CLAY(CL)** 3/6/19 ATTERBERG LIMITS 00208-0094 2019 SEWER.GPJ GINT US LAB.GDT

PROJECT NO. 902-F001639

CITY OF GRAND JUNCTION 2020 SEWER LINE REPLACEMENT PROJECT AUGUST 2020

1——COVER SHEET

2 STANDARD ABBREVIATIONS, LEGEND AND

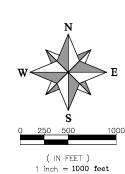
SYMBOLS

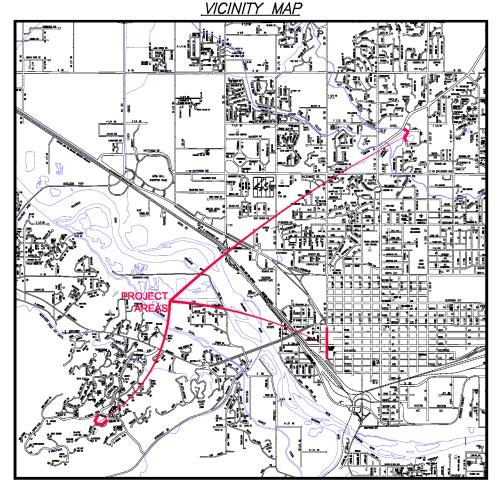
3 — SUMMARY OF APPROXIMATE QUANTITIES

4-7——1st STREET SEWER PLAN & PROFILE

8-9 —— SHADOW LAKE SEWER PLAN & PROFILE

10-11-LAKESIDE SEWER PLAN & PROFILE





			UTIL	JTIES AND AGENCIES	3			
AGENCY	NAME	POSITION	ROLE	MAILING ADDRESS	STREET ADDRESS	CITY, STATE	VOICE-WK	FAX
CITY OF GRAND JUNCTION	LEE COOPER	PROJECT ENGINEER	SANITARY SEWER	333 WEST AVE BLDG C	333 WEST AVE BLDG C	GRAND JCT., CO 81501	(970) 256-4155	(970) 256-4022
SPECTRUM	JEFF VALDEZ	MANAGER	CABLE TV	2502 FORESIGHT CIRCLE	2502 FORESIGHT CIRCLE	GRAND JCT., CO 81504	(970) 245-8750	(970) 245-6803
CENTURYLINK	CHRIS JOHNSON	ENGINEER	TELEPHONE	2524 BLICHMANN AVE	2524 BLICHMANN AVE	GRAND JCT., CO 81504	(970) 244-4311	(970) 240-4349
UTE WATER	JUSTIN BATES	SUPERVISOR	WATER	PO BOX 460	2190 H 1/4 RD	GRAND JCT., CO 81502	(970) 242-7491	(970) 242-9189
XCEL	STEVE PIBURN	UNIT MANAGER	ELECTRIC	2538 BLICHMANN AVE	2538 BLICHMANN AVE	GRAND JCT., CO 81506	(970) 244–2664	(970) 244-2664
XCEL	SARAH BARRICAU	UNIT MANAGER	GAS	2538 BLICHMANN AVE	2538 BLICHMANN AVE	GRAND JCT., CO 81506	(970) 244-2656	(970) 244-2656

Grand Junction

NOTE: NOTIFY AFFECTED UTILITY VENDOR 48 HOURS PRIOR TO EXCAVATIONS THAT WILL EXPOSE UTILITY LINES. THE COVER SHEET WILL HAVE A LISTING OF UTILITY VENDORS AND TELEPHONE NUMBERS.

O HEAT VERDORG AND TELEFRIORE NOMBE	
DESCRIPTION	DATE
REVISION A XXX REVISION A XXX REVISION A XXX	- 201X - 201X - 201X
REVISION A XXX	_ 201X

Public Works Engineering Division



	S
	2020
WING STATUS: PROGRESS	20
 ► FINAL CONSTRUCTION DRAWINGS △ ASBUILT 	NO
SIGNED BY:	JUNCTION
COOPER, PROJECT ENGINEER 2020	\leq
/IEWED BY:	\neg
	GRAND
COOPER, PROJECT ENGINEER 2020	₹
THORIZED FOR CONSTRUCTION	GR
DI KIM, CITY UTILITIES DIRECTOR 2020	F)
CEPTED AS CONSTRUCTED	Ţ

48885144510110	1505115		PROJECT NO. 902-F001639
ABBREVIATIONS AASHTO AMERICAN ASSOCIATION OF STATE HIGHWAY & TRANSPORTATION OFFICIALS	LEGEND		SYMBOLS
ABC AGGREGATE BASE COURSE AC ASBESTOS CEMENT AP ANGLE POINT	BSWMP DRAINAGE BASIN BOUNDARY	PROPOSED CONCRETE CURB AND GUTTER	BENCH MARK
AP ANGLE POINT ASB ANCHORED STRAW BALES	BSWMP ANCHORED STRAW BALES · ASB ASB ASB ASB ASB ASB ASB	PROPOSED CONCRETE	CATCH BASIN
ASB ANCHORED STRAW BALES ASP ALUMINIZED STEEL PIPE ASTM AMERICAN SOCIETY FOR TESTING MATERIALS AWWA AMERICAN WATER WORKS ASSOCIATION	BSWMP	CURB,GUTTER,& SIDEWALK	CLEAN OUT
BC BACK OF CURB BF BUTTERFLY VALVE	SILT FENCE · SF SF SF SF SF	PROPOSED CONCRETE	CURB STOP
BOW BACK OF WALK BCR BEGIN CURB RETURN	BUILDING	SIDEWALK	FIRE HYDRANT •
BOT BOTTOM BSWMP BETTER STORM WATER MANAGEMENT PRACTICES CH CHORD		PROPOSED "WET" UTILITIES (CONSTRUCTION NOTE WILL 8" PVC SANITARY SEWER	GUY WIRE ANCHOR →
CH CHORD CAP CORRUGATED ALUMINUM PIPE CDOT COLORADO DEPARTMENT OF TRANSPORTATION	CONCRETE CURB AND GUTTER 2' CURB AND GUTTER	INDICATE TYPE, SIZE, AND MATERIAL OF NEW MAIN)	HEADGATE III
CI CAST IRON C,G,& SW CURB, GUTTER & SIDEWALK	CONCRETE CURB,GUTTER,	,	IRRIGATION PUMP D MAILBOX
© CENTER LINE CL CLEAR	& SIDEWALK	ALL PROPOSED FEATURES NOT SHOWN IN LEGEND WILL BE SHOWN THE SAME AS THEIR EXISTING COUNTERPART, BUT	MANHOLE (ELECTRIC)
CMP CORRUGATED METAL PIPE CO CLEAN OUT COMB COMBINATION (AS IN STORM SEWER AND SANITARY SEWER)	CONCRETE DITCH	INDICATED BY BOLDER LINETYPE	
CONC CONCRETE CSM CITY SURVEY MONUMENT	CONCRETE SIDEWALK 4' SW	RAIL ROAD	MANHOLE (GAS)
CSP CORRUGATED STEEL PIPE. CU COPPER	18" RGP		MANHOLE (SANITARY/STORM) O
DI DUCTILE IRON DWY DRIVEWAY E ELECTRIC	CULVERT (RETAINING WALL	MANHOLE (TELEPHONE)
ECR END CURB RETURN EG EDGE OF GUTTER	EARTH DITCH EARTH EARTH		MANHOLE (TV)
EL ELEVATION EP EDGE OF PAVEMENT	There et 20115	STRIPING (CONTINUOUS WHITE)	MANHOLE (WATER)
EX EXISTING FB FULL BODY FACE FOR ALLED	EDGE OF GRAVEL	STRIPING (DASHED WHITE)	METER (GAS)
FC FACE OF CURB FG FINISHED GRADE F FLOW LINE	EDGE OF PAVEMENT	,	METER (WATER)
FL FLANGE FM FORCE MAIN	FENCE (BARBED WIRE)	STRIPING (CONTINUOUS YELLOW)	PEDESTAL (TELEPHONE) A
FO FIBER OPTICS FS FAR SIDE	\\	STRIPING (DASHED YELLOW)YELLOW	PEDESTAL (TV) Δ^{TV}
FTG FOOTING G GAS GB GRADE BREAK	FENCE (CHAIN LINK) * *	4570	PROPERTY PIN •
GM GAS METER	FENCE (IRON) ***	TOP OF SLOPE	PULL BOX
HBP HOT BITUMINOUS PAVEMENT HDPE HIGH DENSITY POLYETHYLENE	WALLEY (by LOWE)	CONTOUR LINES (SHOWN BETWEEN TOP & TOE)	REDUCER FITTING ■
INV INVERT IRR IRRIGATION L LENGTH OF ARC	FENCE (PLASTIC) × ×	4570	SIGN OR POST (SIGN TYPE NOTED)
LC LONG CHORD LF LINEAR FEET	FENCE	10E 01 SE01 E	SPRINKLER HEAD ●
LL LONG ARC LS SHORT ARC LT LEFT	(TEMPORAR) CONSTRUCTION)	TRAFFIC DETECTOR LOOP	STREET LIGHT 0.0
MB MAILBOX	FENCE (WOOD) ***	LITHLY LIME (ADDINAME)	SURVEY MONUMENT (CITY)
MCSM MESA COUNTY SURVEY MONUMENT MH MANHOLE MJ MECHANICAL JOINT	FENCE (WOVEN WIRE)	(THIS CASE A WATER LINE)	SURVEY MONUMENT (TYPE NOTED) MCSM
100 1001 10010		UTILITY LINE (CABLE TV)	TEST HOLE ■TH #1
NÎC NOT IN CONTRACT NOP NO ONE PERSON	GUARD RAIL		TRAFFIC PAINT MARKING
NRCP NON-REINFORMATIONRCED CONCRETE PIPE NS NEAR SIDE NTS NOT TO SCALE		UTILITY LINE (ELECTRIC) ————————————————————————————————————	TRAFFIC SIGNAL POLE AND MAST ARM
OHP OVERHEAD POWER OHT OVERHEAD TELEPHONE	HATCHING: INDICATES ASPHALT REMOVAL	UTILITY LINE (FIBER OPTIC)	UTILITY POLE -O-
PC POINT OF CURVATURE PCC POINT OF COMPOUND CURVATURE		UTILITY LINE (GAS) — c 11/4" MW c —	VALVE (GAS)
PE POLYETHYLENE PERF PERFORATED PI POINT OF INTERSECTION	HATCHING:	UTILITY CONS)	VALVE (IRRIGATION)
PIP PLASTIC IRRIGATION PIPE	HATCHING: INDICATES CONCRETE REMOVAL	UTILITY LINE (HIGH VOLTAGE OVERHEAD POWER)	VALVE (WATER)
POC POINT ON CURVE POT POINT ON TANGENT PR PROPOSED		UTILITY LINE	VEGETATION (HEDGE OR BUSH)
PR PROPOSED PRC POINT OF REVERSE CURVATURE PT POINT OF TANGENCY	HATCHING: + + + + + + + + + + + + + + + + + + +	(OVERHEAD POWER) ————————————————————————————————————	VEGETATION (TREE STUMP)
PVC POLYVINYL CHLORIDE R RADIUS RCP REINFORMATIONRCED CONCRETE PIPE	INDICATES STAGING AREA	UTILITY LINE (OVERHEAD TELEPHONE)	VEGETATION (TREE) (CALIPER SIZE NOTED)
REQ'D REQUIRED RG RESTRAINED GLANDS	LINE (CENTER OF CENTERINE	UTILITY LINE	WATER HYDRANT
RL LONG RADIUS ROW RIGHT OF WAY	IMPROVEMENTS	(SANITARY SEWER)	WEIR MEIR
RP RADIUS POINT RR RAIL ROAD RS SHORT RADIUS	LINE (CITY LIMITS) CITY LIMITS	UTILITY LINE (SANITARY SEWER FORCE MAIN)	YARD LIGHT *
RT RICHT S SLOPE	LINE (CONTROL) — CONTROL LINE	UTILITY LINE	
SAN SANITARY SC SHORT CHORD	((SANITARY SEWER SERVICE)	
SAN SANITARY SC SHORT CHORD SCD STANDARD CONTRACT DOCUMENTS SCH SCHEDULE SF SILT FENCE	LINE (EASEMENT)	UTILITY LINE (STORM SEWER)	
SF SILI FERVE SL SECTION LINE SSRB STANDARD SPECIFICATIONS FOR ROAD & BRIDGE CONSTRUCTION	LINE MONUMENT/SECTION LINE	UTILITY LINE (STORM SEWER, PERFORATED) — 6" PERF	
SSUU STANDARD SPECIFICATIONS FOR CONSTRUCTION OF UNDERGROUND UTILITIES STA STATION	(MONUMENT/SECTION)	UTILITY LINE	NORTH ARROW:
STL STEEL STM STORM T TELEPHONE	LINE (PROPERTY)	(STORM/SANITARY SEWER ———————————————————————————————————	N A
TAN LENGTH OF TANGENT TC TOP OF CURB	LINE (RIGHT OF WAY)	UTILITY LINE (TELEPHONE)	BAR SCALE:
TH TEST HOLE TV TELEVISION	MATCH LINE MATCH LINE SEE SHEET NO ?	•	0 5 10 20
(TYP) TYPICAL UU UNDERGROUND UTILITIES VC VERTICAL CURVE		UTILITY LINE (WATER)	W BE
VC VERTICAL CURVE VCP VITRIFIED CLAY PIPE VPC VERTICAL POINT OF CURVATURE	PIPE (IRRIGATION)		(IN FEET) 1 inch = 20 feet
VPCC VERTICAL POINT OF COMPOUND CURVATURE VPRC VERTICAL POINT OF REVERSE CURVATURE	PIPE (SIPHON)		y S
VPI VERTICAL POINT OF INTERSECTION VPT VERTICAL POINT OF TANGENCY W WATER			
W WALEN △ DELTA ANGLE			
DESCRIPTION DATE DRAWN BY JCS DATE 4-	-02 SCALES: PLAN & PROFILE CITY OF	DIDITO WODE	CITY OF GRAND JUNCTION
REVISION A DESIGNED BY DATE	SCALES: PLAN & PROFILE Grand Junc	tion PUBLIC WORKS	STANDARD ABBREVIATIONS, LEGEND, 2
REVISION △ — CHECKED BY DATE REVISION △ — APPROVED BY DATE		ENGINEERING DIVISION	AND SYMBOLS

PROJECT NO. 902-F001639

Bid Schedule: 2020 Sewer Line Replacement Project									Bid Schedule: 2020 Sewer Line Replacement Project				
em lo	CBOT,	Des cription	Quantity	Units	Unit Price	Total Price	Item No.	CDOT,	Des cription	Quantity	Units	Unit Price	Total Pr
1	108.2	4" Sever Pipe Service (SDR-35 PVC) (Includes cost of connection to the existing sewer service line) (Shadow Lake)	30.	Lin. Ft.	s	s	21	108.5	Manhole Protective Coating (Castagra Ecodur 201 Coating or Approved Equal) (Coating only applies to 1st Street	107.	Vert. Ft.	s :	š
2	108.2	6" Gravity Sewer Pipe (SDR-35 PVC)	117.	Lin, Ft.	s	8			Sewer Manholes)				
		(1st Street) (Includes cost of connection to the existing sewer pipe and Type A Bedding and Hounching Material and Bedkill of Trench with Class 3. Imported Trench Backill Material)					22	108.7	Granular Stabilization Material (Type B) (Grus had Rock) (18° Thick Min.) (Includes haul and disposal of unsuitable exconsited material) (Assumed Unit Weight = 138 lbs/t ³)	350.	Ton	s (<u> </u>
3	108.2	8" Gravity Sever Pipe (SDR-35 PVC) (1st Street) (Includes cost of connection to the existing sever pipe and Type A Bedding and	400.	Lin. Ft.	s	s	23	201	Clearing and Grubbing (Shadow Lake Sewer)	1,	Lump Sum	s	3
		Haunching Material and Backfill of Trench with Class 3 Imported Trench Backfill Material)					24	202	Abandon Pipe (Abandon pipe by plugging ends with concrete)	25.	Each	s :	s
4	108.2	10" Gravity Sewer Pipe (SDR-35 PVC) (1st Street Only) (Includes Type A Bedding and Haunching Material and Backfill of Trench with Class 3 Imported Trench	910.	Lin. Ft.	s	S	25	202	Abandon Manhole (Remove cone section, ring & cover, and fill remaining barrel's ections with flow-fill material) Abandon Existing Water Valve Box	3.	Each Each	3	3
5	108.2	Backfill Material) 10" Gravity Sewer Pipe (Certa-Flo Pipe)	245.	Lin. Ft.	s	s			(Close valve, remove top half of existing valve box, fill cavity to finished subgrade with flow-fill material) (1st Street)				
		(Certa-Flo PVC Gravity Sewer Pipe) (SDR-21) (ASTM D-2241) (20-ft Joints) (Joint Type: Certa-Lok Restrained Joint Integral Bell) (Includes all necessary					27	202	Removal of Existing Pipe (Size & type as shown on plans)	993.	Lin. Ft.	s :	3
		Pipe-Bursting Installation Equipment) (1st Street Pipe-Bursting)					28	202	Removal of As phalt Mat (Full Depth)	1,100.	Sq. Yd.	s :	s
8	108.2	24" Gravity Sewer Pipe (SDR-35 PVC) (ASTM F-879, PS 48) (1st Street)	10.	Lin. Ft.	s	3	29	202	Removal of As phalt Mat (Planing) (2" Thick for T-Top Section)	870.	Sq. Yd.	s ;	8
		(AS IN FORM, PS 40) (ISTS treet) (Includes cost of connection to the existing sewer pipe and Type A Bedding and Haunching Material and Backfill of Trench with Class 3 Imported Trench Backfill Material)					30	202	Removal of Concrete (Includes, but not limited to, curb, gutter, sidewalk, driveway, slabs, V-pens, curb ramps, intersection corners, aprons, landscape borders, and concrete walls)	53.	Sq. Yd.	s (s
7	108.2	27" Gravity Sewer Pipe (SDR-36 PVC) (ASTM F-679, PS 46) (1st Street)	12.	Lin. Ft.	s	s	31	202	Removal of Sod	42.	Sq. Ft.	s :	s
		(No list Pore), Policy (Includes cost of connection to the existing sewer pipe and Type A Bedding and Haunching Material and Backfill of Trench with Class 3 Imported Trench					32	202	Removal of Manhole (Price to include plugging existing abandoned pipes and removal and disposal of concrete sections)	10.	Each	s :	S
3	108.2	Backfill Material) 8" Gravity Sewer Pipe (SDR-35 PVC) (Shadow Lake) (Includes cost of connection to the existing sewer pipe and Type A	274.	Lin. Ft.	s	s	33	203	Disposal of Radioactive Material (Dispose at City Shops, 333 West Ave.) (If necessary) (Potenital for Mill Tailings in 1st Street)	500.	Cu Yd.	8	3
		Bedding and Haunching Material and Backfill of Trench with Native Materials					34	208	Structure Backfill (Flow-Fill)	100.	Cu. Yd.	s	s
Э	108.2	meeting 103-16 Earth Backfill Materials) 10" Gravity Sewer Pipe (SDR-36 PVC) (Shadow Lake) (Includes cost of connection to the existing sewer pipe and Type A	216.	Lin. Ft.	s	s	35	208	Storm Drain Inlet Protection (Silt-Sack Style or A proved Equal) (Includes Meintenance & Removal of Debris & Removal of Inlet Protection)	6.	Each	s:	š
		Bedding and Haunching Material and Backfill of Trench with Native Materials meeting 103.16 Earth Backfill Materials)					36	208	Temporary Earth Berm (Shadow Lake Sewer)	443.	Lin. Ft	s :	3
10	108.2	Imported Trench Backfill (Class 3)	1,400.	Ton	s	s	37	208	Concrete Was hout Facility	1.	Lump Sum	s :	s
1		(Includes hauf and disposal of unsuitable excavated material) (Assumed material unit weight = 133 lbs/ft ³) 8" Cap (PVC) (Gasketed)	1.	Esch	s	3	38	210	Res et Lands cape Ground Cover (Match in Kind) (Contractor's hall remove ground cover and underlying weed barrier as needed and stock pile materials. Contractor shall reset these materials and oroxide	32.	Sq. Ft.	\$:	
		(Includes 4-ft long 4"x4" wood post per City Std. Detail SS-06)					39	210	additional materials as needed) Reset/Repair Sprinkler System	1.	Lump Sum	s :	s
2	108.3	10" x 4" Sewer Service Tap (Full Body Wye w/ Street 45-deg.) (Includes full body wye, and all fittings required	1.	Each	s	s	40	210	(Complete in Place) (1st Street) Res et Irrigation Pipe (Shadow Lake)	1.	Lump Sum	s	3
		to align and connect into the existing sewer service pipe at the locations shown on the plans) (See City Std. Detail SS-08)							(PVC Irrigation Pipe) (The City believes 4-inch dis. Irrigation pipe was laid above or near the existing sewer line requiring relocation between stations 4+00 to 4+75)				
13	108.3	10" 45-degree Elbow (GxG) (1st Street Drop Manhole)	1.	Esch	s	S			(Includes pipe, fittings, equipment, materials, and labor to relocate irrigation pipe)				
4	108.3	10" x 10" Wye Fitting (Full Body Wye) (GxGxG) (1st Street Drop Manhole)	1.	Each	s	3	41	212	Re-Sod Area as Shown (1st Street) (Includes 6" Thick Imported Tops oil placed	42.	Sq. Ft.	s	s
5	108.5	Sanitary Sewer Basic Manhole (48" LD.) (Includes connection of adjacent sewer line, forming inverts and adjusting to	11.	Each	s	s	42	304	prior to sod placement) Aggregate Base Course (Class 6) (4" thick) (Shadow Lake Surface Treatment)	640.	Sq. Yd.	s :	s
в	108.5	final grade. (See City Std. Detail SS-02) Sanitary Sewer Basic Manhole	1.	Each	s	s	43	304	Aggregate Base Course (Class 6) (8" thick)	45.	Sq Yd	s:	3
		(60" I.D.) (Includes connection of adjacent sewer line, forming inverts and adjusting to final grade. (See City Std. Detail SS-02)					44	304	Aggregate Base Course (Class 6) (15" thick)	715.	Sq. Yd.	s	5
7	108.5	Sanitary Sewer Basic Drop Manhole (80" I.D.) (Includes connection of adjacent sewer line, forming inverts and adjusting to final grade. (See City Std. Detail SS-02)	4.	Each	s	s	45	401	Cold Mix Asphalt (Temporary Patching) (3" Thick) (To be used on 1st Street as deemed necessary by Project Engineer)	250.	Sq. Yd.	s:	s
8	108.5	Manhole Barrel Section (D>6') (48" I.D.)	48.	Vert. Ft.	s	s	48	401	Hot Bituminous Pavement (Patching) (2" Thick) (Grading SX, PG 64-22) (GYR.=75) (One 2" Top Mat) (T-Top)	1,350.	Sq. Yd.	s	3
19		Manhole Barrel Section (D>5') (60" LD.) Connect to Existing Manhole (6" pipe)	21.	Vert. Ft. Each	s	s	47	401	Hct Bituminous Pavement (Patching) (4" Thick) (Grading SX, PG 64-22)	1,100.	Sq. Yd.	s :	\$
		(Manhole D2-261-269 in alley north of White Ave.)			i —				(GYR,=75) (Two 2" Lifts)				

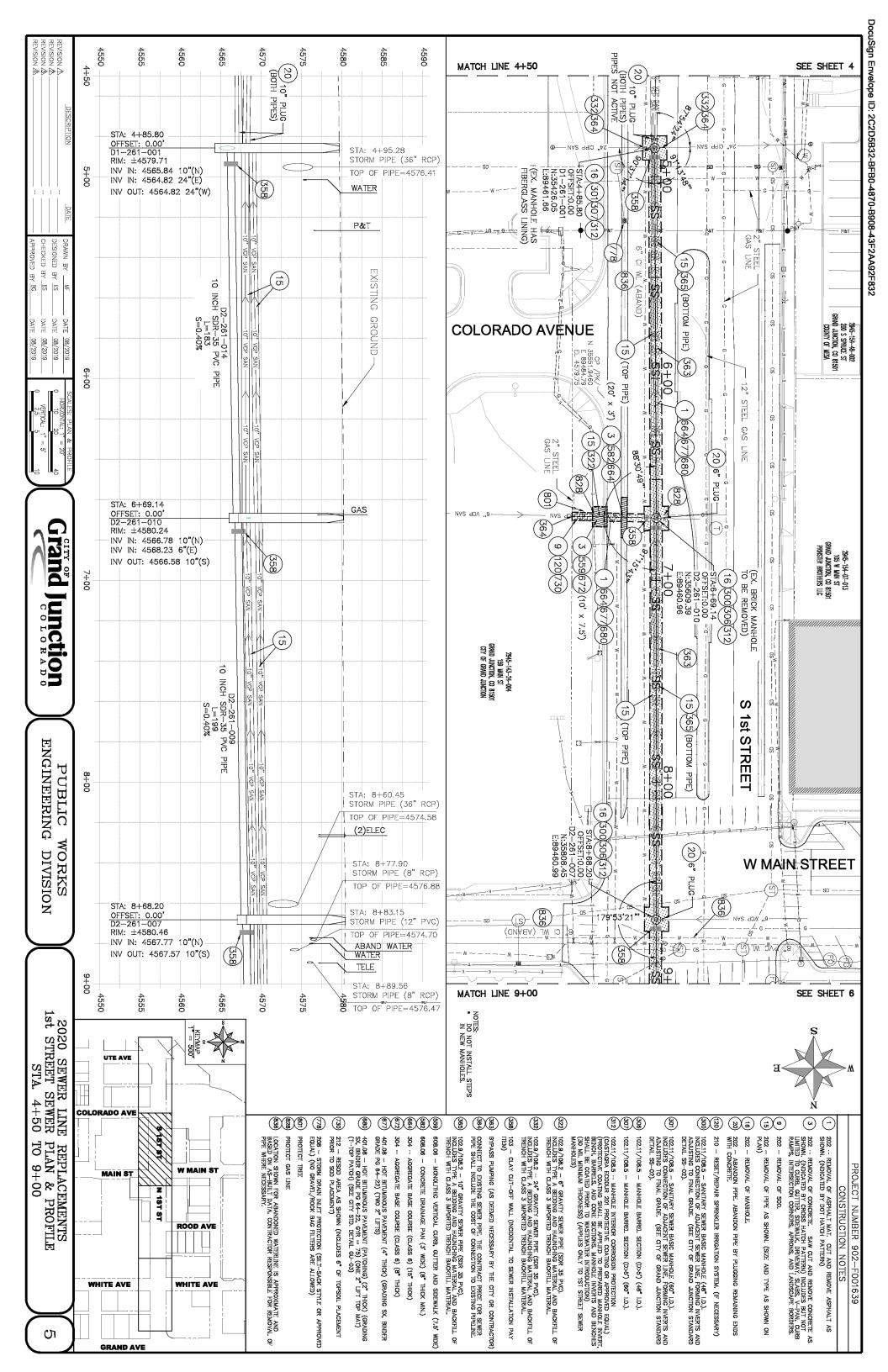
	nt Project	olaceme	ine Rep	Bid Schedule: 2020 Sewer L		
Total P	Unit Price	Units	Quantity	Des cription	CDOT, City Ref.	Item No.
s	s	Gallon	355.	Emuls ified Asphalt (Tack Cost)	407	48
3	\$	Sq. Ft.	120.	Concrete Drainage Pan (3' Wide) (Match in Kind)	608	49
s	s	Sq. Yd.	8.	Monolithic Vertical Curb, Gutter, and Sidewalk (7.5-ft wide)	608	50
s	s	Sq. Yd.	9.	Monolithic Vertical Curb, Gutter, and Sidewalk (8-ft wide)	608	51
s	s	Sq. Yd.	22.	Concrete Driveway Section and Gutter (8" Thick) (CDOT Class D, 4600 ps i Mix at 28-days)	608	52
s	s	Each	1.	Cap Top Half of Sewer Pipe in Concrete per City Std. Detail GU-04 (20' long) (If necessary)	608	53
s	S	Lin. Ft.	200.	Concrete Barrier (Temporary) (Sewer Tench Protection along 1st Street) (Contractor shall provide and move barricades with the installation of the sewer line)	614	54
8	s	Each	2.	Portable Sanitary Facility	620	55
\$	8	Lump Sum	1.	Construction Surveying (Includes As-Built Drawings) (1st Street & Shadow Lake Only)	825	58
3	s	Lump Sum	1.	Mobilization (1st Street & Shadow Lake Only)	626	57
s	s	Lin. Ft.	125.	Pavement Marking Paint (Water Based) (Single White Line) (Match Existing) (Pufferbelly Restaurant Parking Lot)	627	58
s	s	Lin. Ft.	1,260.	Pavement Marking Paint (Water Based) (Dashed White Line Marking) (1st Street) (Match Existing Dashed Lines)	627	59
s	s	Sq. Ft.	162.	Preformed Thermoplastic Pavement Marking (Walk-Stop Line) (1st Street Intersections)	627	60
s	s	Lump Sum	1.	Traffic Control Plan	630	61
s	s	Lump Sum	1.	Traffic Control (Complete in Place)	630	62
s	s	Hour	1,500.	Flagging	630	63
s	s	Lump Sum	1.	Bypass Sewage Pumping (As deemed necessary by City or Contractor)	Pump	64
				Lakeside Sewer Replacement Bid Items: (Bid Items below pertain only to the Lakeside Sewer Replacement Only)		66
3	8	Lin. Ft.	50.	4" Sewer Pipe Service (SDR-35 PVC) (Includes cost of connection to the existing sewer service line)	108.2	67
s	s	Lin. Ft.	12.	6" Gravity Sever Pipe (SDR-35 PVC) (Includes cost of connection to the existing sever pipe and/or manhole) (Use MaxAdaptor Coupling for pipe connection or approved equal)	108.2	68
\$	s	Lin. Ft.	810.	8" Gravity Sewer Pipe (SDR-35 PVC) (Includes cost of connection to the existing sewer pipe and/or markole) (Use MaxAdaptor Coupling for pipe connection or approved equal)	108.2	69
s	s	Lin. Ft.	15.	24" Storm Drain Pipe (CMP)	108.2	70
3	\$	Ton	300:	Imported Trench Back fill (Class 3) (Includes hauf and disposal of unsuitable excavated material) (Assumed material unit weight = 133 lbs/ft ²)	108.2	71
					108.3	72
s	\$	Each	1.	8" x 4" Sewer Service Tap (Full Body Wye) (Includes Wye and all fittings required to align and connect the sewer service pipe to the sewer tap)		
ss	s	Each Each		(Full Body Wye) (Includes Wye and all fittings required to align and connect the sewer service	108.3	73
				(Full Body Wye) (Includes Wye and all fittings required to align and connect the sewer service pipe to the sewer tap) 8"x 6" Sewer Service Tap (Full Body Wye) (Includes Wye and all fittings required to elign and connect the sewer service		73 74
s	S	Each	1.	(Full Boy Wye) (includes Wye and all fitting required to align and connect the sewer's evide pipe to the sewer tap). 8" x 0" Sewer Service Tap. (Full Body Wye) (includes Wye and all fittings required to align and connect the sewer's evide pipe to the sewer tap). 0" 45 Seagree Elbow (Gr.G.).	108.3	
ss_	s	Each Each	1.	(Full Boy Wye) (Includes Wye and all fittings required to align and connect the sewer's evice pipe to the sewer tap) 8" x 8" Sewer Service Tap (Full Boy Wye) (Includes Wye and all fittings required to sligh and connect the sewer service pipe to the sewer tap) ("45 Segree Elibon (CxO) ("48 is ide Sewer Dop Manhole) 6" x 6" Wye Fitting (Full Body Wye)	108.3	74

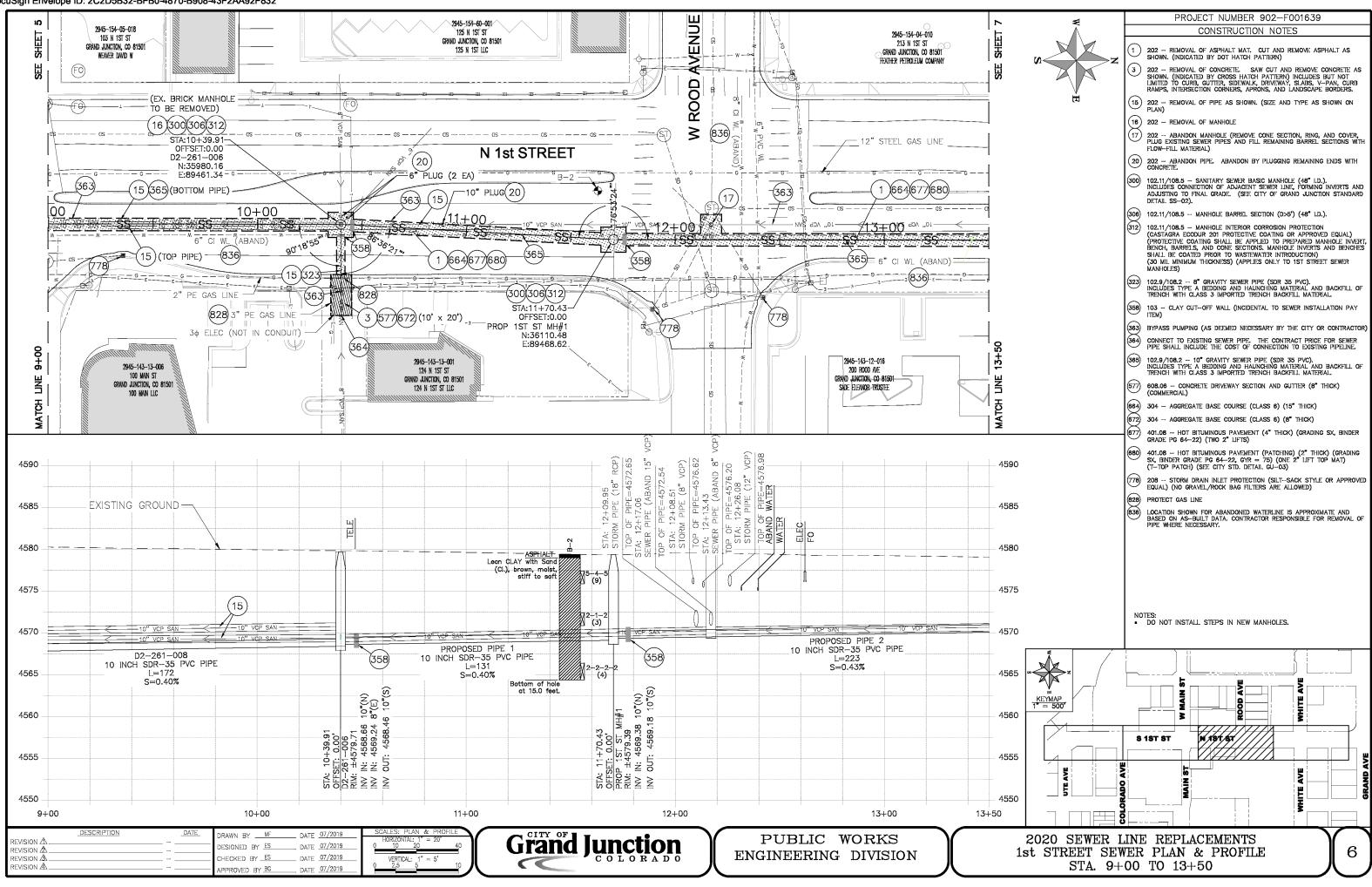
No.	CDOT, City Ref.	Description	Quantity	Units	Unit Price	Total F
73	108.3	8" x 6" Sewer Service Tap (Full Body Wye) (Includes Wye and all fittings required to align and connect the sewer service pipe to the sewer tap)	1.	Each	s	\$
74	108.3	6" 45-degree Elbow (GxG) (Lakes ide Sewer Drop Manholes)	1.	Each	s	S
75	108.3	6" x 6" Wye Fitting (Full Body Wye) (GxGxG) (Lakeside Sewer Drop Manholes)	1.	Each	s	S
76	108.3	8" 45-degree Elbow (GxG) (Lakes ide Sewer Drop Manholes)	2	Each	s	S
77	108.3	8" x 8" Wye Fitting (Full Body Wye) (GxGxG) (Lakeside Sewer Drop Manholes)	2.	Each	s	s
78	108.3	Install 2-way Sewer Service Cleanout and Ring and Cover (Cestings Inc. CO-8030-Cl or Approved Equal) (Indudes concrete collar in unpaved areas per City Std. Detail SS-07)	2.	Each	s	\$
79	108.5	Sanitary Sewer Basic Manhole (48° LD.) (Includes connection of adjacent sewer line, forming inverts and adjusting to final grade. (See City Std. Detail SS-02)	3.	Each	s	s
80	108.5	Sanitary Sewer Basic Drop Manhole (48" LD.) (Includes connection of adjacent sewer line, forming inverts and adjusting to final grade. (See City Std. Detail SS-02)	2.	Each	s	3
81	108.5	Manhole Barrel Section (D>5") (48" I.D.)	9.	Vert. Ft.	s	3
82	108.7	Granular Stabilization Material (Type B) (Crus hed Rock) (18" Thick Min.) (Includes heul and disposal of unsuitable excessed material) (Assumed Unit Weight = 138 lbs/k²)	150.	Ton	s	5
83	202	Abandon Pipe (Abandon pipe by plugging ends with concrete)	6.	Each	s	S
84	202	Abandon Manhole (Remove cone section, ring & cover, and fill remaining barrel's ections with flow-fill material)	1.	Each	s	S
85	202	Removal of Existing Pipe (Size & type as shown on plans)	144.	Lin. Ft.	\$	5
86	202	Removal of As phalt Mat (Full Depth)	46.	Sq. Yd.	\$	\$
87	202	Removal of Asphalt Mat (Planing) (2" Thick for T-Top Section)	20.	Sq. Yd.	s	s
88	202	Removal of Concrete (Includes, but not limited to, curb, gutter, sidewalk, driveway, slabs, V-pans, curb ramps, intersection corners, aprons, landscape borders, and concrete wells)	1,080.	Sq. Ft.	S	3
89	202	Removal of Sod	630.	Sq. Ft.	s	s
90	202	Removal of Tree (Size as shown on Plans)	3.	Each	s	8
91	202	Removal of Shrub/Bus h	5.	Each	s	s
92	202	Removal of Tree Stump	2.	Each	8	8
93	202	Removal of Manhole (Price to include plugging existing abandoned pipes and removal and disposal of concrete sections)	4.	Each	s	s
94	206	Structure Back fill (Flow-Fill)	16.	Cu. Yd.	s	S
95	208	Storm Drain Inlet Protection (Silt-Seck Style or Approved Equal) (Includes Maintenance & Removal of Debris, & Removal of Inlet Protection)	2.	Each	s	s
96	208	Concrete Was hout Facility	1.	Lump Sum	s	3
97	210	Res et/Repair Sprinkler System (Complete in Place) (Lakes ide Park Area)	1.	Lump Sum	s	\$
98	210	Res et Sign	1.	Each	s	8
99	212	Re-Sod Area as Shown (Includes 6" Thick Imported Tops oil placed prior to sod placement)	630.	Sq. Ft.	s	S
100	304	Aggregate Base Course (Class 6) (4" thick) (Lakeside Surface Treatment)	200.	Sq. Yd.	s	s

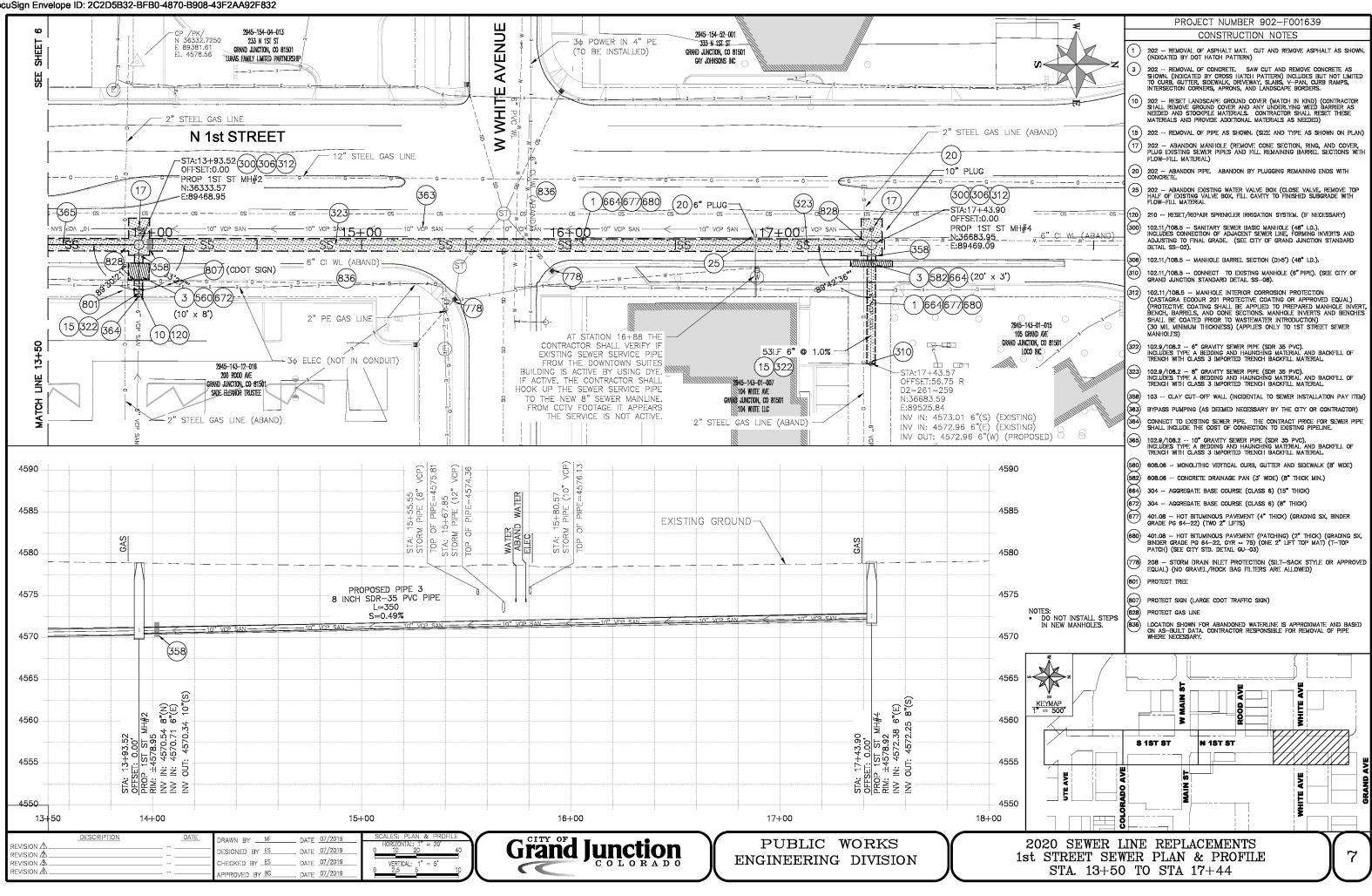
		Bid Schedule: 2020 Sewer I	ine Re	placeme	ent Project	
Item No.	CDOT, City Ref.	Des cription	Quantity	Units	Unit Price	Total Pric
101	304	Aggregate Base Course (Class 6) (8" thick) (Basketball Court)	93.	Sq. Yd.	s	s
102	304	Aggregate Base Course (Class 6) (15" thick) (Lakeside Court)	44.	Sq. Yd.	3	\$
103	401	Cold Mix Asphalt (Temporary Patching) (3" Thick) (To be used on Lakes ide Court)	44.	Sq. Yd.	s	s
104	401	Hot Bituminous Pavement (Patching) (2" Thick) (Grading SX PG 64-22) (GYR.=76) (One 2" Top Mat) (T-Top)	20.	Sq. Yd.	s	s
105	401	Hot Bituminous Pavement (Patching) (3" Thick) (Grading SX PG 64-22) (GYR.=75) (One 3" Lift)	44.	Sq. Yd.	s	S
108	407	Emulsified Asphalt (Tack Coat)		Gallon		
107	608	Concrete Pavement (Basketball Court) (6" Thick) (Class D., 4500 ps l Mix at 28-days) (Includes: #6 tele-bars at 12" C.C. s pacing) (Joints shall be sealed with an approved joint sealant) (See Cây Std. Detail C-32 for concrete patch details)	93.	Sq. Yd.	s	s
108	608	Monolithic Vertical Curb, Gutter, and Sidewalk (6.5-ft wide)	24.	Sq. Yd.	s	s
109	620	Portable Sanitary Facility	1.	Each	s	s
110	625	Construction Surveying (Includes As-Built Drawings) (Lakes ide Sewer Only)	1.	Lump Sum	s	S
111	626	Mobilization (Lakes ide Sewer Only)	1.	Lump Sum	s	s
112	630	Traffic Control Plan (Lakes ide Sewer Only)	1.	Lump Sum	s	s
113	630	Traffic Control (Complete in Place) (Lak as ide Sewer Only)	1.	Lump Sum	s	s
114	Pump	Bypess Sewage Pumping (As deemed necessary by City or Contractor)	1.	Lump Sum	3	3
MCR		Minor Contract Revisions			5.5%	\$ 75,000.0
			Bi	d Amount:	\$	

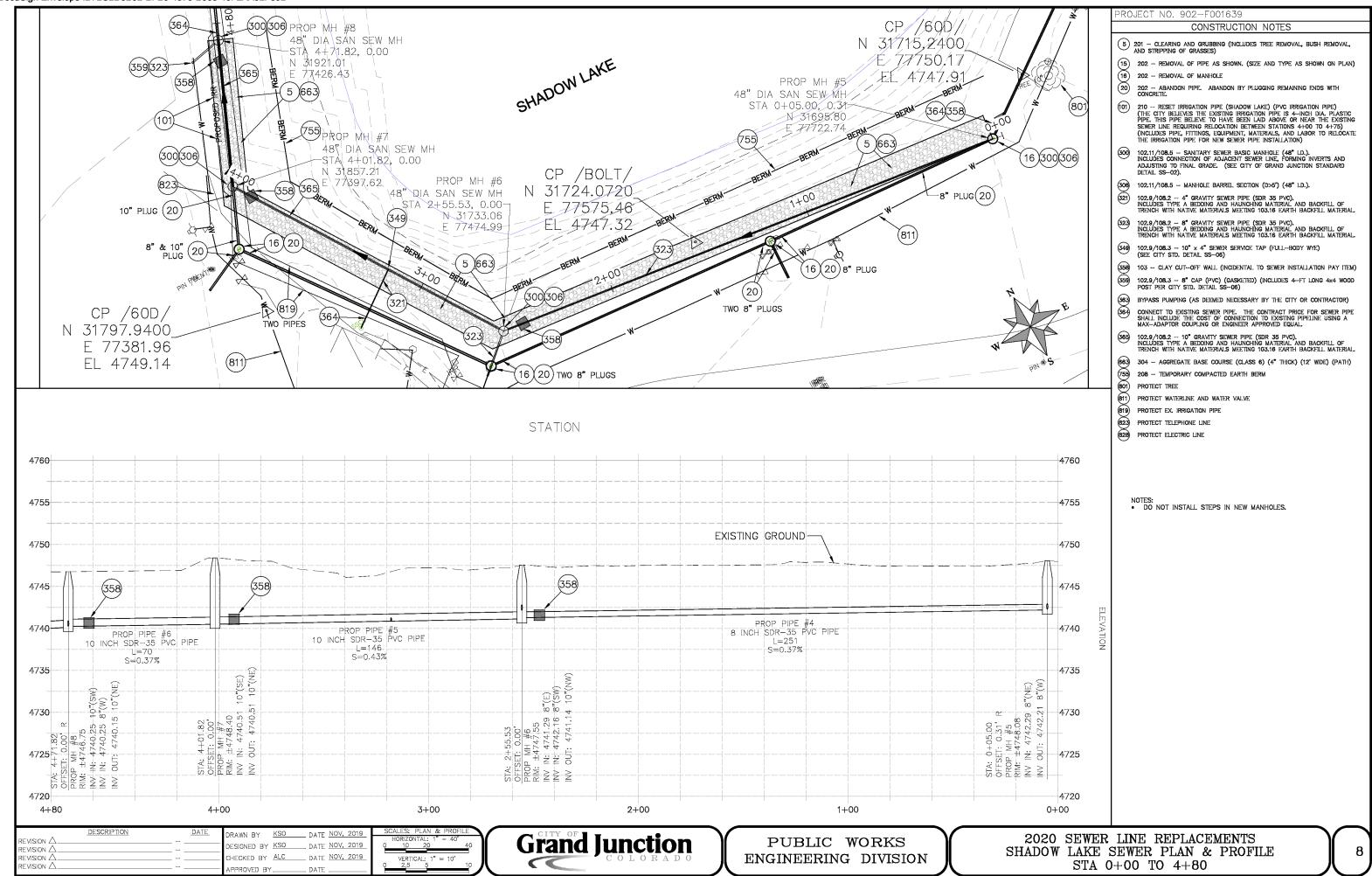
DESCRIPTION	DATE	DRAWN BY	XXX	DATE	201X	
NE VISION ZI		DESIGNED BY	XXX	DATE	201X	ĺ
REVISION A		DESIGNED DI	,,,,,	DATE	2017	i
KE VISION ZA		CHECKED BY	XXX	DATE	201X	
REVISION \triangle		APPROVED BY	XXX	DATE	201X	ĺ

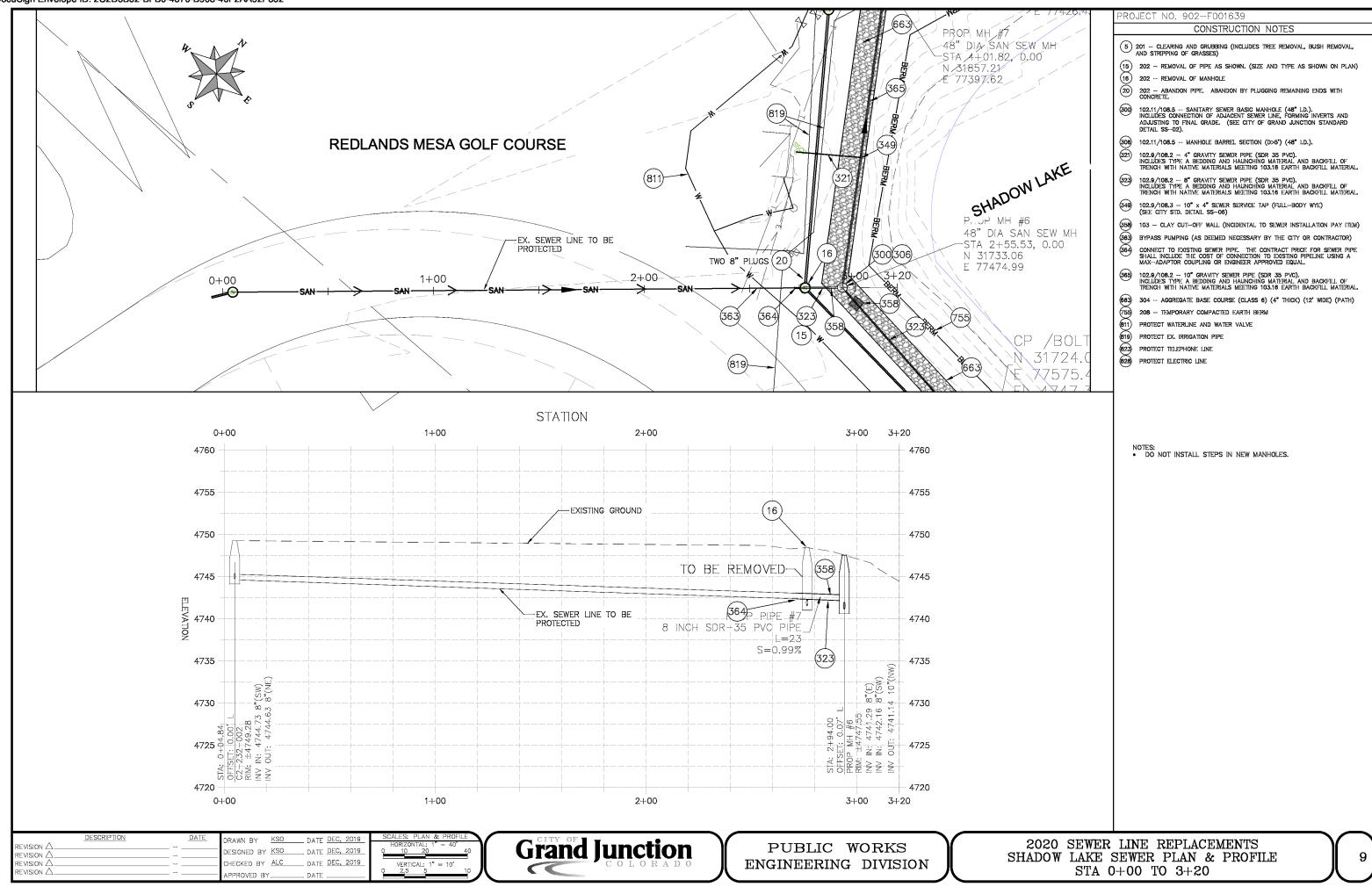












REVISION riangle

REVISION 🛆

VISION A

ESIGNED BY ALC

CHECKED BY ALC

PROVED BY ALC

DATE 2020

DATE 2020

__ DATE <u>2020</u>

VERTICAL: 2.5

2020 SEWER LINE REPLACEMENTS PUBLIC WORKS LAKESIDE SEWER PLAN & PROFILE ENGINEERING DIVISION STA 2+42 TO STA 4+50

7+00

4640

REVISION 🛆

REVISION riangle

REVISION 🛆

VISION A

4+50

5+00

6+00

DATE 2020

DATE 2020

__ DATE <u>2020</u>

HECKED BY ALC

PROVED BY ALC

Grand Junction

PUBLIC WORKS
ENGINEERING DIVISION

2020 SEWER LINE REPLACEMENTS
LAKESIDE SEWER PLAN & PROFILE
STA 4+50 TO STA 8+52

8+00

4640

9+00

(833) PROTECT CONCRETE RETAINING WALL



Purchasing Division

ADDENDUM NO. 1

DATE: August 20, 2020

FROM: City of Grand Junction Purchasing Division

TO: All Offerors

RE: 2020 Sewer Line Replacement Project IFB-4821-20-DH

Offerors responding to the above referenced solicitation are hereby instructed that the requirements have been clarified, modified, superseded and supplemented as to this date as hereinafter described.

Please make note of the following clarifications:

- 1. Q. Will the City of Grand Junction be considering directional drilling as a means of installation for the upcoming sewer replacement project?
 - A. Directional drilling will not be accepted as a means of installing new sewer pipe on this project.
- 2. Q. Will the City of Grand Junction approve Madewell products as an approved equal for the use in protective manhole coatings for the 2020 Sewer Line Replacement Project? Madewell products submitted consist of Mainstay ML-72 Sprayable Microsilica Restoration Mortar, Mainstay DS-5 FS Ultra Fast Set High Build Epoxy Coating, and Mainstay DS-5 High Build Epoxy Coating.
 - A. <u>Mainstay ML-72 Sprayable Microsilica Restoration Mortar:</u> This product is not approved for this City sewer project because this project is not restoring the interior surfaces of sewer manholes.

Mainstay DS-5 FS Ultra Fast Set High Build Epoxy Coating: This epoxy product is approved as an equal and is authorized to be used for the Protective Manhole Coatings pay item. The minimum dry film thickness (DFT) for this epoxy coating shall be 40 mils. A City requirement for using this DS-5 FS epoxy product is the application of the Madewell 927 Penetrating Epoxy Primer/Sealer to the interior concrete surfaces of each manhole prior to the application of the DS-5 FS epoxy coating. The minimum applied thickness for the 927 penetrating primer shall be between 6 to 12 mils.

<u>Mainstay DS-5 High Build Epoxy Coating:</u> This epoxy product is approved as an equal and is authorized to be used for the Protective Manhole Coatings pay item. The minimum dry film thickness (DFT) for this epoxy coating shall be 40 mils. A City requirement for using

this DS-5 epoxy product is the application of the Madewell 927 Penetrating Epoxy Primer/Sealer to the interior concrete surfaces of each manhole prior to the application of the DS-5 epoxy coating. The minimum applied thickness for the 927 penetrating primer shall be between 6 to 12 mils.

The original solicitation for the project noted above is amended as noted.

All other conditions of subject remain the same.

Respectfully,

Duane Hoff Jr., Senior Buyer City of Grand Junction, Colorado



Purchasing Division

ADDENDUM NO. 2

DATE: August 26, 2020

FROM: City of Grand Junction Purchasing Division

TO: All Offerors

RE: 2020 Sewer Line Replacement Project

IFB-4821-20-DH

Offerors responding to the above referenced solicitation are hereby instructed that the requirements have been clarified, modified, superseded and supplemented as to this date as hereinafter described.

Please make note of the following clarifications:

- 1. Q. Does the prime contractor awarded the 2020 Sewer Project need to be prequalified as a prime contractor with CDOT? Or is it enough to be registered to work in CDOT right of way?
 - A. Since the Contractor will be working for the City of Grand Junction, the Contractor completing the work must be registered with CDOT to work within CDOT right-of-way. Prequalification as a CDOT prime contractor is not required.
- 2. Q. IFB document states that the Owner is exempt of State and Federal taxes. Does the contractor need to include the City's and County's taxes in the bid since the work is within these limits?
 - A. The Contractor completing this sewer Project will be exempt from City and County taxes. The Project Engineer and/or the City Buyer can provide a tax-exempt certificate if necessary.
- 3. Q. Can you provide the locations of the existing manholes both upstream and downstream for existing sewers which need bypass pumping?
 - A. The City GIS Utility map provides the locations of upstream and downstream sewer manholes. The City GIS map is available at www.gicity.org. It's the Contractor's responsibility to determine the best means and methods for bypassing the wastewater flows.
- 4. Q. Can you provide flows for the existing sewers?

- A. The City doesn't have flow records or has recently had flow measuring equipment installed in these sewer lines. Determination of sewer flows will ultimately be the Contractor's responsibility or their bypass pumping subcontractor for determining what the flows are and what size pumps will be needed. The City's Project Engineer did a best guess estimate on the flows in the sewer lines along 1st Street only. These flow estimates were taken at about 9:00 am on a weekday. The sewer flows in the existing 27-inch sewer pipe near the Pufferbelly Restaurant (Manhole station 0+75.57) were estimated at about 1 cfs (450 gpm). The sewer flows in the existing 24-inch sewer pipe near Two River's Convention Center (Manhole station 4+85.80) has the highest flows. The flow in the 24-inch pipe is estimated at about 3 cfs (1,350 gpm). The sewer flows in the existing 8-inch laterals coming from the east of 1st Street had minimal flows. The flows in these existing 8-inch pipes are probably around 0.25 cfs (115 gpm).
- 5. Q. Bid items 2, 3, 4, 6, and 7 calls for the Backfill of trench with Class 3 imported backfill material. Bid item 10 is for 1,400 tons of imported trench backfill Class 3. Please confirm that bid items 2, 3, 4, 6, and 7 does not require to provide Class 3 backfill material as this material is covered on bid item 10.
 - A. The following Bid Items: 2, 3, 4, 6, and 7 include trench backfill with Class 3 Imported Trench Backfill Material. The Bidder's shall include the cost for backfilling with Class 3 Imported Trench Backfill Material in their Lineal Foot unit price for these sewer pipe pay items.
 - Bid Item 10 is for Imported Trench Backfill Material needed for backfill around the new sewer manholes in 1st Street, as well as, any Trench Backfill Material needed for backfill at the Shadow Lake sewer replacement.
- Q. Please advise on where we should anticipate the use of Bid Item 22 for the Type B granular stabilization material. Contractors will need this info in order to calculate the haul routes accordingly.
 - A. The City does not have specific locations highlighted in the Construction Plans that will require Type B Granular Stabilization material. The use of Type B Granular Stabilization material is typically decided in the field once the Project Engineer and Contractor see how firm the native soil subgrade is. If the native soil subgrade is soft and there's concerns the Contractor may have a hard time maintaining pipe grade due to the soft subgrade soils, then the City will authorize and pay for the use of Type B Granular Stabilization material. Typically, the City will start with having the Contractor over-excavate and place about 18-inches of Type B material in the trench bottom to firm up the subgrade, so the Contractor has a better working platform for pipe installation.
- 7. Q. Can a new line item be added for an alternate to bid item 5 (Pipe Bursting)? This line item would be for CIPP on the existing 10" line, which only appears to be taking in an 8" like coming from the east. This would allow a contractor to select either one of the methods, which would result on savings and a safer project.
 - A. No, at this point the City is going to stay with pipe-bursting this section of sewer pipe.

- 8. Q. Drawing Sheet 7 has a verification and hook up note at Sta 16+88. With this being an unknown, can a bid item be added for this?
 - A. If this sewer service is discovered to be active, the City will issue a Work Change Request for the Contractor to provide a price to hook up this sewer service. The City strongly believes the sewer service for this 104 White Ave. property connects into the existing sewer manhole in the alley at Station 17+43, however, verification is needed.
- 9. Q. Can the MH inverts be pre-cast or do they need to be cast in place after the MH is installed?
 - A. The new manhole inverts need to be pre-cast inverts from the factory.
- 10.Q. Bid Item 25 for abandoning MH calls to fill it with flow-fill material. Is this flow-fill material the one covered on bid item 34? Same question for bid items at Lakeside sewer.
 - A. Bid Item #25 has been changed to a different line item description. Please see updated Bid Schedule attached to this Addendum. To answer this question though, the wording of Bid Item #84 has been updated for the Lakeside sewer so it's more clear that the flow-fill material for abandoning the manhole is included in Pay Item #84..
 - Bid Item #34, Structure Backfill (Flow-Fill), is typically used for special backfilling situations where flow-fill will work the best for backfilling the trench or around a structure.
- 11.Q. Can the MH base itself be cast in place?
 - A. For this project, all manhole bases shall be pre-cast units.
- 12.Q. Does the proposed Castagra coating need to be installed on the flow line or just in the areas where the sewer flow is not present?
 - A. The Manhole Protective Coating shall be applied to the manhole flow-line areas, benches and interior walls of the new 1st Street sewer manholes.
- 13.Q. On the Lakeside Sewer it states to protect retaining wall. Please let the contractor know how deep this wall is from existing ground and what type of footer does the wall have in order to plan accordingly for shoring requirements?
 - A. This concrete retaining wall is on a spread footer foundation. The City has no construction plans for this retaining wall. The City did dig and expose the outside edge of the spread footer and took survey shots. The top of the spread footer is about 2-3 below the existing ground surface and the spread footer extends about 1-2 feet out from the vertical face of the retaining wall.
- 14.Q. Sheet 11 (Lakeside) on the drawings call for note 807 on the top view. However, it is not showing on the actual notes. Please provide the description of Note 807.
 - A. Construction note #807 is for Protecting the existing sign. See updated Sheet 11 in the updated construction plans attached to this Addendum #2.

- 15.Q. Sheet 10 & 11 (Lakeside) shows Note 120 to repair sprinkler irrigation system. Please provide layout of what is out there or provide more info on what should be expected to be encountered?
 - A. These are private irrigation systems and the City has no as-built drawings and/or records that show the alignment of the irrigation pipes and sprinkler head locations. The City expects that the Contractor will encounter either PVC or HDPE sprinkler pipe at a depth of 8-inches to 24-inches. The size of the irrigation pipe is unknown and could vary in size from ¾" dia. pipe up to 2" dia. pipe. From the City's site survey, the existing sprinkler head locations are shown where the City Surveyor saw them or found them. The City doesn't guarantee that all sprinkler heads were located during the site survey. The City Inspector and Contractor will need to work together on locating all sprinkler heads and sprinkler pipes that get removed and/or damaged so they can be fixed and/or replaced with equal or better-quality products that are existing.
- 16.Q. Sheet 11 (Lakeside) Note 217 calls for a 24" CMP Storm Drain. Is this to replace the existing pipe? This pipe goes from the Lake Lenore into the existing canal and it seems to be running at full capacity. Is there a time frame when this flow will be reduced or a way to reduce the flow into this pipe? Will bypass be needed?
 - A. The City anticipates that when irrigation water is turned off in the Grand Junction area the flow through this culvert will be dry. Irrigation water is typically turned off at the end of October. Since the Lakeside sewer replacement is to start after the completion of 1st Street and Shadow Lake sewer the City anticipates this culvert will be dry. If there is still a small amount of flow going through the culvert later in the year, the Contractor can potentially sandbag upstream of the culvert to stop flows from getting to the culvert.
- 17.Q. Can 10" DR 18 pipe be used as an alternative to 10" SDR-26 for pipe bursting?
 - A. Certa-Flo PVC gravity sewer pipe isn't available in SDR-18. The City found a discrepancy between the construction plans and the bid schedule. Certa-Flo PVC SDR-21 ASTM D-2241 gravity sewer pipe shall be used for the pipe-bursting. The updated construction plans attached correct construction note #34 to show SDR-21 pipe.
- 18.Q. Note 312 on the drawings call for 30 mil Minimum thickness on the MH coating. Bid item 21 calls for 40 mils thickness. Which one is correct?
 - A. The correct dry film thickness for the Manhole Protective Coating line item is 40 mils minimum. The updated construction plans attached correct construction note #312 to show 40 mils thickness.
- 19.Q. Can we do milling/planning for line item #28 and item #86 for full depth asphalt removal? If milling is allowed, can we dump those millings from full depth asphalt removal at the City shops?
 - A. Yes, the Contractor could complete full-depth asphalt milling if they chose, and yes the City would allow the Contractor to dispose of the asphalt millings at the City's stockpile for asphalt millings. The City's asphalt millings stockpile is now located north of the City Cemetery in Orchard Mesa. The address for the cemetery is 2620 Legacy Way.

- 20.Q. Sheet 10, at Sta: 2+42.86, the plan view calls for 323, 364 in the North East direction. However, we could not find an existing pipe flowing through the NE direction. Can you please clarify as to what is to be required at that location?
 - A. There is an existing 8-inch sewer pipe coming from the NE that will need to be extended to the new sewer manhole at Station 2+99.80. The City verified this pipe on 8/25/2020.
- 21.Q. Just got this from the manufacturer in regards to the Certaflow pipe: Currently have no 20-ft sticks in stock. Will not run more until they receive enough PO's, so lead time is TBD. 10-ft sticks are currently in stock. Will you accept 10-ft sticks for this project? Bid schedule states 20-ft sticks.
 - A. The City will accept 10-ft long sticks of Certa-Flo SDR-21 PVC pipe if 20-ft sticks of pipe are not available when the time comes for ordering the pipe.
- 22.Q. Page 4 Connect to existing 27" VCP (x2), what kind of coupling is wanted since the MAX adapter coupling is not made in that size...regular Fernco, RC Fernco? Also, is there any way to verify the O.D. of existing VCP, to ensure proper size range of coupling is ordered?
 - A. Due to the outside diameter differences between vitrified clay pipe and PVC sewer pipe, the City recommends using regular Fernco rubber couplings. The Contractor will be required to pour a concrete collar around the Fernco coupling to provide pipe support prior to backfilling pipes. There's no way for the City to determine the exact O.D. of the existing 27" VCP sewer pipe. From the EBAA Iron Pipe O.D. Chart, which is available on the internet, the O.D. of 27" clay pipe can be either 31" or 32.13".
- 23.Q. Page 5 Connect to existing 24" CIPP (x2), what kind of coupling is wanted since the MAX adapter coupling is not made in that size...regular Fernco, RC? Also, is there any way to verify the O.D. of the existing CIPP to ensure proper size range of coupling is ordered?
 - A. Due to the outside diameter differences between vitrified clay pipe and PVC sewer pipe, the City recommends using regular Fernco rubber couplings. The Contractor will be required to pour a concrete collar around the Fernco coupling to provide pipe support prior to backfilling pipes. There's no way for the City to determine the exact O.D. of the existing 24" VCP sewer pipe that has an interior CIPP lining. From the EBAA Iron Pipe O.D. Chart, which is available on the internet, the O.D. of 24" clay pipe can be either 27.5" or 29.84".
- 24. Q. On all of the other connections to existing pipes are the Max adapters preferred or required?
 - A. Max adapter couplings or an approved equal coupling can be used for connections into existing sewer pipe.

- 25. An updated Bid Schedule is attached to this Addendum #2. A couple concrete pay item units were changed to Square Yard units for consistency with other concrete line items. A pay item for abandoning the existing sewer pipes in 1st Street using Cellular Grout or an approved equal flowable grout has been added.
- 26. Addendum #2 includes updated construction plans. Updates include correcting typos in the construction notes and including Cellular Grout in 1st Street for abandoning pipes, and additional manhole removals on 1st Street instead of abandoning manholes.

The original solicitation for the project noted above is amended as noted.

All other conditions of subject remain the same.

Respectfully,

Duane Hoff Jr., Senior Buyer City of Grand Junction, Colorado

		Addella	ıuııı π z			
Item No.	CDOT, City Ref.	Description	Quantity	Units	Unit Price	e Total Price
1	108.2	4" Sewer Pipe Service (SDR-35 PVC) (Includes cost of connection to the existing sewer service line) (Shadow Lake)	30.	Lin. Ft.	\$	\$
2	108.2	6" Gravity Sewer Pipe (SDR-35 PVC) (1st Street) (Includes cost of connection to the existing sewer pipe and Type A Bedding and Haunching Material and Backfill of Trench with Class 3 Imported Trench Backfill Material)	117.	Lin. Ft.	\$	\$
3	108.2	8" Gravity Sewer Pipe (SDR-35 PVC) (1st Street) (Includes cost of connection to the existing sewer pipe and Type A Bedding and Haunching Material and Backfill of Trench with Class 3 Imported Trench Backfill Material)	400.	Lin. Ft.	\$	\$
4	108.2	10" Gravity Sewer Pipe (SDR-35 PVC) (1st Street Only) (Includes Type A Bedding and Haunching Material and Backfill of Trench with Class 3 Imported Trench Backfill Material)	910.	Lin. Ft.	\$	\$
5	108.2	10" Gravity Sewer Pipe (Certa-Flo Pipe) (Certa-Flo PVC Gravity Sewer Pipe) (SDR-21) (ASTM D-2241) (20-ft Joints) (Joint Type: Certa-Lok Restrained Joint Integral Bell) (Includes all necessary Pipe-Bursting Installation Equipment) (1st Street Pipe-Bursting)	245.	Lin. Ft.	\$	\$
6	108.2	24" Gravity Sewer Pipe (SDR-35 PVC) (ASTM F-679, PS 46) (1st Street) (Includes cost of connection to the existing sewer pipe and Type A Bedding and Haunching Material and Backfill of Trench with Class 3 Imported Trench Backfill Material)	10.	Lin. Ft.	\$	\$
7	108.2	27" Gravity Sewer Pipe (SDR-35 PVC) (ASTM F-679, PS 46) (1st Street) (Includes cost of connection to the existing sewer pipe and Type A Bedding and Haunching Material and Backfill of Trench with Class 3 Imported Trench Backfill Material)	12.	Lin. Ft.	\$	\$

		Addend	ıuııı πZ	1		
Item No.	CDOT, City Ref.	Description	Quantity	Units	Unit Price	Total Price
8	108.2	8" Gravity Sewer Pipe (SDR-35 PVC) (Shadow Lake) (Includes cost of connection to the existing sewer pipe and Type A Bedding and Haunching Material and Backfill of Trench with Native Materials meeting 103.16 Earth Backfill Materials)	274.	Lin. Ft.	\$\$_	
9	108.2	10" Gravity Sewer Pipe (SDR-35 PVC) (Shadow Lake) (Includes cost of connection to the existing sewer pipe and Type A Bedding and Haunching Material and Backfill of Trench with Native Materials meeting 103.16 Earth Backfill Materials)	216.	Lin. Ft.	\$\$	
10	108.2	Imported Trench Backfill (Class 3) (Includes haul and disposal of unsuitable excavated material) (Assumed material unit weight = 133 lbs/ft³)	1,400.	Ton	\$\$_	
11	108.3	8" Cap (PVC) (Gasketed) (Includes 4-ft long 4"x4" wood post per City Std. Detail SS-06)	1.	Each	\$\$_	
12	108.3	10" x 4" Sewer Service Tap (Full Body Wye w/ Street 45-deg.) (Includes full body wye, and all fittings required to align and connect into the existing sewer service pipe at the locations shown on the plans) (See City Std. Detail SS-06)	1.	Each	\$\$	
13	108.3	10" 45-degree Elbow (GxG) (1st Street Drop Manhole)	1.	Each	\$\$_	
14	108.3	10" x 10" Wye Fitting (Full Body Wye) (GxGxG) (1st Street Drop Manhole)	1.	Each	\$\$_	
15	108.5	Sanitary Sewer Basic Manhole (48" I.D.) (Includes connection of adjacent sewer line, forming inverts and adjusting to final grade. (See City Std. Detail SS-02)	11.	Each	\$\$_	
16	108.5	Sanitary Sewer Basic Manhole (60" I.D.) (Includes connection of adjacent sewer line, forming inverts and adjusting to final grade. (See City Std. Detail SS-02)	1.	Each	\$\$_	
17	108.5	Sanitary Sewer Basic Drop Manhole (60" I.D.) (Includes connection of adjacent sewer line, forming inverts and adjusting to final grade. (See City Std. Detail SS-02)	1.	Each	\$\$_	
18	108.5	Manhole Barrel Section (D>5') (48" I.D.)	48.	Vert. Ft.	\$\$	
		BF-2 (2 of	9)			

		Addend	idiii #2			
Item No.	CDOT, City Ref.	Description	Quantity	Units	Unit Pric	e Total Price
19	108.5	Manhole Barrel Section (D>5') (60" I.D.)	21.	Vert. Ft.	\$	\$
20	108.5	Connect to Existing Manhole (6" pipe) (Manhole D2-261-259 in alley north of White Ave.)	1.	Each	\$	\$
21	108.5	Manhole Protective Coating (Castagra Ecodur 201 Coating or Approved Equal) (Coating only applies to 1st Street Sewer Manholes) (40 mils Thickness, min.)	107.	Vert. Ft.	\$	\$
22	108.7	Granular Stabilization Material (Type B) (Crushed Rock) (18" Thick Min.) (Includes haul and disposal of unsuitable excavated material) (Assumed Unit Weight = 138 lbs/ft ³)	350.	Ton	\$. \$
23	201	Clearing and Grubbing (Shadow Lake Sewer)	1.	Lump Sum	\$. \$
24	202	Abandon Pipe (Abandon pipe by plugging ends with concrete)	25.	Each	\$	\$
25	202	Abandon Existing Sewer Pipe (Use Cellular Grout or and approved equal flowable grout for abandoning the old sewer lines in 1st Street) (500 psi @ 28 Day Compressive Strength)	1,300.	Lin. Ft.	\$. \$
26	202	Abandon Existing Water Valve Box (Close valve, remove top half of existing valve box, fill cavity to finished subgrade with flow-fill material) (1st Street)	1.	Each	\$	\$
27	202	Removal of Existing Pipe (Size & type as shown on plans)	993.	Lin. Ft.	\$	\$
28	202	Removal of Asphalt Mat (Full Depth)	1,100.	Sq. Yd.	\$	\$
29	202	Removal of Asphalt Mat (Planing) (2" Thick for T-Top Section)	670.	Sq. Yd.	\$	\$
30	202	Removal of Concrete (Includes, but not limited to, curb, gutter, sidewalk, driveway, slabs, V-pans, curb ramps, intersection corners, aprons, landscape borders, and concrete walls)	52 .	Sq. Yd.	\$. \$
31	202	Removal of Sod	42.	Sq. Ft.	\$	\$

		Addend	Juiii #Z			
Item No.	CDOT, City Ref.	Description	Quantity	Units	Unit Price	Total Price
32	202	Removal of Manhole (Price to include plugging existing abandoned pipes and removal and disposal of concrete sections)	13.	Each	\$ \$	
33	203	Disposal of Radioactive Material (Dispose at City Shops, 333 West Ave.) (If necessary) (Potenital for Mill Tailings in 1st Street)	500.	Cu. Yd.	\$ \$	
34	206	Structure Backfill (Flow-Fill)	100.	Cu. Yd.	\$ \$	
35	208	Storm Drain Inlet Protection (Silt-Sack Style or Approved Equal) (Includes Maintenance & Removal of Debris, & Removal of Inlet Protection)	6.	Each	\$ 	
36	208	Temporary Earth Berm (Shadow Lake Sewer)	443.	Lin. Ft.	\$ 	
37	208	Concrete Washout Facility	1.	Lump Sum	\$ \$	
38	210	Reset Landscape Ground Cover (Match in Kind) (Contractor shall remove ground cover and underlying weed barrier as needed and stockpile materials. Contractor shall reset these materials and provide additional materials as needed)	32.	Sq. Ft.	\$ \$	
39	210	Reset/Repair Sprinkler System (Complete in Place) (1st Street)	1.	Lump Sum	\$ \$	
40	210	Reset Irrigation Pipe (Shadow Lake) (PVC Irrigation Pipe) (The City believes 4-inch dia. irrigation pipe was laid above or near the existing sewer line requiring relocation between stations 4+00 to 4+75) (Includes pipe, fittings, equipment, materials, and labor to relocate irrigation pipe)	1.	Lump Sum	\$ \$	
41	212	Re-Sod Area as Shown (1st Street) (Includes 6" Thick Imported Topsoil placed prior to sod placement)	42.	Sq. Ft.	\$ \$	
42	304	Aggregate Base Course (Class 6) (4" thick) (Shadow Lake Surface Treatment)	640.	Sq. Yd.	\$ \$	
43	304	Aggregate Base Course (Class 6) (8" thick)	45.	Sq. Yd.	\$ 	
44	304	Aggregate Base Course (Class 6) (15" thick)	715.	Sq. Yd.	\$ \$	

•		Addella	iuiii #Z				
Item No.	CDOT, City Ref.	Description	Quantity	Units	Unit Pri	ce	Total Price
45	401	Cold Mix Asphalt (Temporary Patching) (3" Thick) (To be used on 1st Street as deemed necessary by Project Engineer)	250.	Sq. Yd.	\$	_ \$	
46	401	Hot Bituminous Pavement (Patching) (2" Thick) (Grading SX, PG 64-22) (GYR.=75) (One 2" Top Mat) (T-Top)	1,350.	Sq. Yd.	\$	_ \$	
47	401	Hot Bituminous Pavement (Patching) (4 " Thick) (Grading SX, PG 64-22) (GYR.=75) (Two 2" Lifts)	1,100.	Sq. Yd.	\$	_ \$	
48	407	Emulsified Asphalt (Tack Coat)	355.	Gallon	\$	_ \$	
49	608	Concrete Drainage Pan (3' Wide) (Match in Kind)	13.	Sq. Yd.	\$	_ \$	
50	608	Monolithic Vertical Curb, Gutter, and Sidewalk (7.5-ft wide)	8.	Sq. Yd.	\$	_ \$	
51	608	Monolithic Vertical Curb, Gutter, and Sidewalk (8-ft wide)	9.	Sq. Yd.	\$	_ \$	
52	608	Concrete Driveway Section and Gutter (8" Thick) (CDOT Class D, 4500 psi Mix at 28-days)	22.	Sq. Yd.	\$	_ \$	
53	608	Cap Top Half of Sewer Pipe in Concrete per City Std. Detail GU-04 (20' long) (If necessary)	1.	Each	\$	_ \$	
54	614	Concrete Barrier (Temporary) (Sewer Trench Protection along 1st Street) (Contractor shall provide and move barricades with the installation of the sewer line)	200.	Lin. Ft.	\$	_ \$	
55	620	Portable Sanitary Facility	2.	Each	\$	_ \$	
56	625	Construction Surveying (Includes As-Built Drawings) (1st Street & Shadow Lake Only)	1.	Lump Sum	\$	_ \$	
57	626	Mobilization (1st Street & Shadow Lake Only)	1.	Lump Sum	\$	_ \$	
58	627	Pavement Marking Paint (Water Based) (Single White Line) (Match Existing) (Pufferbelly Restaurant Parking Lot)	125.	Lin. Ft.	\$	_ \$	

Item No.	CDOT, City Ref.	Description	Quantity	Units	Unit Pri	ce	Total Price
59	627	Pavement Marking Paint (Water Based) (Dashed White Line Marking) (1st Street) (Match Existing Dashed Lines)	1,260.	Lin. Ft.	\$	_ \$	
60	627	Preformed Thermoplastic Pavement Marking (Xwalk-Stop Line) (1st Street Intersections)	162.	Sq. Ft.	\$	_ \$	
61	630	Traffic Control Plan	1.	Lump Sum	\$	_ \$	
62	630	Traffic Control (Complete in Place)	1.	Lump Sum	\$	_ \$	
63	630	Flagging	1,500.	Hour	\$	_ \$	
64	Pump	Bypass Sewage Pumping (As deemed necessary by City or Contractor)	1.	Lump Sum	\$	_ \$	
65 66		Lakeside Sewer Replacement Bid Items: (Bid Items below pertain only to the Lakeside Sewer Replacement Only)					
67	108.2	4" Sewer Pipe Service (SDR-35 PVC) (Includes cost of connection to the existing sewer service line)	50.	Lin. Ft.	\$	_ \$	
68	108.2	6" Gravity Sewer Pipe (SDR-35 PVC) (Includes cost of connection to the existing sewer pipe and/or manhole) (Use MaxAdaptor Coupling for pipe connection or approved equal)	12.	Lin. Ft.	\$	\$	
69	108.2	8" Gravity Sewer Pipe (SDR-35 PVC) (Includes cost of connection to the existing sewer pipe and/or manhole) (Use MaxAdaptor Coupling for pipe connection or approved equal)	610.	Lin. Ft.	\$	\$	
70	108.2	24" Storm Drain Pipe (CMP)	15.	Lin. Ft.	\$	_ \$	
71	108.2	Imported Trench Backfill (Class 3) (Includes haul and disposal of unsuitable excavated material) (Assumed material unit weight = 133 lbs/ft ³)	300.	Ton	\$	_ \$	
72	108.3	8" x 4" Sewer Service Tap (Full Body Wye) (Includes Wye and all fittings required to align and connect the sewer service pipe to the sewer tap)	1.	Each	\$	_ \$	

14	CDOT	Addend	iuiii #Z	1		
Item No.	CDOT, City Ref.	Description	Quantity	Units	Unit Price	Total Price
73	108.3	8" x 6" Sewer Service Tap (Full Body Wye) (Includes Wye and all fittings required to align and connect the sewer service pipe to the sewer tap)	1.	Each	\$\$	
74	108.3	6" 45-degree Elbow (GxG) (Lakeside Sewer Drop Manholes)	1.	Each	\$\$	
75	108.3	6" x 6" Wye Fitting (Full Body Wye) (GxGxG) (Lakeside Sewer Drop Manholes)	1.	Each	\$\$_	
76	108.3	8" 45-degree Elbow (GxG) (Lakeside Sewer Drop Manholes)	2.	Each	\$\$	
77	108.3	8" x 8" Wye Fitting (Full Body Wye) (GxGxG) (Lakeside Sewer Drop Manholes)	2.	Each	\$\$_	
78	108.3	Install 2-way Sewer Service Cleanout and Ring and Cover (Castings Inc. CO-8030-CI or Approved Equal) (Includes concrete collar in unpaved areas per City Std. Detail SS-07)	2.	Each	\$\$	
79	108.5	Sanitary Sewer Basic Manhole (48" I.D.) (Includes connection of adjacent sewer line, forming inverts and adjusting to final grade. (See City Std. Detail SS-02)	3.	Each	\$\$	
80	108.5	Sanitary Sewer Basic Drop Manhole (48" I.D.) (Includes connection of adjacent sewer line, forming inverts and adjusting to final grade. (See City Std. Detail SS-02)	2.	Each	\$\$	
81	108.5	Manhole Barrel Section (D>5') (48" I.D.)	9.	Vert. Ft.	\$\$_	
82	108.7	Granular Stabilization Material (Type B) (Crushed Rock) (18" Thick Min.) (Includes haul and disposal of unsuitable excavated material) (Assumed Unit Weight = 138 lbs/ft ³)	150.	Ton	\$\$	
83	202	Abandon Pipe (Abandon pipe by plugging ends with concrete)	6.	Each	\$\$	
84	202	Abandon Manhole (Includes removal of cone section, ring & cover, and filling remaining barrel sections with flow-fill material)	1.	Each	\$\$_	
85	202	Removal of Existing Pipe (Size & type as shown on plans)	144.	Lin. Ft.	\$\$_	
86	202	Removal of Asphalt Mat (Full Depth) BF-2 (7 of 9	45 . 9)	Sq. Yd.	\$\$	

Item	CDOT,	Addition					
No.	•	Description	Quantity	Units	Unit	Price	Total Price
87	202	Removal of Asphalt Mat (Planing) (2" Thick for T-Top Section)	20.	Sq. Yd.	\$	\$	
88	202	Removal of Concrete (Includes, but not limited to, curb, gutter, sidewalk, driveway, slabs, V-pans, curb ramps, intersection corners, aprons, landscape borders, and concrete walls)	117.	Sq. Yd.	\$	\$	
89	202	Removal of Sod	630.	Sq. Ft.	\$	\$	
90	202	Removal of Tree (Size as shown on Plans)	3.	Each	\$	\$	
91	202	Removal of Shrub/Bush	5.	Each	\$	\$	
92	202	Removal of Tree Stump	2.	Each	\$	\$	
93	202	Removal of Manhole (Price to include plugging existing abandoned pipes and removal and disposal of concrete sections)	4.	Each	\$	 \$ <u></u>	
94	206	Structure Backfill (Flow-Fill)	15.	Cu. Yd.	\$	\$	
95	208	Storm Drain Inlet Protection (Silt-Sack Style or Approved Equal) (Includes Maintenance & Removal of Debris, & Removal of Inlet Protection)	2.	Each	\$	\$	
96	208	Concrete Washout Facility	1.	Lump Sum	\$	\$	
97	210	Reset/Repair Sprinkler System (Complete in Place) (Lakeside Park Area)	1.	Lump Sum	\$	\$	
98	210	Reset Sign	1.	Each	\$	\$	
99	212	Re-Sod Area as Shown (Includes 6" Thick Imported Topsoil placed prior to sod placement)	630.	Sq. Ft.	\$	\$	
100	304	Aggregate Base Course (Class 6) (4" thick) (Lakeside Surface Treatment)	200.	Sq. Yd.	\$	\$	
101	304	Aggregate Base Course (Class 6) (8" thick) (Basketball Court)	93.	Sq. Yd.	\$	\$	
102	304	Aggregate Base Course (Class 6) (15" thick) (Lakeside Court)	44.	Sq. Yd.	\$	\$	
103	401	Cold Mix Asphalt (Temporary Patching) (3" Thick) (To be used on Lakeside Court)	44.	Sq. Yd.	\$	\$	

		Addent	iuiii #£				
Item	CDOT,						
No.	City Ref.	Description	Quantity	Units	Unit Pr	rice	Total Price
104	401	Hot Bituminous Pavement (Patching) (2" Thick) (Grading SX, PG 64-22) (GYR.=75) (One 2" Top Mat) (T-Top)	20.	Sq. Yd.	\$	\$	
105	401	Hot Bituminous Pavement (Patching) (3" Thick) (Grading SX, PG 64-22) (GYR.=75) (One 3" Lift)	44.	Sq. Yd.	\$	\$	
106	407	Emulsified Asphalt (Tack Coat)	6.	Gallon	\$	\$	
107	608	Concrete Pavement (Basketball Court) (6" Thick) (Class D, 4500 psi Mix at 28-days) (Includes #5 tie-bars at 12" O.C. spacing) (Joints shall be sealed with an approved joint sealant) (See City Std. Detail C-32 for concrete patch details)	93.	Sq. Yd.	\$	\$	
108	608	Monolithic Vertical Curb, Gutter, and Sidewalk (6.5-ft wide)	24.	Sq. Yd.	\$	\$	
109	620	Portable Sanitary Facility	1.	Each	\$	\$	
110	625	Construction Surveying (Includes As-Built Drawings) (Lakeside Sewer Only)	1.	Lump Sum	\$	\$	
111	626	Mobilization (Lakeside Sewer Only)	1.	Lump Sum	\$	\$	
112	630	Traffic Control Plan (Lakeside Sewer Only)	1.	Lump Sum	\$	\$	
113	630	Traffic Control (Complete in Place) (Lakeside Sewer Only)	1.	Lump Sum	\$	\$	
114	Pump	Bypass Sewage Pumping (As deemed necessary by City or Contractor)	1.	Lump Sum	\$	\$	
MCR		Minor Contract Revisions				<u>\$</u>	75,000.00
			Bio	d Amount:	1	\$	

Bid Amount: dollars

Contractor Name:			
Contractor Address:			
Contractor Phone #:			

CITY OF GRAND JUNCTION LEE COOPER

PROJECT ENGINEER

SANITARY SEWER

333 WEST AVE BLDG C

GRAND JCT. GRAND JCT.

(970) 245-8750

(970) 245–6803

(970)

240-4349

(970) 256-4155

(970)

256-4022

VOICE-WK

χ̈́

STATE

NOLLISOA

ROLE

NAME

CENTURYLINK CHRIS JOHNSON UTE WATER JUSTIN BATES

ENGINEER

MANAGER

CABLE TV TELEPHONE

XCEL SARAH BARRICAU XCEL STEVE PIBURN

UNIT MANAGER

GAS

2538 BLICHMANN AVE

2538 BLICHMANN AVE 2538 BLICHMANN AVE

2538 BLICHMANN AVE

UNIT MANAGER SUPERVISOR

WATER ELECTRIC

PO BOX 460

2190 H 1/4 RD

81502 GRAND JCT.

,, co

(970) 244-2656 (970) 244-2664 2524 BLICHMANN AVE 2502 FORESIGHT CIRCLE 333 WEST AVE BLDG C STREET ADDRESS

GRAND JCT. GRAND JCT. GRAND JCT.

; 00 8

(970) 242-7491 (970) 244-4311

2524 BLICHMANN AVE 2502 FORESIGHT CIRCLE

SPECTRUM JEFF VALDEZ

2020 SEWER AUGUST NON C

DocuSign Envelope ID: 2C2D5B32-BFB0-4870-B908-43F2AA92F832

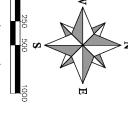
STANDARD ABBREVIATIONS, LEGEND AND SYMBOLS COVER SHEET

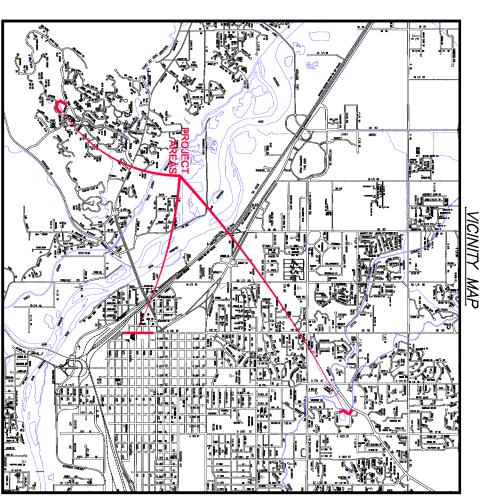
SUMMARY OF APPROXIMATE QUANTITIES

1st STREET SEWER PLAN & PROFILE

SHADOW LAKE SEWER PLAN & PROFILE

10 - 11LAKESIDE SEWER PLAN & PROFILE






Grand Junction

Public Works Engineering Division





JUNCTION 2020 SEWER LINE REPLACEMENT PROJECT AUGUST 2020

REVISION △ DESCRIPTION DATE DRAWN BY JCS DATE 4-02 REVISION △ ADDENDUM 2 - 8/26/2020 GESIGNED BY DATE REVISION △ CHECKED BY DATE APPROVED BY DATE APPROVED BY DATE	VPC VERTICAL POINT OF CURVATURE VPOC VERTICAL POINT OF CURVATURE VPAC VERTICAL POINT OF REVERSE CURVATURE VPT VERTICAL POINT OF INTERSECTION VPT VERTICAL POINT OF TANGENCY W WATER DELIA ANGLE	UNDERGROUI VERTICAL CL	TOP OF CURB TH TEST HOLE TV TELEVISION	TEL STE	SL SECTION LINE SSRB STANDARD SPECIFICATIONS FOR ROAD & BRIDGE CONSTRUCTION SSUU STATION STATI	SCH STA STA	S S S RIGH S S S S RIGH S S S RIGH S S RIGH S RIGH	RP RADIUS POINT RR RALL ROAD RS SHORT RADIUS	REQUIRED GLANDS RI LLONG RADIUS RU RIGHT OF WAY	7777777 77777777	PONI PONI PONI PROP	PCC PÓINT OF COMPOUND CURVATURE PE POLYTITYLENE PERF PERFORMED	#00Z	NOP NO ONE PERSON NGCP NON-PERIOD CONCRETE PIPE NS NEAR SIDE NO	NW MILL WRAP N/A NOT APPLICABLE NIC NOT IN CONTRACT	MCSM MEGA-COUNTY SURVEY MONUMENT MH MACH-NICAL JOINT MH MACH-COLAL JOINT		LENGTH OF ARC LC LONG CHORD LF INFAR FEFT	HBP HOT BITUMINOUS PAVEMENT HDPE HIGH DENSITY POLYETHYLENE INV INVERT IRR IRRIGATION	GN GATE VALVE GV GATE VALVE	FO FIBER OFFICES FIS FAR FOOTING FIG FOOTING ASS	FLAN FLAN FORC	FULL BODY FC FACE OF CURB FG FNISHED GRADE	ED ELECATION ED EDE OF PAVEMENT	DWY DRIVEWAY ECREC ELECTRIC ECREC END CUITE BETLIAN	2000	COMB COMBINATION (AS IN STORM SEWER AND SANITARY SEWER) CONC CONC CONCRETE	28282 8282	CAP COMPROGRATELY ALLOMINUM PIPE CDOT COLORADIO DEPARTMENT DE TRANSPORTATION C) C) CAS CII TITUTE A SINEMALI C	BOTTOM MATER MANAGEMENT PRACTICES BSWMP BETTER STORM WATER MANAGEMENT PRACTICES CH CHORD TO THE PROPERTY OF		ASP ALUMINIZED STEEL PIPE ASTM. AMERICAN SOCIETY FOR TESTING MATERIALS AWAA AMERICAN WATER WORKS ASSOCIATION		ABBREVIATIONS AASHTO AMERICAN ASSOCIATION OF STATE HIGHWAY & TRANSPORTATION OFFICIALS ARC	DocuSign Envelope ID: 2C2D5B32-BFB0-4870-B908-43F2AA92F832
Grand Junction	PIPE (SIPHON)	ATION)	MATCH LINE MATCH LINE SEE SHEET NO ?	RTY) ————————————————————————————————————	NON/MENT/SECTION LINE	LINE (EASEMENT) ————————————————————————————————————	LINE (CONTROL) CONTROL INE (SANIT	OTY LIMITS	LINE (CENTER OF	HATCHING: INDICATES STAGING AREA H + + + + + + + + + + + + + + + + + +	HATCHING: INDICATES CONCRETE REMOVAL VOLTA UTILITY UTILITY	UTILITY	HATCHING: UTILITY INDICATES ASPHALT REMOVAL		g' g'	WIRE) * * *	*	FENCE TOTAL	10) * *	(IRON) * * *	*	*****	OF PAVEMENT		TCH ENTER ENTER ENTER	16 AC	AT X	& SIDEWALK & SIDEWALK SHOWN CONCRETE DITCH SOURCE INDICA	7' C. Q. & SW	Z' CURB AND CUTER		3 ASS ASS ASS ASS ASS ASS ASS	X Y		
PUBLIC WORKS ENGINEERING DIVISION		UTILITY LINE (WATER)	UTILITY LINE (TELEPHONE)	(STORM/SANITARY SEWER	UTILITY LINE (STORM SEWER, PERFORATED)	(STORM SEWER)	UTILITY LINE (SANITARY SEWER SERVICE)	UTILITY LINE (SANITARY SEWER FORCE MAIN)	(SANITARY SEWER)	(OVERHEAD POWER) ————————————————————————————————————	UTILITY LINE (HIGH VOLTAGE OVERHEAD POWER) UTILITY LINE	UTILITY LINE (GAS)	UTILITY LINE (FIBER OPTIC) ————————————————————————————————————	UTILITY LINE (ELECTRIC) ————————————————————————————————————	UTILITY LINE (CABLE TV)	(THIS CASE A WATER LINE)	TRAFFIC DETECTOR LOOP	TOE OF SLOPE	TOP & TOE)	TOP OF SLOPE	STRIPING (DASHED YELLOW) YELLOW	STRIPING (CONTINUOUS YELLOW)	STRIPING (DASHED WHITE)	STRIPING (CONTINUOUS WHITE)	RETAINING WALL			ALL PROPOSED FEATURES NOT SHOWN IN LEGEND WILL BE SHOWN THE SAME AS THEIR EXISTING COUNTERPART, BUT INDICATED BY BOLDER LINETYPE	AL OF NEW MAIN)	PROPOSED "WET" UTILITIES (CONSTRUCTION NOTE WILL (CONSTRUCTION TOTE WILL (CONSTRUCTION TOTE WILL (CONSTRUCTION TOTE STE AND CONSTRUCTION TOTAL)	PROPOSED CONCRETE SIDEWALK	CURB, GUTTER, & SIDEWALK	AND GUTTER	PROPOSED CONCRETE	
CITY OF GRAND JUNCTION STANDARD ABBREVIATIONS, LEGEND, AND SYMBOLS	S S Inch = 50 beec			BAR SCALE: ► N	NORTH ARRO			YARD LIGHT *	WALEK HIDRANI WEIR MER		VALVE (WATER) VEGETATION (HEDGE OR BUSH)	(IRRIGATION)	VALVE (GAS)	ND MAST ARM	TEST HOLE TRAFFIC PAINT MARKING TRAFFIC PAINT MARKING	NUMENT (TYPE NOTED)	SURVEY MONUMENT (CITY)	AD	REDUCER FITTING SIGN OR POST (SIGN TYPE NOTED) **TRE	PULL BOX	PEDESTAL (TV) PROPERTY PIN •	TAL (TELEPHONE)	METER (WATER)	MANHOLE (WATER)		MANHOLE (SANITARY/STORM) MANHOLE (TELEPHONE)	MANHOLE (GAS)	MANHOLE (ELECTRIC)	PUMP	GUY WIRE ANCHOR →→ HEADGATE ##	FIRE HYDRANT	OUT .	CATCH BASIN	₽	

_ _

PROJECT NO. 902-F001639

		Bid Schedule: 2020 Sewer L	ine Re	p <mark>lacem</mark>	ent Project	
No.	CDOT, City Ref.	Description	Quantity	Units	Unit Price	Total Price
1	108.2	Sewer Pipe Service (SDR-35 PVC) (Includes cost of connection to the existing sewer service line) (Shadow Lake)	30.	Lin. Ft.	s	s
2	108.2	6" Gravity Sever Pipe (SDR-35 PVC) (fat Street) (Includes cost of connection to the erst ting sever pipe and Type A Bedding and Haunching Material and Backfill of Tieroch with Class 3 Imported Trench Backfill Material)	117.	Lin, Ft.	s	8
3	108.2	8" Gravity Sewer Pipe (SDR-35 PVC) (1st Street) (Includes cost of connection to the exist ting sewer pipe and Type A Bedding and Haunching Material and Backfill of Trench with Class 3 Imported Trench Backfill Material)	400.	Lin. Ft.	s	s
4	108.2	10" Gravity Sewer Pipe (SDR-35 PVC) (1st Street Only) (Includes Type A Bedding and Haunching Material and Backfill of Tench with Class 3 Imported Trench Beckfill Material)	910.	Lin. Ft	s	\$
5	108.2	10" Gravity Sewer Pipe (Certa-Flo Pipe) (Certa-Flo PVC Gravity Sewer Pipe) (SBR-21) (ASTM D-2241) (20-8 Joints) (Joint Type: Certa-Lok Restrained Joint Integral Bell) (Includes all necessary Pipe-Bursting Installation Equipment) (ist Street Pipe-Bursting)	245.	Lin. Ft.	s	s
в	108.2	24" Gravity Sewer Pipe (SDR-35 PVC) (ASTM F-679, PS 46) (1st Street) (Includes cost of comection to the exist ing sewer pipe and Type A Bedding and Haunching Material and Backfill of Tiench with Class 3 Imported Trench Backfill Material)	10.	Lin. Ft	s	\$
7	108.2	27" Gravity Sewer Pipe (SDR-36 PVC) (ASTM F-078, PS 46) (1s1 Street) (Includes cost of commection to the existing sewer pipe and Type A Bedding and Haunching Material and Backfill of Trench with Class 3 imported Trench Backfill Material)	12.	Lin. Ft.	s	S
8	108.2	8" Gravity Sewer Pipe (SDR-35 PVC) (Shadow Lake) (Includes oos tof connection to the existing sewer pipe and Type A Bedding and Heunohing Meterial and Backfil of Thench with Native Materials meeting (10.16 Earth Backfil Meterials)	274.	Lin. Ft.	s	S
9	108.2	10" Gravity Sewer Pipe (SDR-85 PVC) (Shadow Lake) (Includes cost of connection to the existing sewer pipe and Type A Bedding and Haunching Material and Backfill of Ternoh with Native Materials meeting 103 10 Earth Backfill Meterials)	216.	Lin. Ft	s	\$
10	108.2	Imported Trench Back fill (Class 3) (Includes haul and disposal of unsuitable excavated material) (Assumed material unit weight = 133 lbs/ft ²)	1,400.	Ton	s	S
11	108.3	8" Cap (PVC) (Gask eted) (Includes 4-8 long 4"x4" wood post per City Std. Detail SS-06)	1.	Esch	3	3
12	108.3	10" x 4" Sewer Service Tap (Full Body Wye w' Street 45-deg.) (Includes full body wye, and all fittings required to align and connect into the existing sewer service pipe at the locations shown on the plans) (See Cy Std. Detail SS-00)	1.	Each	s	S
13	108.3	10" 45-degree Elbow (GxG) (1st Street Drop Manhole)	1.	Each	s	5
4	108.3	10" x 10" Wye Fitting (Full Body Wye) (GxGxG) (1st Street Drop Manhole)	1,	Each	s	S
15	108.5	Sanitary Sewer Basic Manhole (48" LD.) (Includes connection of adjacent sewer line, forming inverts and adjusting to final grade. (See City Std. Detail SS-02)	11.	Each	s	S
16	108.5	Sanitary Sewer Basic Manhole (60" LD.) (Includes connection of adjacent sewer line, forming inverts and adjusting to final grade. (See City Std. Detail SS-02)	1.	Each	s	S
17	108.5	Sanitary Sewer Basic Drop Manhole (60° LD.) (Includes connection of adjacent sewer line, forming inverts and adjusting to final grade. (See City Std. Detail SS-02)	4.	Each	s	s
18	108.5	Manhole Berrel Section (D>6') (48° I.D.)	48.	Vert. Ft.	s	8
19		Manhole Barrel Section (D>5') (60" I.D.)	21.	Vert. Ft.	3	s
20	108.5	Connect to Existing Manhole (6" pipe) (Manhole D2-261-269 in alley north of White Ave.)	1.	Each	s	\$

			ine Replaceme				
No.	CDOT, City Ref.	Des cription	Quantity	Units	Unit Price	Total Pric	
21	108.5	Manhole Protective Coating (Castagra Ecodur 201 Coating or Approved Equal) (Coating only applies to 1st Street Sewer Manholes)	107.	Vert. Ft.	s	s	
22	108.7	Granulæ Stabilization Material (Type B) (Crus had Rock) (18" Thick Min.) (Includes haul and disposal of unsultable exconsted material) (As sumed Unit Weight = 138 lbs /k²)	350.	Ton	s	S	
23	201	Clearing and Grubbing (Shadow Lake Sewer)	1.	Lump Sum	s	8	
24	202	Abandon Pipe (Abandon pipe by plugging ends with concrete)	25.	Each	s	s	
25	202	Abandon Manhole (Remove cone section, ring & cover, and fill remaining barrels ections with flow-fill material)	3.	Each	S	3	
28	202	Abandon Existing Water Valve Box (Close valve, remove top half of existing valve box, fill cavity to finished subgrade with flow-fill material) (1st Street)	1,	Each	3	3	
27	202	Removel of Existing Pipe (Size & type as shown on plans)	993.	Lin. Ft.	\$	3	
28	202	Removal of As phalt Mat (Full Depth)	1,100.	Sq. Yd.	s	s	
29	202	Removel of As phalt Mat (Planing) (2" Thick for T-Top Section)	870.	Sq. Yd.	\$	8	
30	202	Removal of Concrete (Includes, but not limited to, curb, gutter, sidewalk, driveway, slabs, V-pans, curb ramps, intersection corners, aprons, landscape borders, and concrete walls)	53.	Sq. Yd.	s	S	
31	202	Removal of Sod	42.	Sq. Ft.	s	s	
32	202	Removal of Manhole (Price to include plugging existing abandoned pipes and removal and disposal of concretes ections)	10.	Each	\$	\$	
33	203	Disposal of Radioactive Material (Dispose at City Shops, 333 West Ave.) (If necessary) (Potenital for Mill Tailings in 1st Street)	500.	Cu Yd	s	3	
34	208	Structure Backfill (Flow-Fill)	100.	Cu. Yd.	s	s	
35	208	Storm Drain Inlet Protection (Silt-Sack Style or Approved Equal) (Includes Maintenance & Removal of Debris , & Removal of Inlet Protection)	6.	Each	8	3	
36	208	Temporary Earth Berm (Shadow Lake Sewer)	443.	Lin, Ft.	3	3	
37	208	Concrete Was hout Facility	1.	Lump Sum	s	s	
38	210	Res et Lands cape Ground Cover (Match in Kind) (Contractor's hall remove ground cover and under lying weed barrier as needed and stock pile materials. Contractor shall res et these materials and provide additional materials as needed)	32.	Sq. Ft.	8	\$	
39	210	Reset/Repair Sprinkler System (Complete in Place) (1st Street)	1.	Lump Sum	s	s	
40	210	Res et Irrigation Pipe (Shadow Lake) (PVC Irrigation Pipe) (The City believes 4 inch dis. Irrigation pipe was laid above or near the existings ever line requiring relocation between stations 4+00 to 4+75) (Includes pipe, Stiffags, equipment, materials, and labor to relocate irrigation pipe)	1,	Lump Sum	3	3	
41	212	Re-Sod Area as Shown (1st Street) (Includes 6" Thick Imported Tops oil placed prior to sod placement)	42.	Sq. Ft.	s	S	
42	304	Aggregate Base Course (Class 6) (4" thiok) (Shadow Lake Surface Treatment)	640.	Sq. Yd.	s	s	
43	304	Aggregate Base Course (Class 6) (8" thick)	46.	Sq. Yd.	s	3	
44	304	Aggregate Base Course (Class 6) (15" thick)	715.	Sq. Yd.	s	s	
45	401	Cold Mix Asphalt (Temporary Patching) (3" Thick) (To be used on 1st Street as deemed necessary by Project Engineer)	250.	Sq. Yd.	\$	\$	
46	401	Hot Bituminous Pavement (Patching) (2" Thick) (Grading SX, PG 64-22) (GYR.=75) (One 2" Top Mat) (T-Top)	1,350.	Sq. Yd.	s	3	
47	401	Hot Bluminous Pavement (Patching) (4 " Thick) (Grading SX, PG 64-22) (GYR.=75) (Two 2" Lifts)	1,100.	Sq. Yd.	s	s	

e Tota	tal Pri	
s		
3		
. s	_	
S		
S		
S		
S		
8	_	
8		
3		
s		
S		
s	_	
8		
s	_	
8		
s	_	
3		
S		
S		
s	_	
3	_	
8		
S		
S		
S		

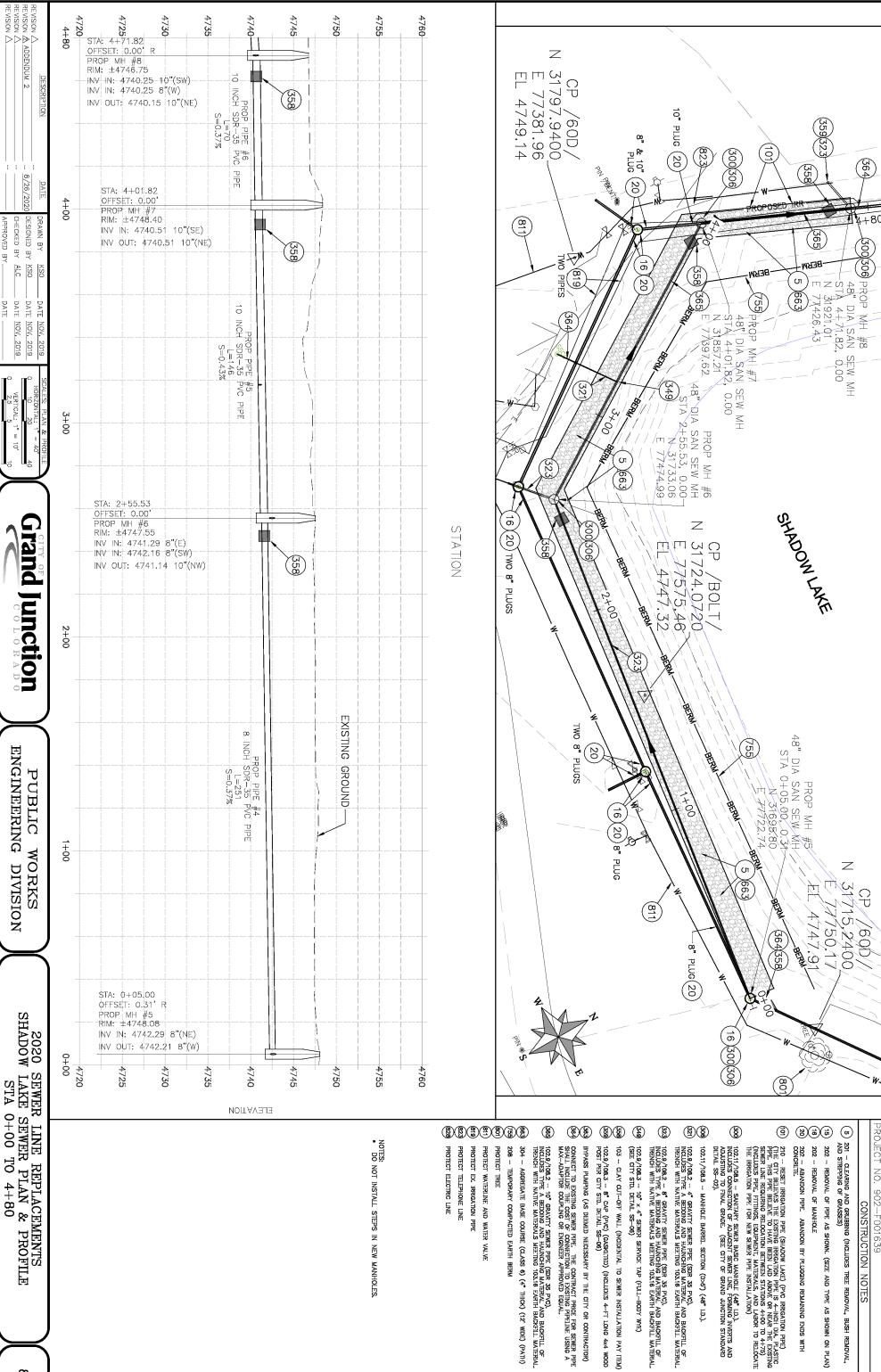
ltem No	CDOT, City Ref.	Description	Quantity	Units	Unit Price	Total F
	-					
73	108.3	8" x 6" Sewer Service Tap (Full Body Wye) (Includes Wye and all fittings required to align and connect the sewer service pipe to the sewer tap)	1.	Each	s	S
74	108.3	5" 45-degree Elbow (GxG) (Lakes ide Sewer Drop Manholes)	1.	Each	s	\$
75	108.3	6" x 6" Wye Fitting (Full Body Wye) (GxGxG) (Lakeside Sewer Drop Manholes)	1.	Each	s	\$
76	108.3	8" 46-degree Elbow (GxG) (Lak es ide Sewer Drop Manholes)	2.	Each	s	3
77	108.3	8" x 8" Wye Fitting (Full Body Wye) (GxGxG) (Lakeside Sewer Drop Manholes)	2.	Each	s	s
78	108.3	Install 2-way Sewer Service Cleanout and Ring and Cover (Castings Inc. CO-8030-Cl or Approved Equal) (Includes concrete collar in unpaved areas per City Std. Detail SS-07)	2.	Each	s	s
79	108.5	Sanitary Sewer Basic Manhole (48" LD.) (Includes connection of adjacent sewer line, forming inverts and adjusting to final grade. (See City Std. Datail SS-02)	3.	Each	s	s
80	108.5	Sanitary Sewer Basic Drop Manhole (48" I.D.) (Includes connection of adjacent sewer line, forming inverts and adjusting to final grade. (See City Std. Detail SS-02)	2.	Each	s	3
81	108.5	Manhole Barrel Section (D>6') (48" I.D.)	9.	Vert. Ft.	s	3
82	108.7	Granular Stabilization Material (Type B) (Crus hed Rock) (18" Thick Min.) (Includes heul and disposal of unsuitable exceented material) (Assumed Unit Weight = 136 lbs/k ³)	150.	Ton	s	s
83	202	Abandon Pipe (Abandon pipe by plugging ends with concrete)	6.	Each	s	\$
84	202	Abandon Manhole (Remove cone section, ring & cover, and fill remaining barrel's ections with flow-fill material)	1.	Each	s	S
85	202	Removal of Existing Pipe (Size & type as shown on plans)	144.	Lin. Ft.	s	s
86	202	Removal of As phalt Mat (Full Depth)	46.	Sq. Yd.	\$	\$
87	202	Removal of As phait Mat (Planing) (2" Thick for T-Top Section)	20.	Sq. Yd.	s	s
88	202	Removal of Concrete (Includes, but not limited to, curb, gutter, sidewalk, driveway, slabs, V-pans, curb ramps, intersection corners, aprons, landscape borders, and concrete wells)	1,080.	Sq. Ft.	s	\$
89	202	Removal of Sod	630.	Sq. Ft.	s	s
90	202	Removal of Tree (Size as shown on Plans)	3.	Each	s	\$
91	202	Removal of Shrub/Bus h	5.	Each	s	s
92	202	Removal of Tree Stump	2.	Each	s	3
93	202	Removal of Manhole (Price to include plugging existing abandoned pipes and removal and disposal of concretes ections)	4.	Each	s	s
94	206	Structure Backfill (Flow-Fill)	16.	Cu. Yd.	s	3
95	208	Storm Drain Inlet Protection (Sitt-Sack Style or Approved Equal) (Includes Maintenance & Removal of Debris & Removal of Inlet Protection)	2.	Esch	s	5
96	208	Concrete Was hout Facility	1.	Lump Sum	3	3
97	210	Reset/Repair Sprinkler System (Complete in Place) (Lakes ide Park Area)	1.	Lump Sum	s	s
98	210	Res et Sign	1.	Each	s	8
99	212	Re-Sod Area as Shown (Includes 6" Thick Imported Tops oil placed prior to sod placement)	630.	Sq. Ft.	s	s
100	304	Aggregate Base Course (Class 6) (4" thick) (Lakeside Surface Treatment)	200.	Sq. Yd.	s	s

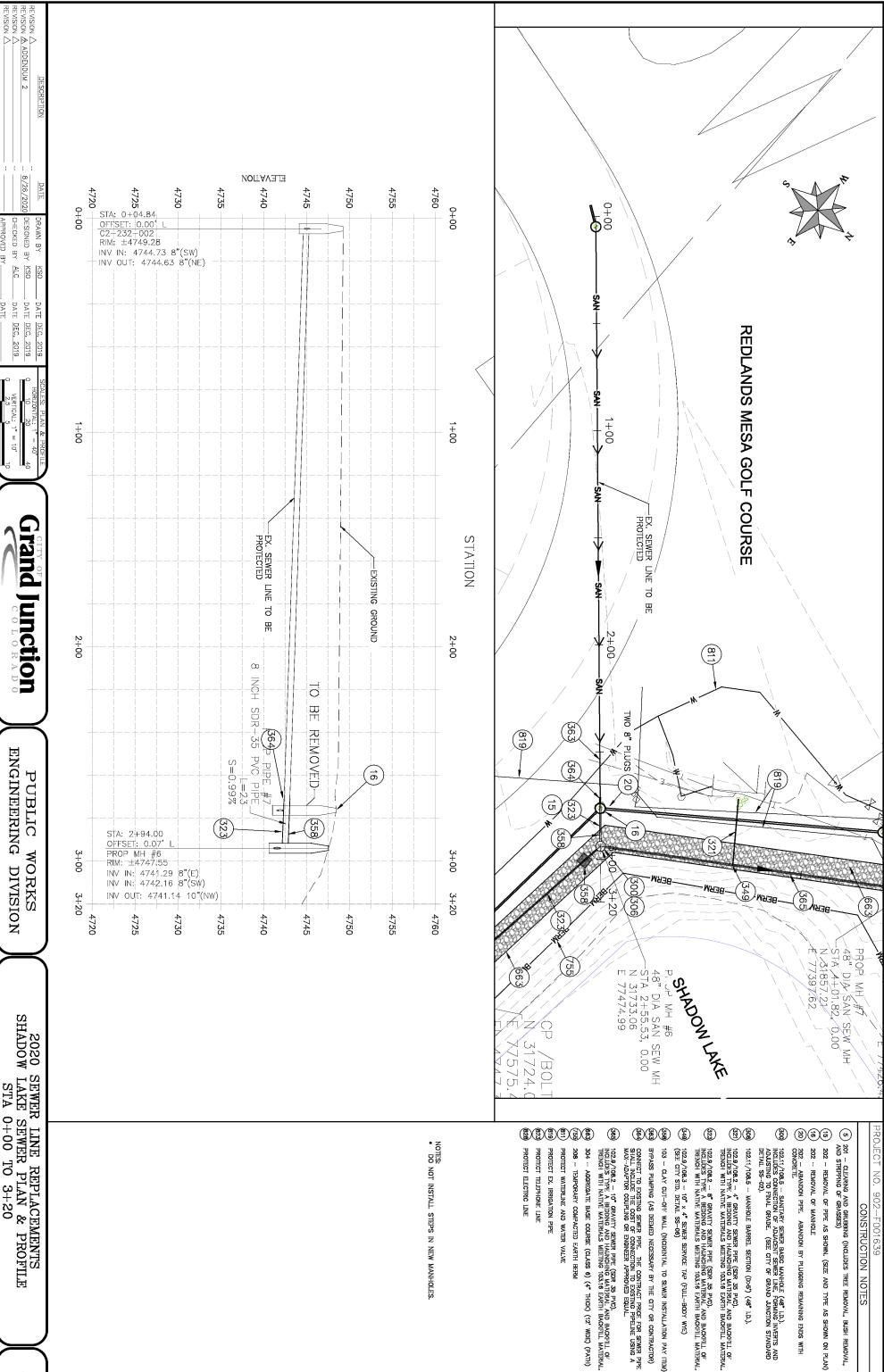
		Bid Schedule: 2020 Sewer I	Line Ke	piaceme	entProject	
Item	CDOT					
No.	City Ref.	Des cription	Quantity	Units	Unit Price	Total Price
101	304	Aggregate Base Course (Class 6) (8" thick) (Basketball Court)	93.	Sq. Yd.	s	s
102	304	Aggregate Base Course (Class 6) (15" thick) (Lakeside Court)	44.	Sq. Yd.	3	\$
103	401	Cold Mix Asphalt (Temporary Patching) (3" Thick) (To be used on Lakes ide Court)	44.	Sq. Yd.	s	s
104	401	Hot Bituminous Pavement (Patching) (2" Thick) (Grading SX, PG 64-22) (GYR = 75) (One 2" Top Mat) (T-Top)	20.	Sq. Yd.	s	s
105	401	Hot Bituminous Pavement (Patching) (3" Thick) (Grading SX, PG 64-22) (GYR.=75) (One 3" Lift)	44.	Sq. Yd.	s	S
108	407	Emuls fied Asphalt (Tack Coat)		Gallon		
107	608	Concrete Pavement (Basketball Court) (6" Thick) (Class D., 4500 psi Mk at 28-days) (Include: #6 leib-bars at 12" O.C. s pacing) (Joints shall be sealed with an approved joint sealant) (See City Std. Detail C-32 for concrete patch details)	93.	Sq. Yd.	s	s
108	608	Monolithic Vertical Curb, Gutter, and Sidewalk (6.5-ft wide)	24.	Sq. Yd.	s	s
109	620	Portable Sanitary Facility	1.	Each	s	s
110	625	Construction Surveying (Includes As-Built Drawings) (Lakes ide Sewer Only)	1.	Lump Sum	s	s
111	626	Mobilization (Lakes ide Sewer Only)	1.	Lump Sum	s	s
112	630	Traffic Control Plan (Lakeside Sewer Only)	1.	Lump Sum	s	s
113	630	Traffic Control (Complete in Place) (Lakes ide Sewer Only)	1.	Lump Sum	s	\$
114	Pump	Bypess Sewage Pumping (As deemed necessary by City or Contractor)	1.	Lump Sum	3	3
MCR		Minor Contract Revisions				\$ 75,000.00

DESCRIPTION	DATE	DRAWN BY	XXX	DATE	201X	SCA
REVISION A ADDENDUM 2 REVISION A REVISION CREVISION CREV	- <u>8/26/2020</u> 	DESIGNED BY	XXX	DATE . DATE . DATE .	201X 201X	



DocuSign Envelope ID: 2C2D5B32-BFB0-4870-B908-43F2AA92F832





DocuSign Envelope ID: 2C2D5B32-BFB0-4870-B908-43F2AA92F832

2020 SEWER LINE REPLACEMENTS ADOW LAKE SEWER PLAN & PROFILE STA 0+00 TO 3+20

ENGINEERING

DIVISION

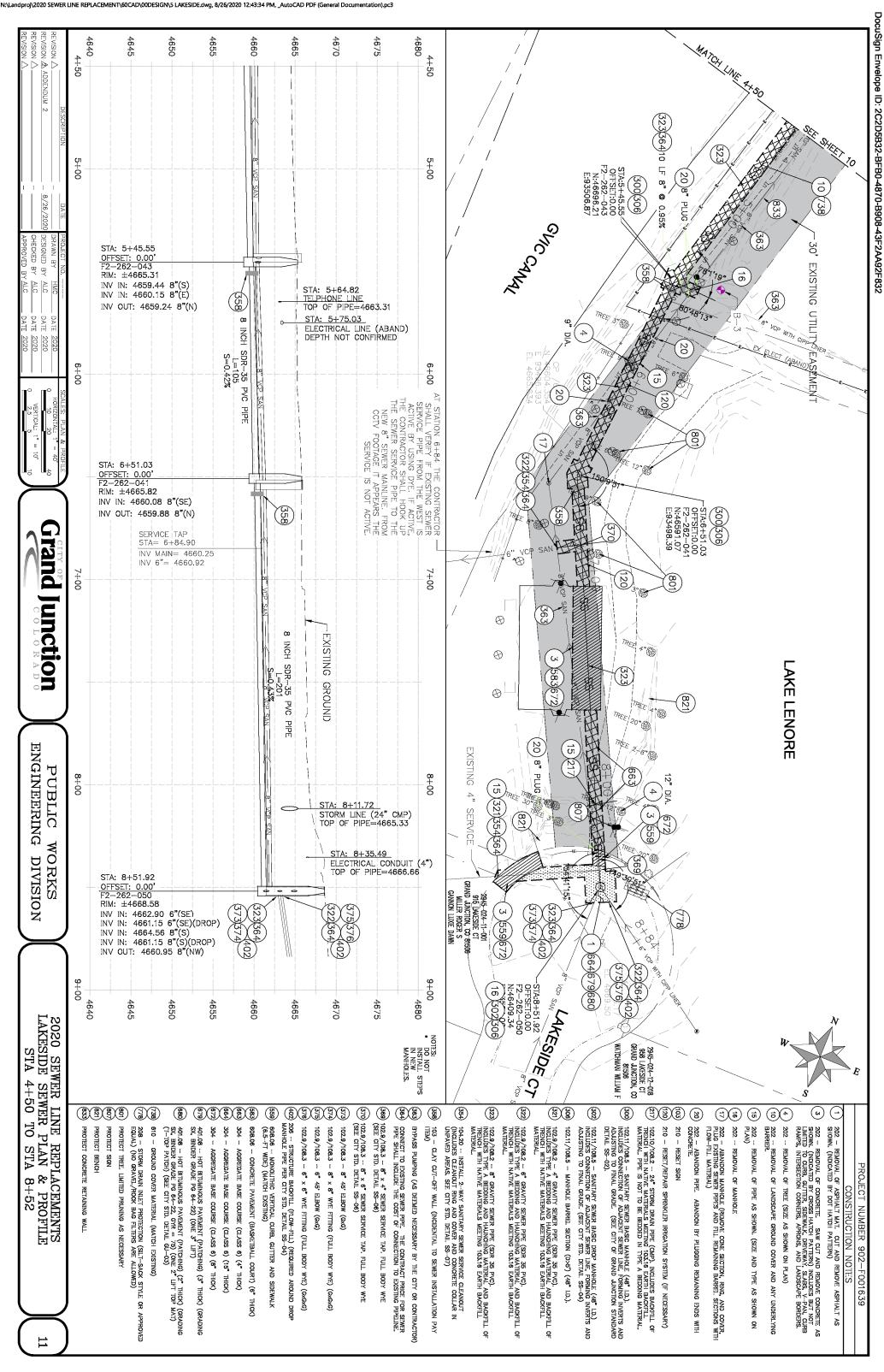
HS

8/26/2020

PPROVED BY.

9

10





Purchasing Division

ADDENDUM NO. 3

DATE: August 27, 2020

City of Grand Junction Purchasing Division FROM:

TO: All Offerors

RE: 2020 Sewer Line Replacement Project

IFB-4821-20-DH

Offerors responding to the above referenced solicitation are hereby instructed that the requirements have been clarified, modified, superseded and supplemented as to this date as hereinafter described.

Please make note of the following clarifications:

- 1. Q. After reaching out to subs for the epoxy coating for the MH's on your project, we have received the following request to add RestoKrete as a Resurfacer and SewerGard as the protective lining. Let us know if this alternate is acceptable?
 - A. The City of Grand Junction approves the use of Sauereisen RestoKrete Epoxy Modified Cement No. 208 as a resurfacer and the SewerGard 210 XHB as the protective lining for the 2020 Sewer Line Replacement Project.

The original solicitation for the project noted above is amended as noted.

All other conditions of subject remain the same.

Respectfully,

Duane Hoff Jr., Senior Buyer

City of Grand Junction, Colorado

Bid Date: 9-1-20 4. Contractor's Bid Form
Project: IFB-4821-20-DH "2020 Sewer Line Replacement Project"
Bidding Company: M.A. Concrete Construction, Tre.
Name of Authorized Agent: Andy Azzawaga
Email andy maconcrete egnail con
Telephone 243-3221 Address 2323 River Road
city Good Junetion State Co zip 8/505
The undersigned Bidder, in compliance with the Invitation for Bids, having examined the Instruction to Bidders, General Contract Conditions, Statement of Work, Specifications, and any and all Addenda thereto, having investigated the location of, and conditions affecting the proposed work, hereby proposes to furnish all labor, materials and supplies, and to perform all work for the Project in accordance with Contract Documents, within the time set forth and at the prices stated below. These prices are to cover all expenses incurred in performing the work required under the Contract Documents, of which this Contractor's Bid Form is a part.
The undersigned Contractor does hereby declare and stipulate that this offer is made in good faith without collusion or connection to any person(s) providing an offer for the same work, and that it is made in pursuance of, and subject to, all terms and conditions of the Instructions to Bidders, the Specifications, and all other Solicitation Documents, all of which have been examined by the undersigned.
The Contractor also agrees that if awarded the Contract, to provide insurance certificates within ten (10) working days of the date of Notification of Award. Submittal of this offer will be taken by the Owner as a binding covenant that the Contractor will be prepared to complete the project in its entirety.
The Owner reserves the right to make the award on the basis of the offer deemed most favorable, to waive any formalities or technicalities and to reject any or all offers. It is further agreed that this offer may not be withdrawn for a period of sixty (60) calendar days after closing time. Submission of clarifications and revised offers automatically establish a new thirty day (30) period.
Prices in the bid proposal have not knowingly been disclosed with another provider and will not be prior to award.
Prices in this bid proposal have been arrived at independently, without consultation, communication or agreement for the
purpose of restricting competition. No attempt has been made nor will be to induce any other person or firm to submit a bid proposal for the purpose of restricting
competition. The individual signing this bid proposal certifies they are a legal agent of the offeror, authorized to represent the offeror and
is legally responsible for the offer with regard to supporting documentation and prices provided. Direct purchases by the City of Grand Junction are tax exempt from Colorado Sales or Use Tax. Tax exempt No. 98-903544. The undersigned certifies that no Federal, State, County or Municipal tax will be added to the above quoted prices. City of Grand Junction payment terms shall be Net 30 days.
Prompt payment discount of W/A percent of the net dollar will be offered to the Owner if the invoice is paid within W/A days after the receipt of the invoice. The Owner reserves the right to take into account any such discounts when determining the bid award.
RECEIPT OF ADDENDA: the undersigned Contractor acknowledges receipt of Addenda to the Solicitation, Specifications, and other Contract Documents. State number of Addenda received: 1,2,3
It is the responsibility of the Bidder to ensure all Addenda have been received and acknowledged.
By signing below, the Undersigned agree to comply with all terms and conditions contained herein.
Company: M.A. Concete Construction, Inc.
Authorized Signature: Andy Cynesicgs

Item CDOT,					
No.		Description	Quantity	Units	Unit Price Total Price
1	108.2	4" Sewer Pipe Service (SDR-35 PVC) (Includes cost of connection to the existing sewer service line) (Shadow Lake)	30.	Lin. Ft.	5 90.00 5 2700.00
2	108.2	6" Gravity Sewer Pipe (SDR-35 PVC) (1st Street) (Includes cost of connection to the existing sewer pipe and Type A Bedding and Haunching Material and Backfill of Trench with Class 3 Imported Trench Backfill Material)	117.	Lin. Ft.	\$ 37.00 \$ 4329,00
3	108.2	8" Gravity Sewer Pipe (SDR-35 PVC) (1st Street) (Includes cost of connection to the existing sewer pipe and Type A Bedding and Haunching Material and Backfill of Trench with Class 3 Imported Trench Backfill Material)	400.	Lin. Ft.	\$ 3600 \$ 14,400.00
4	108.2	10" Gravity Sewer Pipe (SDR-35 PVC) (1st Street Only) (Includes Type A Bedding and Haunching Material and Backfill of Trench with Class 3 Imported Trench Backfill Material)	910.	Lin. Ft.	3 47,00 s 42,770.00
5	108.2	10" Gravity Sewer Pipe (Certa-Flo Pipe) (Certa-Flo PVC Gravity Sewer Pipe) (SDR-21) (ASTM D-2241) (20-ft Joints) (Joint Type: Certa-Lok Restrained Joint Integral Bell) (Includes all necessary Pipe-Bursting Installation Equipment) (1st Street Pipe-Bursting)	245.	Lin. Ft.	\$ 115,00 \$ 28,175.00
6	108.2	24" Gravity Sewer Pipe (SDR-35 PVC) (ASTM F-679, PS 46) (1st Street) (Includes cost of connection to the existing sewer pipe and Type A Bedding and Haunching Material and Backfill of Trench with Class 3 Imported Trench Backfill Material)	10.	Lin. Ft.	3 220.00 3 2200.a
7	108.2	27" Gravity Sewer Pipe (SDR-35 PVC) (ASTM F-679, PS 46) (1st Street) (Includes cost of connection to the existing sewer pipe and Type A Bedding and Haunching Material and Backfill of Trench with Class 3 Imported Trench Backfill Material)	12.	Lin, Ft.	5_285,00 5_3420.0

Addendum #2							
	No.	CDOT, City Ref.	Description	Quantity	Units	Unit Price	Total Price
	В	108.2	8" Gravity Sewer Pipe (SDR-35 PVC) (Shadow Lake) (Includes cost of connection to the existing sewer pipe and Type A Bedding and Haunching Material and Backfill of Trench with Native Materials meeting 103.16 Earth Backfill Materials)	274.	Lin. Ft.	\$ 33.00 \$	9042.00
	9	108.2	10" Gravity Sewer Pipe (SDR-35 PVC) (Shadow Lake) (Includes cost of connection to the existing sewer pipe and Type A Bedding and Haunching Material and Backfill of Trench with Native Materials meeting 103.16 Earth Backfill Materials)	216,	Lin. Ft.	\$ 35.60 \$	7560,00
	10	108.2	Imported Trench Backfill (Class 3) (Includes haul and disposal of unsuitable excavated material) (Assumed material unit weight = 133 lbs/ft ³)	1,400.	Ton	\$ 2000 5	28,000 a
	11	108.3	8" Cap (PVC) (Gasketed) (Includes 4-ft long 4"x4" wood post per City Std. Detail SS-06)	1.	Each	\$_105,00 \$	105.00
	12	108.3	10" x 4" Sewer Service Tap (Full Body Wye w/ Street 45-deg.) (Includes full body wye, and all fittings required to align and connect into the existing sewer service pipe at the locations shown on the plans) (See City Std. Detail SS-06)	1.	Each	5_300.005	300.00
	13	108.3	10" 45-degree Elbow (GxG) (1st Street Drop Manhole)	1.	Each	5_245,00 5_	245.00
	14	108.3	10" x 10" Wye Fitting (Full Body Wye) (GxGxG) (1st Street Drop Manhole)	1.	Each	5_500.003	500.00
	15	108.5	Sanitary Sewer Basic Manhole (48" I.D.) (Includes connection of adjacent sewer line, forming inverts and adjusting to final grade. (See City Std. Detail SS-02)	11,	Each	\$ 2900.005	31,900.00
	16	108.5	Sanitary Sewer Basic Manhole (60" 1.D.) (Includes connection of adjacent sewer line, forming inverts and adjusting to final grade. (See City Std. Detail SS-02)	1,	Each	5_6025005_	6025.00
	17	108.5	Sanitary Sewer Basic Drop Manhole (60" I.D.) (Includes connection of adjacent sewer line, forming inverts and adjusting to final grade. (See City Std. Detail SS-02)	1.	Each	5 <u>6835,00</u> 5_	6835,a
	18	108.5	Manhole Barrel Section (D>5') (48" I.D.) BF-2 (2 of 9	48.	Vert, Ft.	5_135,CD \$_	6480,00

Item No.	CDOT, City Ref.	Description	Quantity			Unit Price	Total Price
19	108.5	Manhole Barrel Section (D>5') (60" I.D.)	21.	Vert. Ft.	5	225,00 5	4725.00
20	108.5	Connect to Existing Manhole (6" pipe) (Manhole D2-261-259 in alley north of White Ave.)	1.	Each		6950,000	
21	108.5	Manhole Protective Coating (Castagra Ecodur 201 Coating or Approved Equal) (Coating only applies to 1st Street Sewer Manholes) (40 mils Thickness, min.)	107.	Vert. Ft.	\$_	440.003	47,080.00
22	108.7	Granular Stabilization Material (Type B) (Crushed Rock) (18" Thick Min.) (Includes haul and disposal of unsuitable excavated material) (Assumed Unit Weight = 138 lbs/ft ³)	350.	Ton	8_	20.CD \$	70000
23	201	Clearing and Grubbing (Shadow Lake Sewer)	1.	Lump Sum	5_	1935,008	1935.00
24	202	Abandon Pipe (Abandon pipe by plugging ends with concrete)	25.	Each	5_	62.00 3	1550.00
25	202	Abandon Existing Sewer Pipe (Use Cellular Grout or and approved equal flowable grout for abandoning the old sewer lines in 1st Street) (500 psi @ 28 Day Compressive Strength)	1,300.	Lin. Ft.	5_	9.00 5	11,700.00
26	202	Abandon Existing Water Valve Box (Close valve, remove top half of existing valve box, fill cavity to finished subgrade with flow-fill material) (1st Street)	1.	Each	5_	205.00 5	205.00
27	202	Removal of Existing Pipe (Size & type as shown on plans)	993.	Lin. Ft.	5_	5.50 1	5461.50
28	202	Removal of Asphalt Mat (Full Depth)	1,100.	Sq. Yd.	5_	7.00 \$	7700.00
29	202	Removal of Asphalt Mat (Planing) (2" Thick for T-Top Section)	670.	Sq. Yd.	\$_	5.50 1	3685.00
30	202	Removal of Concrete (Includes, but not limited to, curb, gutter, sidewalk, driveway, slabs, V-pans, curb ramps, intersection corners, aprons, landscape borders, and concrete walls)	52.	Sq. Yd.	5_	9.40 5	468.00
31	202	Removal of Sod	42.	Sq. Ft.	\$_	2.50 \$	105,00

Item	CDOT,	Adden	dum #2			
No.		Description	Quantity	Units	Unit Price	Total Price
32	202	Removal of Manhole (Price to include plugging existing abandoned pipes and removal and disposal of concrete sections)	13.	Each	\$ 990.00 \$	12,820.00
33	203	Disposal of Radioactive Material (Dispose at City Shops, 333 West Ave.) (If necessary) (Potenital for Mill Tailings in 1st Street)	500.	Cu. Yd.	5_1D.CD 5	5000.00
34	206	Structure Backfill (Flow-Fill)	100.	Cu. Yd.	5 92,50 5	92500
35	208	Storm Drain Inlet Protection (Silt-Sack Style or Approved Equal) (Includes Maintenance & Removal of Debris, & Removal of Inlet Protection)	6.	Each	5 200.00 5	1200.00
36	208	Temporary Earth Berm (Shadow Lake Sewer)	443.	Lin. Ft.	5_2.CD_5	826.00
37	208	Concrete Washout Facility	1.	Lump Sum	5 565,00 s	565,00
38	210	Reset Landscape Ground Cover (Match in Kind) (Contractor shall remove ground cover and underlying weed barrier as needed and stockpile materials. Contractor shall reset these materials and provide additional materials as needed)	32.	Sq. Ft.	\$ <u>33,00</u> \$	1056.0
39	210	Reset/Repair Sprinkler System (Complete in Place) (1st Street)	1.	Lump Sum	5 660.00 s	660.00
40	210	Reset Irrigation Pipe (Shadow Lake) (PVC Irrigation Pipe) (The City believes 4-inch dia. irrigation pipe was laid above or near the existing sewer line requiring relocation between stations 4+00 to 4+75) (Includes pipe, fittings, equipment, materials, and labor to relocate irrigation pipe)	1.	Lump Sum	\$ <u>43000</u> \$	4360.00
41	212	Re-Sod Area as Shown (1st Street) (Includes 6" Thick Imported Topsoil placed prior to sod placement)	42.	Sq. Ft.	5_5.00 5	210.00
42	304	Aggregate Base Course (Class 6) (4" thick) (Shadow Lake Surface Treatment)	640.	Sq. Yd.	5_8,00 s	5120.00
43	304	Aggregate Base Course (Class 6) (8" thick)	45.	Sq. Yd.	5_23.50 s	1057.50
44	304	Aggregate Base Course (Class 6) (15" thick)	715.	Sq. Yd.	s_21.50 s_	15,372.50

Marin	CDOT	Addend	um #2			
No.	CDOT, City Ref.	Description	Quantity	Units	Unit Price	Total Price
45	401	Cold Mix Asphalt (Temporary Patching) (3" Thick) (To be used on 1st Street as deerned necessary by Project Engineer)	250.	Sq. Yd.	5_60,00 5	12,500,00
46	401	Hot Bituminous Pavement (Patching) (2" Thick) (Grading SX, PG 64-22) (GYR.=75) (One 2" Top Mat) (T-Top)	1,350.	Sq. Yd.	5_16.00 5	21,600.0
47	401	Hot Bituminous Pavement (Patching) (4 " Thick) (Grading SX, PG 64-22) (GYR.=75) (Two 2" Lifts)	1,100.	Sq. Yd.	3 <u>41.00</u> 3	45,100.00
48	407	Emulsified Asphalt (Tack Coat)	355.	Gallon	5 4.50 5	1597.50
49	608	Concrete Drainage Pan (3' Wide) (Match in Kind)	13.	Sq. Yd.	\$ 185.CD \$	2405.0
50	608	Monolithic Vertical Curb, Gutter, and Sidewalk (7.5-ft wide)	8.	Sq. Yd.	\$ 225.00 \$	1900.00
51	608	Monolithic Vertical Curb, Gutter, and Sidewalk (8-ft wide)	9.	Sq. Yd.	\$ 236.00 \$	2115.00
52	608	Concrete Driveway Section and Gutter (8" Thick) (CDOT Class D, 4500 psi Mix at 28-days)	22.	Sq. Yd.	5_125,00_5	2750.0
53	608	Cap Top Half of Sewer Pipe in Concrete per City Std. Detail GU-04 (20' long) (If necessary)	4,	Each	\$ 2725.00\$	2725.00
54	614	Concrete Barrier (Temporary) (Sewer Trench Protection along 1st Street) (Contractor shall provide and move barricades with the installation of the sewer line)	200.	Lin. Ft.	\$_36.50 \$	7300.00
55	620	Portable Sanitary Facility	2.	Each	\$ 195.00 \$	390.00
56	625	Construction Surveying (Includes As-Built Drawings) (1st Street & Shadow Lake Only)	1.	Lump Sum	\$ 3675,00 \$	3675.00
57	626	Mobilization (1st Street & Shadow Lake Only)	4.	Lump Sum	\$ 2011520 5	20115,00
58	627	Pavement Marking Paint (Water Based) (Single White Line) (Match Existing) (Pufferbelly Restaurant Parking Lot)	125.	Lin. Ft.	5 <u>0.34</u> 5	42.50

Item No.	CDOT, City Ref.	Description	Quantity	Units	Unit Price	Total Price
59	627	Pavement Marking Paint (Water Based) (Dashed White Line Marking) (1st Street) (Match Existing Dashed Lines)	1,260.	Lin, Ft.	5 <i>0.34</i> 5	4284.40
60	627	Preformed Thermoplastic Pavement Marking (Xwalk-Stop Line) (1st Street Intersections)	162.	Sq. Ft.	5_16.00 5	2592.00
61	630	Traffic Control Plan	1.	Lump Sum	5_225105	225.00
62	630	Traffic Control (Complete in Place)	1.	Lump Sum	5 13, CDOOS	13,00000
63	630	Flagging	1,500.	Hour	\$ 28.25 \$	42,375,0
64	Pump	Bypass Sewage Pumping (As deemed necessary by City or Contractor)	1.	Lump Sum	\$ 1356,00 \$	1356,0
65				-		
66		Lakeside Sewer Replacement Bid Items: (Bid Items below pertain only to the Lakeside Sewer Replacement Only)				
67	108.2	4" Sewer Pipe Service (SDR-35 PVC) (Includes cost of connection to the existing sewer service line)	50,	Lin. Ft.	\$ 42,00 \$	2100.00
68	108.2	6" Gravity Sewer Pipe (SDR-35 PVC) (Includes cost of connection to the existing sewer pipe and/or manhole) (Use MaxAdaptor Coupling for pipe connection or approved equal)	12.	Lin. Ft.	5 100.00 B	1200.00
69	108.2	8" Gravity Sewer Pipe (SDR-35 PVC) (Includes cost of connection to the existing sewer pipe and/or manhole) (Use MaxAdaptor Coupling for pipe connection or approved equal)	610.	Lin, Ft.	3_26.76 S	16,317.50
70	108.2	24" Storm Drain Pipe (CMP)	15.	Lin. Ft.	\$ 110,00 \$	1650.00
71	108.2	Imported Trench Backfill (Class 3) (Includes haul and disposal of unsuitable excavated material) (Assumed material unit weight = 133 lbs/ft ³)	300.	Ton	\$ <u>27.00</u> \$_	8100.00
72	108.3	8" x 4" Sewer Service Tap (Full Body Wye) (Includes Wye and all fittings required to align and connect the sewer service pipe to the sewer tap)	1.	Each	\$_200.00 \$_	200.00

	Item	CDOT.	Addend	iuiii #2			
1	No.	City Ref.	Description	Quantity	Units	Unit Price Total Price	1
	73	108,3	8" x 6" Sewer Service Tap (Full Body Wye) (Includes Wye and all fittings required to align and connect the sewer service pipe to the sewer tap)	1.	Each	\$ 285.00 \$ 286.00	0
	74	108.3	6" 45-degree Elbow (GxG) (Lakeside Sewer Drop Manholes)	1.	Each	\$ 115.00 \$ 115.00	
	75	108.3	6" x 6" Wye Fitting (Full Body Wye) (GxGxG) (Lakeside Sewer Drop Manholes)	1.	Each	5 140,00 5 140.00	
	76	108.3	8" 45-degree Elbow (GxG) (Lakeside Sewer Drop Manholes)	2.	Each	\$ 170.00 \$ 340.00)
	77	108.3	8" x 8" Wye Fitting (Full Body Wye) (GxGxG) (Lakeside Sewer Drop Manholes)	2.	Each	\$ 230.00 \$ 460.00)
	78	108.3	Install 2-way Sewer Service Cleanout and Ring and Cover (Castings Inc. CO-8030-CI or Approved Equal) (Includes concrete collar in unpaved areas per City Std. Detail SS-07)	2.	Each	\$ 285.00 \$ 570.00	i.
	79	108.5	Sanitary Sewer Basic Manhole (48" I.D.) (Includes connection of adjacent sewer line, forming inverts and adjusting to final grade. (See City Std. Detail SS-02)	3,	Each	\$ 2810.00\$ 8430.0	D
	80	108.5	Sanitary Sewer Basic Drop Manhole (48" I.D.) (Includes connection of adjacent sewer line, forming inverts and adjusting to final grade. (See City Std. Detail SS-02)	2.	Each	\$ 4925.00 \$ 9850.00	2
	81	108.5	Manhole Barrel Section (D>5') (48" I.D.)	9.	Vert. Ft.	\$ 155.00 \$ 1395,a	>
	82	108.7	Granular Stabilization Material (Type B) (Crushed Rock) (18" Thick Min.) (Includes haul and disposal of unsuitable excavated material) (Assumed Unit Weight = 138 lbs/ft ³)	150,	Ton	5 24,00 5 3600.a	0
	83	202	Abandon Pipe (Abandon pipe by plugging ends with concrete)	6.	Each	\$ 85.00 \$ 510.00	
	84	202	Abandon Manhole (Includes removal of cone section, ring & cover, and filling remaining barrel sections with flow-fill material)	t	Each	s_455.00 s_455.00	
	85	202	Removal of Existing Pipe (Size & type as shown on plans)	144.	Lin. Ft.	5_5,55_ 5_799,20	
	86	202	Removal of Asphalt Mat (Full Depth) BF-2 (7 of 9	45.	Sq. Yd.	5_12.50 5_832.50	

Item No.	CDOT, City Ref.	Description	Quantity		Unit Price	Total Price
87	202	Removal of Asphalt Mat (Planing) (2" Thick for T-Top Section)	20.	Sq. Yd.	5 14.10 S_	282.00
88	202	Removal of Concrete (Includes, but not limited to, curb, gutter, sidewalk, driveway, slabs, V-pans, curb ramps, intersection corners, aprons, landscape borders, and concrete walls)	117.	Sq. Yd.	5_7.80_5_	912.60
89	202	Removal of Sod	630.	Sq. Ft.	5 1.00 s_	1260.00
90	202	Removal of Tree (Size as shown on Plans)	3.	Each	3 545,003	1636.00
91	202	Removal of Shrub/Bush	5.	Each	5 110.00 \$	550,00
92	202	Removal of Tree Stump	2.	Each	\$ 230.00 \$	460,00
93	202	Removal of Manhole (Price to include plugging existing abandoned pipes and removal and disposal of concrete sections)	4.	Each	s_590.00s_	2360.00
94	206	Structure Backfill (Flow-Fill)	15.	Cu. Yd.	5 102.00 5	1530,00
95	208	Storm Drain Inlet Protection (Silt-Sack Style or Approved Equal) (Includes Maintenance & Removal of Debris, & Removal of Inlet Protection)	2.	Each	\$_180.00 \$_	360.00
96	208	Concrete Washout Facility	1.	Lump Sum	5 565.00 5	565.40
97	210	Reset/Repair Sprinkler System (Complete in Place) (Lakeside Park Area)	1.	Lump Sum	5_1415,005_	1415.00
98	210	Reset Sign	£.	Each	\$ 105,00 \$_	105.00
99	212	Re-Sod Area as Shown (Includes 6" Thick Imported Topsoil placed prior to sod placement)	630,	Sq. Ft.	\$_1.55_\$_	976.50
100	304	Aggregate Base Course (Class 6) (4" thick) (Lakeside Surface Treatment)	200.	Sq. Yd.	5 10.00 s	2400
101	304	Aggregate Base Course (Class 6) (8" thick) (Basketball Court)	93.	Sq. Yd.	5_21.00 5_	1953.0
102	304	Aggregate Base Course (Class 6) (15" thick) (Lakeside Court)	44,	Sq. Yd.	5 27.50 S_	1210.00
103	401	Cold Mix Asphalt (Temporary Patching) (3" Thick) (To be used on Lakeside Court)	44.	Sq. Yd.	5 94.50 B	418.0

Item	CDOT,	Addend	Jum #2	03	
No.		Description	Quantity	Units	Unit Price Total Price
104	401	Hot Bituminous Pavement (Patching) (2" Thick) (Grading SX, PG 64-22) (GYR.=75) (One 2" Top Mat) (T-Top)	20.	Sq. Yd.	5 62,00 6 1240,00
105	401	Hot Bituminous Pavement (Patching) (3" Thick) (Grading SX, PG 64-22) (GYR.=75) (One 3" Lift)	44.	Sq. Yd.	3 62.40 5 2728.00
106	407	Emulsified Asphalt (Tack Coat)	6.	Gallon	5 11.50 5 69,00
107	608	Concrete Pavement (Basketball Court) (6" Thick) (Class D, 4500 psi Mix at 28-days) (Includes #5 tie-bars at 12" O.C. spacing) (Joints shall be sealed with an approved joint sealant) (See City Std. Detail C-32 for concrete patch details)	93.	Sq. Yd.	3_115.00 5_10695.00
108	608	Monolithic Vertical Curb, Gutter, and Sidewalk (6.5-ft wide)	24.	Sq. Yd.	\$ 200.00 \$ 4800.00
109	620	Portable Sanitary Facility	1.	Each	\$ 95.00 \$ 95.00
110	625	Construction Surveying (Includes As-Built Drawings) (Lakeside Sewer Only)	1.	Lump Sum	5 1975 LES 1975.CD
111	626	Mobilization (Lakeside Sewer Only)	1.,	Lump Sum	5 3000 as 3000.00
112	630	Traffic Control Plan (Lakeside Sewer Only)	1_	Lump Sum	\$ 225,00 \$ 225,00
113	630	Traffic Control (Complete in Place) (Lakeside Sewer Only)	1.	Lump Sum	5 2825,005 2825.00
114	Pump	Bypass Sewage Pumping (As deemed necessary by City or Contractor)	1.	Lump Sum	5 1525.00 5 1525.00
MCR		Minor Contract Revisions	***		\$ 75,000.00
			Bi	d Amount:	\$ 719 447.2
			Bi	d Amount:	\$ 719,447.

Bid Amount:

Seven hundred eighteen thousand four hundred Codysours 20 dollars

Contractor Name:

M.A. Concrete Construction, Inc.

Contractor Address:

2323 River Road G.J., CO 81505

Contractor Phone #:

970-243-3221

BF-2 (9 of 9)

The undersigned Bidder proposes to subcontract the following portion of Work:

Name & address of Sub-Contractor	Description of work to be performed	% of Contract
Asphalt Specialties G.J. CO	Asphilt	9.5
Gard Valley Traffic Control 6.I.CO	Traffic Control	7.5
Sierre Convete 65.00	Concrete	3_

The undersigned Bidder acknowledges the right of the City to reject any and all Bids submitted and to waive informalities and irregularities therein in the City's sole discretion.

By submission of the Bid, each Bidder certifies, and in the case of a joint Bid each party thereto certifies as to his own organization, that this Bid has been arrived at independently, without collusion, consultation, communication, or agreement as to any matter relating to this Bid with any other Bidder or with any competitor.

BID BOND

KNOW ALL MEN BY THESE PRESENTS,	
that we, M.A. Concrete Construction, Inc.	(an individual,
a partnership, X_a corporation incorporated in the State of	CO as Principal,
and Western Surety Company	(incorporated in the
State of SD) as Surety, are held and firmly	bound unto the City of Grand
Junction, Colorado, (hereinafter called "City") in the penal sum of dollars (\$	The state of the s
payment of which sum we bind ourselves, our heirs, executors assigns, jointly and severally, firmly by these presents.	, administrators, successors, and
THE CONDITION OF THIS OBLIGATION IS SUCH, that submitted the accompanying Bid dated September 1, 2020 Sewer Line Replacement Project	

WHEREAS, the City has required as a condition for receiving said Bid that the Principal deposit with the City either a cashier's check or a certified check equivalent to not less than five percent of the amount of said Bid or in lieu thereof furnish a Bid Bond for said amount conditioned that in event of a failure to execute the proposed Contract for such construction and to provide the required Performance and Payment Bonds and Insurance Certificates if the Contract be awarded to the Bidder, that said sum be paid immediately to the City as Liquidated Damages and not as a penalty for the Principal's failure to perform.

(the Project) for the City and

NOW, THEREFORE, if the Principal shall, within the period specified therefore, on the attached prescribed forms presented to the Bidder for signature, enter into a written Contract with the City in accordance with said Bid as accepted, and give Performance and Payment Bonds with good and sufficient Surety, or Sureties, as may be required upon the forms prescribed by the City, for the faithful performance and the proper fulfillment of said Contract, provide Certificates of Insurance as required by said Contract, and provide all other information and documentation required by the Contract Documents, then this obligation shall be void and of no effect, otherwise to remain in full force and effect. In the event suit is brought upon this bond by the City and the City prevails, the principal and surety shall pay all costs incurred by the City in such suit, including reasonable attorneys' fees and costs to be fixed by the Court.

IN WITNESS WHEREOF, the above bound parties have executed this instrument under their several seals the name and corporate seal of each corporate party being hereto affixed and duly signed by its undersigned representative pursuant to authority of its governing board.

Dated this_	1st day of September , 2020	
Principal:	M.A. Concrete Construction, Inc.	
Address:	2323 River Road	156 -
	Grand Junction, CO 81505	12 2 2
Signed:	By: Cindy Chycanaga	(seal)
Title:	Vice Pasidoot	
Surety:	Western Surety Company	
Address:	151 N. Franklin Street	W. Company
	Chicago, IL 60606	
Signed:	By: The Marie fonts	(seal)
Title:	Tina Marie Post Attorney-in-Fact	
		The second second

INSTRUCTIONS FOR COMPLETING BID BOND

- The full legal name and residence of each individual executing this Bond as Principal must be inserted in the first paragraph.
- If the Principal is a partnership, the full name of the partnership and all individuals must be inserted in the first paragraph which must recite that individuals are partners composing the partnership, and all partners must execute the Bond as individuals.
- The State of incorporation of each corporate Principal or Surety to the Bond must be inserted in the first paragraph and the Bond must be executed under the corporate seal of said party attested by its secretary or other appropriate officer.
- Attach a copy of the power-of-attorney for the Surety's agent.

Western Surety Company

POWER OF ATTORNEY APPOINTING INDIVIDUAL ATTORNEY-IN-FACT

Know All Men By These Presents, That WESTERN SURETY COMPANY, a South Dakota corporation, is a duly organized and existing corporation having its principal office in the City of Sioux Falls, and State of South Dakota, and that it does by virtue of the signature and seal herein affixed hereby make, constitute and appoint

Jody L Anderson, Evan E Moody, Karen A Feggestad, Bradley J Moody, Tina Marie Post, Elizabeth Ostblom, Individually

of Denver, CO, its true and lawful Attorney(s) in-Fact with full power and authority hereby conferred to sign, seal and execute for and on its behalf bonds, undertakings and other obligatory instruments of similar nature

- In Unlimited Amounts -

and to bind it thereby as fully and to the same extent as if such instruments were signed by a duly authorized officer of the corporation and all the acts of said.

Attorney, pursuant to the authority hereby given, are hereby ratified and confirmed.

This Power of Attorney is made and executed pursuant to and by authority of the By-Law printed on the reverse hereof, duly adopted, as indicated, by the shareholders of the corporation.

In Witness Whereof, WESTERN SURETY COMPANY has caused these presents to be signed by its Vice President and its corporate seal to be bereto affixed on this 17th day of July, 2019.

WESTERN SURETY COMPANY

Paul T. Bruffat, Vice President

State of South Dakota County of Minnehalia } "

On this 17th day of July, 2019, before me personally came Paul T. Bruffat, to me known, who, being by me duly sworn, did depose and say: that he resides in the City of Sioux Falls, State of South Dakota; that he is the Vice President of WESTERN SURETY COMPANY described in and which executed the above instrument; that he knows the seal of said corporation; that the seal affixed to the said instrument is such corporate seal; that it was so affixed pursuant to authority given by the Board of Directors of said corporation and that he signed his name thereto pursuant to like authority, and acknowledges same to be the act and deed of said corporation.

My commission expires

June 23, 2021

J. MOHR
WOTARY PUBLIC CON
SOUTH DANGER CON

J. Mohr, Notary Public

CERTIFICATE



WESTERN SURETY COMPANY

1 Joh

L. Nelson, Assistant Secretary

Form F4280-7-2012

Go to www.cnasurety.com > Owner / Obligee Services > Validate Bond Coverage, if you want to verify bond authenticity.



CERTIFICATE OF LIABILITY INSURANCE

DATE (MM/DD/YYYY) 09/01/2020

THIS CERTIFICATE IS ISSUED AS A MATTER OF INFORMATION ONLY AND CONFERS NO RIGHTS UPON THE CERTIFICATE HOLDER. THIS CERTIFICATE DOES NOT AFFIRMATIVELY OR NEGATIVELY AMEND, EXTEND OR ALTER THE COVERAGE AFFORDED BY THE POLICIES BELOW. THIS CERTIFICATE OF INSURANCE DOES NOT CONSTITUTE A CONTRACT BETWEEN THE ISSUING INSURER(S), AUTHORIZED REPRESENTATIVE OR PRODUCER, AND THE CERTIFICATE HOLDER.

IMPORTANT: If the certificate holder is an ADDITIONAL INSURED, the policy(ies) must have ADDITIONAL INSURED provisions or be endorsed. If SUBROGATION IS WAIVED, subject to the terms and conditions of the policy, certain policies may require an endorsement. A statement on this certificate does not confer rights to the certificate holder in lieu of such endorsement(s).

PRODUCER		NAME: Tina Post		
Moody-Valley Insurance Agency			242-1894	
760 Horizon Drive, Suite 302		PHONE (970) 248-8300 FAX (A/C, No): (970) E-MAIL ADDRESS: tina post@moodyins.com		
		INSURER(S) AFFORDING COVERAGE	NAIC #	
Grand Junction	CO 81506	INSURER A : BITCO National Insurance Company	20109	
INSURED		INSURER B : BITCO General Insurance Corporation	20095	
M. A. Concrete Construction, Inc.		INSURER C: Pinnacol Assurance	41190	
P O Box 1968		INSURER D : Continental Insurance Company	35289	
		INSURERE		
Grand Junction	CO 81502	INSURER F		

COVERAGES CERTIFICATE NUMBER: 19/20 Master REVISION NUMBER:

THIS IS TO CERTIFY THAT THE POLICIES OF INSURANCE LISTED BELOW HAVE BEEN ISSUED TO THE INSURED NAMED ABOVE FOR THE POLICY PERIOD INDICATED. NOTWITHSTANDING ANY REQUIREMENT, TERM OR CONDITION OF ANY CONTRACT OR OTHER DOCUMENT WITH RESPECT TO WHICH THIS CERTIFICATE MAY BE ISSUED OR MAY PERTAIN, THE INSURANCE AFFORDED BY THE POLICIES DESCRIBED HEREIN IS SUBJECT TO ALL THE TERMS, EXCLUSIONS AND CONDITIONS OF SUCH POLICIES. LIMITS SHOWN MAY HAVE BEEN REDUCED BY PAID CLAIMS.

ISR TR	TYPE OF INSURANCE	INSO W	POLICY NUMBER	POLICY EFF (MM/DO/YYYY)	(MM/DD/YYYY)	LIMIT	8
1	COMMERCIAL GENERAL LIABILITY CLAIMS-MADE OCCUR					EACH OCCURRENCE DAMAGE TO RENTED PREMISES (Ex occurrence)	\$ 1,000,000 \$ 300,000
			100000		130	MED EXP (Any one person)	\$ 10,000
A			CLP3688584	12/01/2019	12/01/2020	PERSONAL & ADV INJURY	3 1,000,000
	GENL AGGREGATE LIMIT APPLIES PER					GENERAL AGGREGATE	\$ 2,000,000
	POLICY X PRO-					PRODUCTS - COMPJOP AGG	\$ 2,000,000
	OTHER					Employee Benefits	\$ 1,000,000
7	AUTOMOBILE LIABILITY					COMBINED SINGLE LIMIT (Ea accident)	1,000,000
	X ANY AUTO				The second second	BODILY INJURY (Per person)	5
В	OWNED SCHEDULED AUTOS		CAP3688584	12/01/2019	12/01/2020	BODILY INJURY (Per accident)	1
	HIRED NON-OWNED AUTOS ONLY					PROPERTY DAMAGE (Per accident)	1
						Medical payments	1 5,000
	✓ UMBRELLA LIAB ✓ OCCUR		Or house It.			EACH OCCURRENCE	\$ 2,000,000
В	EXCESS LIAB CLAIMS-MADE		CUP2617942	12/01/2019	12/01/2020	AGGREGATE	3 2,000,000
	DED X RETENTION \$ 10,000	-					5
	WORKERS COMPENSATION AND EMPLOYERS' LIABILITY					X PER OTH ER	
0	ANY PROPRIETOR/PARTNER/EXECUTIVE Y N		4195192	09/01/2020	09/01/2021	E.L. EACH ACCIDENT	\$ 1,000,000
	(Mandatory in NH)		E.L. DISEA	E L DISEASE - EA EMPLOYEE	\$ 1,000,000		
If yes, describe under DESCRIPTION OF OPERATION	DESCRIPTION OF OPERATIONS SMOW	-				EL DISEASE POLICY LIMIT	\$ 1,000,000
0	Excess Liability		6045636010	12/01/2019	12/01/2020	Limit	3,000,000

DESCRIPTION OF OPERATIONS / LOCATIONS / VEHICLES (ACORD 101, Additional Remarks Schedule, may be attached if more space is required)

Bid Bond 2020 Sewer Line Replacement Project

CERTIFICATE HOLDER		CANCELLATION
City of Grand Junction 250 N 5th St		SHOULD ANY OF THE ABOVE DESCRIBED POLICIES BE CANCELLED BEFORE THE EXPIRATION DATE THEREOF, NOTICE WILL BE DELIVERED IN ACCORDANCE WITH THE POLICY PROVISIONS.
2501130131		AUTHORIZED REPRESENTATIVE
Grand Junction	CO 81501	Moody-Valley Insulance Agency

© 1988-2015 ACORD CORPORATION. All rights reserved.

AGENCY CUSTOMER ID:

00	no	20	70	
ww	ME	64	14	

LOC#:



ADDITIONAL REMARKS SCHEDULE

Page

AGENCY Moody-Valley Insurance Agency		M. A. Concrete Construction, Inc.	
POLICY NUMBER			
CARRIER	NAIC CODE		
		EFFECTIVE DATE:	

ADDITIONAL REMARKS

THIS ADDITIONAL REMARKS FORM IS A SCHEDULE TO ACORD FORM,

FORM NUMBER: 25

FORM TITLE: Certificate of Liability Insurance: Notes

CONTRACTUAL LIABILITY APPLIES PER POLICY TERMS AND CONDITIONS

General Liability:

Blanket Additional Insured status applies only to the extent provided in form GL3085 09/11 when required by written contract. Blanket Waiver of Subrogation applies only to the extent provided in form GL3085 09/11 when required by written contract. Primary and Non-Contributory status only to the extent provided in form GL3085 09/11 when required by written contract. Designated Project General Aggregate applies only to the extent provided in form GL3085 09/11 when required by written contract.

Auto Liability:

Blanket Additional Insured status applies only to the extent provided in form AP0401 10/17 when required by written contract. Blanket Waiver of Subrogation applies only to the extent provided in form AP0401 10/17 when required by written contract. Primary and Non-Contributory status only to the extent provided in form AP0401 10/17 when required by written contract.

Umbrella Liability:

Excess Liability policy is on a follow form basis for the following underlying insurance coverages; General Liability, Automobile Liability, and Employers Liability. Additional insured status will follow when required by written contract.

Excess Liability:

Excess Liability policy is on a follow form basis for the following underlying insurance coverages: Umbrella Liability. Additional insured status will follow when required by written contract.

Worker's Compensation:

359-B From Attached Includes Blanket Waiver of Subrogation. Status applies when required by written contract.

IMPORTANT:

The policy forms referenced will be sent via email only. To obtain copies, please send your request with the email address to certrequestgi@moodyins.com