

**Purchasing Division** 

# Invitation for Bid IFB-4905-21-SH

## POMONA PARK IRRIGATION PIPE & SUPPLIES

## **Responses Due:**

August 25, 2021 prior to 2:30 P.M. Local Time

Accepting Electronic Responses Only
Responses Only Submitted Through the Rocky Mountain EPurchasing www.bidnetdirect.com/colorado

(Purchasing Representative does not have access or control of the vendor side of RMEPS. If website or other problems arise during response submission, vendor <u>MUST</u> contact RMEPS to resolve issue prior to the response deadline. 800-835-4603)

#### **Purchasing Representative:**

Susan Hyatt, Senior Buyer susanh@gicity.org Phone (970) 244-1513

NOTE: All City solicitation openings will continue to be held virtually.

This document has been developed specifically to solicit competitive responses for this solicitation, and may not be the same as previous City of Grand Junction solicitations. All vendors are urged to thoroughly review this solicitation prior to responding. Submittal by **FAX, EMAIL or HARD COPY IS NOT ACCEPTABLE** for this solicitation.

# **Invitation for Bids**

## **Table of Contents**

struction to	Bidders
S	struction to

Section 2 General Contract Conditions

Section 3 Statement of Work

Section 4 Bid Form

Price Proposal/Bid Schedule Form

### 1. Instructions to Bidders

1.1. Purpose: The City of Grand Junction is soliciting competitive bids from qualified and interested companies for all labor, equipment, and materials required to provide and deliver pipe and related supplies for Pomona Park located at 588 25-1/2 Road, Grand Junction, CO 81505. All dimensions and scope of work should be verified by Bidders prior to submission of bids.

The City would like to remind all Contractors, Sub-Contractors, Vendors, Suppliers, Manufacturers, Service Providers, etc. that (with the exception of Pre-Bid or Site Visit Meetings) all questions, inquiries, comments, or communication pertaining to any formal solicitation (whether process, specifications, scope, etc.) must be directed (in writing) to the Purchasing Agent assigned to the project or Purchasing Division. Direct communication with the City assigned Project Managers/Engineers is not appropriate for public procurement, and may result in disqualification.

- **1.2. The Owner:** The Owner is the City of Grand Junction, Colorado and is referred to throughout this Solicitation. The term Owner means the Owner or his authorized representative.
- **1.3. Procurement Process:** Procurement processes shall be governed by the most current version of the City of Grand Junction <a href="Purchasing Policy and Procedure Manual">Purchasing Policy and Procedure Manual</a>.
- 1.4. Submission: Each proposal shall be submitted in electronic format only, and only through the Rocky Mountain E-Purchasing (BidNet Colorado) website, www.bidnetdirect.com/colorado. The uploaded response shall be a single PDF document with all required information included. This site offers both "free" and "paying" registration options that allow for full access of the Owner's documents and for electronic submission of proposals. (Note: "free" registration may take up to 24 hours to process. Please Plan accordingly.) Please view our "Electronic Vendor Registration Guide" at <a href="https://www.gjcity.org/501/Purchasing-Bids">www.gjcity.org/501/Purchasing-Bids</a> for details. (Purchasing Representative does not have access or control of the vendor side of RMEPS. If website or other problems arise during response submission, vendor <a href="https://www.gicty.org/sonton.org/MUST">MUST</a> contact RMEPS to resolve issue prior to the response deadline. 800-835-4603)

Please join the virtual Pomona Park Irrigation Pipe & Supplies IFB-4905-21-SH Bid Opening on GoToConnect from your computer using the Chrome browser. <a href="https://app.goto.com/meet/952235645">https://app.goto.com/meet/952235645</a>
You can also dial in using your phone.

Dial-In

**Access Code** 

(646) 749-3335

952-235-645

**1.5. Printed Form for Price Bid:** All Price Bids must be made upon the Bid Form attached and should give the amounts both in words and in figures and must be signed and acknowledged by the bidder.

Bidder shall specify a unit price in figures for each pay item for which a quantity is given and shall provide the products (in numbers) of the respective unit prices and quantities in the Extended Amount column. The total Bid price shall be equal to the sum of all extended amount prices. When an item in the Price Bid Schedule provides a choice to be made by the Offeror, Offeror's choice shall be indicated in accordance with the specifications for that particular item and thereafter no further choice shall be permitted.

Where the unit of a pay item is lump sum, the lump sum amount shall be shown in the "extended amount" column and included in the summation of the total Bid.

All blank spaces in the Price Bid Schedule must be properly filled out.

Bids by corporations must be executed in the corporate name by the president or vice president or other corporate office accompanied by evidence of authority to sign. The corporate address and state of incorporation shall be shown below the signature.

Bids by partnerships must be executed in the partnership name and signed by a partner whose title must appear under the signature and the official address of the partnership must be shown below the signature.

All names must be typed or printed below the signature.

The Offeror's Bid shall contain an acknowledgement of receipt of all Addenda, the numbers of which shall be filled in on the Contractor's Bid Form.

The contact information to which communications regarding the Bid are to be directed must be shown.

- **1.6. Exclusions:** No oral, telephonic, emailed, or facsimile bid will be considered
- **1.7. Contract Documents:** The complete IFB and bidder's response compose the Contract Documents. Copies of these documents can be obtained from the City Purchasing website at <a href="https://www.gicity.org/501/Purchasing-Bids">www.gicity.org/501/Purchasing-Bids</a>.
- **1.8. Examination of Specifications:** Bidders shall thoroughly examine and be familiar with the project Statement of Work. The failure or omission of any Bidder to receive or examine any form, addendum, or other document shall in no way relieve any Bidder from any obligation with respect to his bid. The submission of a bid shall be taken as evidence of compliance with this section.
- **1.9.** Questions Regarding Statement of Work: Any information relative to interpretation of Scope of Work or specifications shall be requested of the Purchasing Representative, in writing, in ample time prior to the response time.
- 1.10. Addenda & Interpretations: All Questions shall be submitted in writing to the appropriate person as shown in Section 1.1. Any interpretations, corrections and changes to this solicitation or extensions to the opening date shall be made by a written Addendum by the Owner. Sole authority to authorize addenda shall be vested in the Purchasing Representative. Addenda will be issued electronically through the Rocky Mountain E-Purchasing website at <a href="https://www.bidnetdirect.com/colorado">www.bidnetdirect.com/colorado</a>. <a href="https://www.bidnetdirect.com/colorado">Bidders</a> shall acknowledge</a>

- receipt of all addenda in their response and are solely responsible for obtaining all solicitation documents.
- **1.11. Taxes:** The Owner is exempt from State retail and Federal tax. The bid price must be net, exclusive of taxes.
- **1.12. Offers Binding 60 Days:** Unless otherwise specified, all formal offers submitted shall be binding for sixty (60) calendar days following opening date, unless the Bidder, upon request of the Purchasing Representative, agrees to an extension.
- 1.13. Collusion Clause: Each bidder by submitting a bid certifies that it is not party to any collusive action or any action that may be in violation of the Sherman Antitrust Act. Any and all bids shall be rejected if there is evidence or reason for believing that collusion exists among bidders. The Owner may, or may not, accept future bids for the same services or commodities from participants in such collusion.
- 1.14. Public Disclosure Record: If the bidder has knowledge of their employee(s) or sub-contractors having an immediate family relationship with an Owner employee or elected official, the bidder must provide the Purchasing Representative with the name(s) of these individuals. These individuals are required to file an acceptable "Public Disclosure Record", a statement of financial interest, before conducting business with the Owner.
- **1.15. Public Opening:** Responses shall be opened in the City Hall Auditorium 250 North 5th Street, Grand Junction, CO 81501 immediately following the solicitation deadline.

## 2. General Contract Conditions

- 2.1. The Contract: This Invitation for Bid, submitted documents, and any negotiations, when properly accepted by the Owner, shall constitute a contract equally binding between the Owner and Bidder. The contract represents the entire and integrated agreement between the parties hereto and supersedes all prior negotiations, representations, or agreements. The contract may be amended or modified with Change Orders, Field Orders, or Amendment(s).
- 2.2. Execution, Correlation, Intent, and Interpretations: The Contract Documents and/or Purchase Order shall be signed by the Owner (Owner) and Contractor. Owner will provide the contract/purchase order. By executing the contract/purchase order, the Bidder represents that they have familiarized themselves with the local conditions under which the work is to be performed and correlated his observations with the requirements of the Contract Documents. The Contract Documents are complementary, and what is required by anyone, shall be as binding as if required by all. The intention of the documents is to include all labor, materials, equipment, and other items necessary for the proper execution and completion of the scope of work as defined herein. All drawings, specifications and copies furnished by the Owner are, and shall remain, Owner property. They are not to be used on any other project, and with the exception of one contract set for each party to the contract, are to be returned to the owner on request at the completion of the work.
- 2.3. The Owner: The Owner is the City of Grand Junction, Colorado and is referred to throughout the Contract Documents. The term Owner means the Owner or his authorized representative. The Owner shall, at all times, have access to the work wherever it is in preparation or progress. The Contractor shall provide facilities for such access. The Owner will familiarize himself generally with the progress and quality of work and to determine, in general, if the work is proceeding in accordance with the contract documents. The Owner will not be responsible for the acts or omissions of the Contractor, and sub-Contractor, or any of their agents or employees, or any other persons performing any of the work.
- 2.4. Contractor: The Contractor is the person or organization identified as such in the Agreement and is referred to throughout the Contract Documents. The term Contractor means the Contractor or his authorized representative. The Contractor shall carefully study and compare the General Contract Conditions of the Contract, Specification and/or Drawings, Scope of Work, Addenda and Modifications and shall at once report to the Owner any error, inconsistency or omission he may discover. Contractor shall not be liable to the Owner for any damage resulting from such errors, inconsistencies or omissions. The Contractor shall not commence work without clarifying Drawings, Specifications, or Interpretations.
- 2.5. Warranty: The Contractor warrants to the Owner that all materials and equipment furnished under this contract will be new unless otherwise specified, be of good quality, free from faults and defects and in conformance with the Contract Documents. All materials and equipment not so conforming to these standards may be considered defective. If required by Owner, the Contractor shall furnish satisfactory evidence as to the kind and quality of materials and equipment. If within ten (10) days after written notice to the Contractor requesting such repairs or replacement, the Contractor should neglect

to make or undertake with due diligence to the same, the City may make such replacements. All indirect and direct costs of such correction or replacement shall be at the Contractor's expense.

- 2.6. Insurance Requirements: The selected Contractor agrees to procure and maintain, at its own cost, policy(s) of insurance sufficient to insure against all liability, claims, demands, and other obligations assumed by the Contractor pursuant to this Section. Such insurance shall be in addition to any other insurance requirements imposed by this Contract or by law. The Contractor shall not be relieved of any liability, claims, demands, or other obligations assumed pursuant to this Section by reason of its failure to procure or maintain insurance in sufficient amounts, durations, or types. Contractor shall procure and maintain and, if applicable, shall cause any Subcontractor of the Contractor to procure and maintain insurance coverage listed below. Such coverage shall be procured and maintained with forms and insurers acceptable to the Owner. In the case of any claims-made policy, the necessary retroactive dates and extended reporting periods shall be procured to maintain such continuous coverage. Minimum coverage limits shall be as indicated below unless specified otherwise:
  - (a) Worker Compensation: Contractor shall comply with all State of Colorado Regulations concerning Workers' Compensation insurance coverage.
  - (b) General Liability insurance with minimum limits of:

ONE MILLION DOLLARS (\$1,000,000) each occurrence and ONE MILLION DOLLARS (\$1,000,000) per job aggregate.

The policy shall be applicable to all premises and operations. The policy shall include coverage for bodily injury, broad form property damage (including completed operations), personal injury (including coverage for contractual and employee acts), blanket contractual, products, and completed operations. The policy shall include coverage for explosion, collapse, and underground hazards. The policy shall contain a severability of interests provision.

(c) Comprehensive Automobile Liability insurance with minimum limits for bodily injury and property damage of not less than:

ONE MILLION DOLLARS (\$1,000,000) each occurrence and ONE MILLION DOLLARS (\$1,000,000) aggregate

With respect to each of Contractors owned, hired, or non-owned vehicles assigned to be used in performance of the Work. The policy shall contain a severability of interests provision. The policies required by paragraph (b) above shall be endorsed to include the Owner, and the Owner's officers and employees as additional insureds. Every policy required above shall be primary insurance, and any insurance carried by the Owner, its officers, or its employees, or carried by or provided through any insurance pool of the Owner, shall be excess and not contributory insurance to that provided by Bidder. No additional insured endorsement to any required policy shall contain any exclusion for bodily injury or property damage arising from completed operations. The Bidder shall be solely responsible for any deductible losses under any policy required above.

- 2.7. Indemnification: The Contractor shall defend, indemnify and save harmless the Owner, and all its officers, employees, insurers, and self-insurance pool, from and against all liability, suits, actions, or other claims of any character, name and description brought for or on account of any injuries or damages received or sustained by any person, persons, or property on account of any negligent act or fault of the Contractor, or of any Contractor's agent, employee, sub-contractor or supplier in the execution of, or performance under, any contract which may result from proposal award. Contractor shall pay any judgment with cost which may be obtained against the Owner growing out of such injury or damages.
- **2.8. Miscellaneous Conditions:** <u>Material Availability</u>: Contractors must accept responsibility for verification of material availability, production schedules, and other pertinent data prior to submission of bid. It is the responsibility of the bidder to notify the Owner immediately if materials specified are discontinued, replaced, or not available for an extended period of time.
- 2.9. OSHA Standards: All bidders agree and warrant that services performed in response to this invitation shall conform to the standards declared by the US Department of Labor under the Occupational Safety and Health Act of 1970 (OSHA). In the event the services do not conform to OSHA standards, the Owner may require the services to be redone at no additional expense to the Owner.
- **2.10.** Time: The Contract Time is the period of time allotted in the Contract Documents for completion of product/material receipt. The date of commencement of the contract is the date established in the Contract Documents.
- 2.11. Payment & Completion: The Contract Sum is stated in the Contract and is the total amount payable by the Owner to the Contractor for the products/materials under the Contract Documents. Upon receipt of the products/materials or written notice that the products/materials is ready for final inspection and acceptance and upon receipt of application for payment, the Owner's Project Manager will promptly make such inspection and, when he finds the products/materials acceptable under the Contract Documents and the Contract fully performed, the Owner shall make payment in the manner provided in the Contract Documents.
- 2.12. Protection of Persons & Property: The Contractor shall comply with all applicable laws, ordinances, rules, regulations and orders of any public authority having jurisdiction for the safety of persons or property or to protect them from damage, injury or loss. Contractor shall erect and maintain, as required by existing safeguards for safety and protection, and all reasonable precautions, including posting danger signs or other warnings against hazards promulgating safety regulations and notifying owners and users of adjacent utilities. When or where any direct or indirect damage or injury is done to public or private property by or on account of any act, omission, neglect, or misconduct by the Contractor in the execution of the Contract, or in consequence of the non-execution thereof, the Contractor shall restore, at their own expense, such property to a condition similar or equal to that existing before such damage or injury was done, by repairing, rebuilding, or otherwise restoring as may be directed, or they shall make good such damage or injury in an acceptable manner.

- **2.19.** Change Order/Amendment: No oral statement of any person shall modify or otherwise change, or affect the terms, conditions or specifications stated in the resulting contract. All Change Orders/Amendments to the contract shall be made in writing by the Owner.
- **2.20. Assignment:** The Contractor shall not sell, assign, transfer or convey any contract resulting from this Solicitation, in whole or in part, without the prior written approval from the Owner.
- **2.21. Cancelation of Solicitation:** Any solicitation may be canceled by the Owner or any solicitation response by a vendor may be rejected in whole or in part when it is in the best interest of the Owner.
- **2.22.** Compliance with Laws: Bids must comply with all Federal, State, County and local laws governing or covering this type of service and the fulfillment of all ADA (Americans with Disabilities Act) requirements.
- 2.23. Confidentiality: All materials submitted in response to this Solicitation shall ultimately become public record and shall be subject to inspection after contract award. "Proprietary or Confidential Information" is defined as any information that is not generally known to competitors and which provides a competitive advantage. Unrestricted disclosure of proprietary information places it in the public domain. Only submittal information clearly identified with the words "Confidential Disclosure" and uploaded as a separate document shall establish a confidential, proprietary relationship. Any material to be treated as confidential or proprietary in nature must include a justification for the request. The request shall be reviewed and either approved or denied by the Owner. If denied, the proposer shall have the opportunity to withdraw its entire proposal, or to remove the confidential or proprietary restrictions. Neither cost nor pricing information nor the total response shall be considered confidential or proprietary.
- **2.24.** Conflict of Interest: No public official and/or Owner employee shall have interest in any contract resulting from this Solicitation.
- **2.25. Contract Termination**: This contract shall remain in effect until any of the following occurs: (1) contract expires; (2) completion of work; (3) acceptance of work or, (4) for convenience terminated by either party with a written *Notice of Cancellation* stating therein the reasons for such cancellation and the effective date of cancellation.
- **2.26. Employment Discrimination:** During the performance of any services per agreement with the Owner, the Contractor, by submitting a response, agrees to the following conditions:
  - 2.26.1. The Contractor shall not discriminate against any employee or applicant for employment because of race, religion, color, sex, age, handicap, or national origin except when such condition is a legitimate occupational qualification reasonably necessary for the normal operations of the Contractor. The Contractor agrees to post in conspicuous places, visible to employees and applicants for employment, notices setting forth the provisions of this nondiscrimination clause.

- **2.26.2.** The Contractor, in all solicitations or advertisements for employees placed by or on behalf of the Contractor, shall state that such Contractor is an Equal Opportunity Employer.
- **2.26.3.** Notices, advertisements, and solicitations placed in accordance with federal law, rule, or regulation shall be deemed sufficient for the purpose of meeting the requirements of this section.
- **2.27.** Immigration Reform and Control Act of 1986 and Immigration Compliance: The Contractor certifies that it does not and will not during the performance of the contract employ workers without authorization or otherwise violate the provisions of the Federal Immigration Reform and Control Act of 1986 and/or the immigration compliance requirements of State of Colorado C.R.S. § 8-17.5-101, et.seq. (House Bill 06-1343).
- **2.28. Ethics:** The Contractor shall not accept or offer gifts or anything of value nor enter into any business arrangement with any employee, official, or agent of the Owner.
- **2.29.** Failure to Deliver: In the event of failure of the Contractor to deliver products/materials in accordance with the contract terms and conditions, the Owner, after due oral or written notice, may procure the products/materials from other sources and hold the Contractor responsible for any costs resulting in additional purchase and administrative services. This remedy shall be in addition to any other remedies that the Owner may have.
- **2.30.** Failure to Enforce: Failure by the Owner at any time to enforce the provisions of the contract shall not be construed as a waiver of any such provisions. Such failure to enforce shall not affect the validity of the contract or any part thereof or the right of the Owner to enforce any provision at any time in accordance with its terms.
- **2.31. Force Majeure:** The Contractor shall not be held responsible for failure to perform the duties and responsibilities imposed by the contract due to legal strikes, fires, riots, rebellions, and acts of God beyond the control of the Contractor, unless otherwise specified in the contract.
- 2.32. Independent Contractor: The Contractor shall be legally considered an Independent Contractor and neither the Contractor nor its employees shall, under any circumstances, be considered servants or agents of the Owner. The Owner shall be at no time legally responsible for any negligence or other wrongdoing by the Contractor, its servants, or agents. The Owner shall not withhold from the contract payments to the Contractor any federal or state unemployment taxes, federal or state income taxes, Social Security Tax or any other amounts for benefits to the Contractor. Further, the Owner shall not provide to the Contractor any insurance coverage or other benefits, including Workers' Compensation, normally provided by the Owner for its employees.
- **2.33.** Nonconforming Terms and Conditions: A response that includes terms and conditions that do not conform the terms and conditions of this to Solicitation is subject to rejection as non-responsive. The Owner reserves the right to permit the Contractor to withdraw nonconforming terms and conditions from its response prior to a determination by the Owner of non-responsiveness based on the submission of nonconforming terms and conditions.

- **2.34. Ownership:** All plans, prints, designs, concepts, etc., shall become the property of the Owner.
- **2.35.** Patents/Copyrights: The Contractor agrees to protect the Owner from any claims involving infringements of patents and/or copyrights. In no event shall the Owner be liable to the Contractor for any/all suits arising on the grounds of patent(s)/copyright(s) infringement. Patent/copyright infringement shall null and void any agreement resulting from response to this Solicitation.
- **2.36. Remedies**: The Contractor and Owner agree that both parties have all rights, duties, and remedies available as stated in the Uniform Commercial Code.
- **2.37. Venue**: Any agreement as a result of responding to this Solicitation shall be deemed to have been made in, and shall be construed and interpreted in accordance with, the laws of the City of Grand Junction, Mesa County, Colorado.
- **2.38.** Expenses: Expenses incurred in preparation, submission and presentation of this Solicitation are the responsibility of the company and cannot be charged to the Owner.
- **2.39.** Sovereign Immunity: The Owner specifically reserves its right to sovereign immunity pursuant to Colorado State Law as a defense to any action arising in conjunction to this agreement.
- 2.40. Non-Appropriation of Funds: The contractual obligation of the Owner under this contract is contingent upon the availability of appropriated funds from this fiscal year budget as approved by the City Council or Board of County Commissioners from this fiscal year only. State of Colorado Statutes prohibit obligation of public funds beyond the fiscal year for which the budget was approved. Anticipated expenditures/obligations beyond the end of the current Owner's fiscal year budget shall be subject to budget approval. Any contract shall be subject to, and must contain, a governmental non-appropriation of funds clause.
- 2.41. Cooperative Purchasing: Purchases as a result of this solicitation are primarily for the Owner. Other governmental entities may be extended the opportunity to utilize the resultant contract award with the agreement of the successful provider and the participating agencies. All participating entities shall be required to abide by the specifications, terms, conditions and pricings established in this Solicitation. The quantities furnished in this bid document are for only the Owner. It does not include quantities for any other jurisdiction. The Owner shall be responsible only for the award for its jurisdiction. Other participating entities shall place their own awards on their respective Contract/Purchase Orders through their Purchasing Office or use their Purchasing Card for purchase/payment as authorized or agreed upon between the provider and the individual entity. The Owner accepts no liability for payment of orders placed by other participating jurisdictions that choose to piggy-back on our solicitation. Orders placed by participating jurisdictions under the terms of this solicitation shall indicate their specific delivery and invoicing instructions.
- 2.42. Keep Jobs in Colorado Act: Contractor shall be responsible for ensuring compliance with Article 17 of Title 8, Colorado Revised Statutes requiring 80% Colorado labor to be employed on public works projects. Contractor shall, upon reasonable notice provided by the Owner, permit the Owner to inspect documentation of identification and

residency required by C.R.S. §8-17-101(2)(a). If Contractor claims it is entitled to a waiver pursuant to C.R.S. §8-17-101(1), Contractor shall state that there is insufficient Colorado labor to perform the work such that compliance with Article 17 would create an undue burden that would substantially prevent a project from proceeding to completion, and shall include evidence demonstrating the insufficiency and undue burden in its response.

Unless expressly granted a waiver by the Owner pursuant to C.R.S. §8-17-101(1), Contractor shall be responsible for ensuring compliance with Article 17 of Title 8, Colorado Revised Statutes requiring 80% Colorado labor to be employed on public works. Contractor shall, upon reasonable notice provided by the Owner, permit the Owner to inspect documentation of identification and residency required by C.R.S. §8-17-101(2)(a).

#### **2.42.1.** "Public Works Project" is defined as:

- (a) any construction, alteration, repair, demolition, or improvement of any land, building, structure, facility, road, highway, bridge, or other public improvement suitable for and intended for use in the promotion of the public health, welfare, or safety and any maintenance programs for the upkeep of such projects
- (b) for which appropriate or expenditure of moneys may be reasonably expected to be \$500,000.00 or more in the aggregate for any fiscal year
- (c) except any project that receives federal moneys.

#### 2.43. Definitions:

- **2.43.1.** The term "Work" includes all labor, materials, equipment, and/or services necessary to produce the requirements of the Contract Documents.
- 2.43.2. "Contractor" is the person or organization identified as such in the Agreement and is referred to throughout the Contract Documents. The term Contractor means the Contractor or his authorized representative. The Contractor shall carefully study and compare the General Contract Conditions of the Contract, Specification and Drawings, Scope of Work, Addenda and Modifications and shall at once report to the Owner any error, inconsistency or omission he may discover. Contractor shall not be liable to the Owner for any damage resulting from such errors, inconsistencies or omissions. The Contractor shall not commence work without clarifying Drawings, Specifications, or Interpretations.
- **2.43.3.** "Sub-Contractor is a person or organization who has a direct contract with the Contractor to perform any of the work at the site. The term sub-contractor is referred to throughout the contract documents and means a sub-contractor or his authorized representative.

## 3. Specifications and Special Conditions & Provisions

3.1. General: The City of Grand Junction is accepting competitive pricing from qualified and interested companies, to supply and deliver <u>pipe and related supplies that meet the</u> specifications listed in Section 3 "Specifications and Special Conditions".

<u>Delivery costs of the product to the City of Grand Junction must be included in the bid price</u>.

**3.2. Specifications:** See Price Bid Schedule for product specifications. The products have been divided in sections. Bid each Section separately, then tally all Sections for a Grand Total.

#### Note:

- No brands of pipe are excluded, provided that the pipe is AWWA approved and DR 25 rating.
- Other brands of joint restraints are acceptable as long as they meet specifications.
- Specify on the Price Bid Schedule any substitution in the Comments and Notes column.
- 3.2.1 The project has been divided into 10 Sections as noted on the Price Bid Schedule found on page 17. Section 1 through 8 shall be priced in detail using pages 18-33. The Grand Total for each Section will be entered on the Price Bid Schedule. The design drawings are attached as Exhibit A.
- **3.2.2** Detail on each Section is noted as follows:
  - **Section 1-** Main line materials (page 18-19); Page IR- 1 and 2 of design
  - Section 2- NW parking and Paterson frontage (page 20-21); Page IR-3 of design
  - **Section 3-** Center parking and bus turn around (page 22-24); Page IR-4 of design
  - **Section 4-** inside school area (page 25-26); Page IR-5 of design
  - **Section 5-** South parking/ strip between parking and ball fields (page 27-28); Page IR-5 of design
  - **Section 6** Baseball fields/ domestic dirt infields/ Park area east and North of ball fields (page 29-30); <u>Page IR-6 of design</u>
  - **Section 7-** Main park area east of the school (page 31-32); Page IR-7
  - **Section 8** -Directional boring for the installation of all sleeves going under impermeable surfaces. **Please include separate unit costs for each page of the irrigation design on page 33.**
  - **Section 9-** Design of an irrigation vault to adequately settle out silt
  - **Section 10-** Construction of an irrigation vault built to the specifications designed in Section 9.

#### 3.3. Special Conditions & Provisions:

- **3.3.1 Materials Specifications Sheet:** <u>Bidders shall supply materials specifications sheets and MSDS (Material Safety Data Sheets) for all products proposed for bid, with their bid submittals.</u>
- **3.3.2 Rejection of Products/Supplies:** The City of Grand Junction reserves the right to return products/supplies due to product flaws and/or not meeting specifications. Judgment of non-conformity will be at the discretion of the City of Grand Junction Project Manager.
- 3.3.3 Delivery Schedule: <u>Deliveries will begin in early-September 2021 with full delivery complete by October 1, 2021.</u>
- 3.3.4 Delivery Location: The order of materials shall be delivered to Pomona Park located at 588 25-1/2 Road, Grand Junction, CO 81505. \*\*\*\*Please call before delivery to verify proper location of material drop. \*\*\*\* Joe Brown 970-254-3843.
- **3.3.5 Price:** Pricing shall be all inclusive, to include, but not be limited to: labor, materials, shipping/freight, etc.

All prices shall be "F.O.B. Destination Freight Pre-Paid and Allowed". The Owner shall not pay, nor be liable, for any other additional costs including but not limited to: taxes, shipping charges, insurance, interest, penalties, termination payments, attorney fees, liquidated damages, etc.

- **3.3.6 Estimated Quantities:** The quantities indicated in this Invitation for Bid are estimates that pertain to the total aggregate quantities that may be ordered throughout the stated contract period. Variation of quantities may increase or decrease. The estimates do not indicate single order amounts unless otherwise stated. The Owner makes no guarantees about single order quantities or total aggregate order quantities.
- **3.3.7 Minimum Order Quantities:** The bidder shall not establish a minimum order quantity for items under contract.
- **3.3.8 Contract:** A binding contract shall consist of: (1) the IFB and any amendments thereto, (2) the bidder's response (bid) to the IFB, (3) clarification of the bid, if any, and (4) the City's Purchasing Department's acceptance of the bid by "Notice of Award" or by "Purchase Order". All Exhibits and Attachments included in the IFB shall be incorporated into the contract by reference.
- A. The contract expresses the complete agreement of the parties and, performance shall be governed solely by the specifications and requirements contained therein.
- B. Any change to the contract, whether by modification and/or supplementation, must be accomplished by a formal contract amendment signed and approved by and between the duly authorized representative of the bidder and the City Purchasing Division or by a modified Purchase Order prior to the effective date of such modification. The bidder expressly and explicitly understands and agrees that no other method and/or no other document, including acts and oral communications by or from any person, shall be used or construed as an amendment or modification to the contract.

- **3.3.9 Packing Slips or Delivery Tickets:** All shipments or deliveries shall be accompanied by Packing Slips or Delivery Tickets, and shall contain the following information for each item delivered:
- The purchase order number
- The name of the article and stock number
- The quantity ordered
- The quantity shipped
- The quantity back ordered
- The name of the vendor(s)
- **3.3.10 Brand Name or Equal:** Whenever in this bid invitation any particular materials, process, mechanism, and/or equipment are indicated, described or specified by patent, proprietary, or brand name, or by name of manufacturer, such wording will be deemed to be used for the purpose of facilitating minimum acceptable requirements and will be deemed to be followed by the words, "or equal". Proof satisfactory to the Owner must be provided by Bidder to show that the alternative product/equipment/vehicle is in fact, equal to specification requirements.

The Owner has determined that the brand name, model name/numbers meets the specifications as stated in the solicitation documents. These manufacturer's references are not intended to be restrictive but descriptive of the type and quality the Owner desires to purchase. Bids for similar manufactured items of like quality will be considered if the bid is fully noted with the manufacturer's brand name and model. The Owner reserves the right to determine products of equal value. Bidders will not be allowed to make unauthorized substitutions after award is made.

- **3.4. Contractor Bid Documents:** For Contractor's convenience, the following is a list of forms/items to be submitted with the Contractor's bid response. However, should a form/item not be listed in this section, but required in the solicitation documents, it is the Contractor's responsibility to ensure all forms/items are submitted.
  - Contractor's Bid Form
  - Price Bid Schedule

#### 3.5. IFB Tentative Time Schedule:

Invitation for Bids available
 Inquiry deadline, no questions after this date
 Addendum Posted
 Submittal deadline for proposals
 Contract execution
 August 3, 2021
 August 18, 2021
 August 25, 2021
 August 31, 2021

#### 3.6. Questions Regarding Scope of Services:

Susan Hyatt, Senior Buyer <a href="mailto:susanh@gjcity.org">susanh@gjcity.org</a>

## 4. Contractor's Bid Form

Bid Date:				
Project: IFB-4905-21-SH "Pon	nona Park Irrigation Pipe &	Supplies"		
Bidding Company:				
Name of Authorized Agent: _				
Email				
Telephone	Address			
City		State	_Zip	
Contract Conditions, Statement of, and conditions affecting the p all work for the Project in accord	of Work, Specifications, and a roposed work, hereby proposed ance with Contract Documer benses incurred in performing	ny and all Addend es to furnish all lab nts, within the time	mined the Instruction to Bidders, a thereto, having investigated the or, materials and supplies, and to e set forth and at the prices stated under the Contract Documents,	location perform d below
connection to any person(s) pro-	viding an offer for the same v ructions to Bidders, the Spec	vork, and that it is	s made in good faith without coll made in pursuance of, and subje other Solicitation Documents, all	ect to, al
	rd. Submittal of this offer w	ill be taken by the	ertificates within ten (10) working e Owner as a binding covenant	
or technicalities and to reject any	y or all offers. It is further agre	eed that this offer i	d most favorable, to waive any for may not be withdrawn for a perioc offers automatically establish a no	d of sixty
<ul> <li>Prices in this bid propos for the purpose of restrictions.</li> <li>No attempt has been may of restricting competition.</li> <li>The individual signing the offeror and is legally restricted by the No. 98-903544. The unabove quoted prices.</li> <li>City of Grand Junction prompt payment discountiful.</li> <li>Prompt payment discountiful.</li> </ul>	al have been arrived at independenting competition.  ade nor will be to induce any on.  his bid proposal certifies they sponsible for the offer with recently of Grand Junction are indersigned certifies that no Foreign and the payment terms shall be Net 3 ant of percent of the	endently, without cother person or firmare a legal agent gard to supporting tax exempt from Cederal, State, Coulo days.  e net dollar will be bice. The Owner re	ider and will not be prior to award onsultation, communication or agon to submit a bid proposal for the of the offeror, authorized to repredocumentation and prices provided colorado Sales or Use Tax. Tax unty or Municipal tax will be addeded offered to the Owner if the invoice eserves the right to take into accorded to days.	purpose esent the ded. exemple exemple to the
RECEIPT OF ADDENDA: the Specifications, and other Contra		acknowledges re	eceipt of Addenda to the Soli	icitation
State number of Addenda receiv	/ed:			
It is the responsibility of the Bidd By signing below, the Undersign				
Company:				
Authorized Signature:				

# PRICE BID SCHEDULE: IFB-4905-21-SH Pomona Park Irrigation Pipe & Supplies Bid Sections 1 – 7 in Detail using pages 19 - 34

Section	Description	Irrigation Design Drawings	Bid Price for Section
Section 1.	Main Line Materials	Page IR-1 & 2	
Section 2.	NW Parking and Patterson frontage	Page IR-3	
Section 3.	Center Parking and Bus Turn Around	Page IR-4	
Section 4.	Inside School Area	Page IR-5	
Section 5.	South Parking / Strip Between Parking and Ball Fields	Page IR-5	
Section 6.	Baseball Fields / Domestic Dirt Infields / Park area East and North of Ball Fields	Page IR-6	
Section 7.	Main Park area East of School	Page IR-7	
Section 8.	Direction Boring – Bid each page separately	Pages IR-1 to IR-7	
Section 9.	Design of Irrigation Vault		
Section 10	Construction of Irrigation Vault		
	GRAND TOTAL	for all Sections	
(Delivery will  By signing be herein.  Company: _	ry lead time after receipt of order: _ be considered during bid evaluation). elow, the Undersigned agree to comply		
Authorized Signature: _			

Title: \_\_\_\_\_

### **SECTION 1 – Main Line Materials**

	1			Lille Materiais	
Description	Quantity	UM	Unit price	Extended Price	Notes/Comments/Substitutions
MAINLINE/SLEEVE			price		
MAINLINE					
4 PVC S200 BE WELL	4460	Linear			
CASING PIPE		Feet			
SLEEVE					
8 PVC SDR21 BE WELL	500	Linear			
CASING PIPE 4 PVC S200 BE WELL	100	Feet Linear			
CASING PIPE 2 SDR21 CL200 PVC BE	300	Feet FT			
PIPE PIPE	300	ГІ			
ESP LXD MODULAR DECODER CNTLR	1	EA			
SM75 STA MODULE F/ ESP- LXD CNTLR	1	EA			
ESPLXM SS PED F/ ESP-LX	1	EA			
SER CNTL 1 PVC 90 COND ELL BXS	1	EA			
S40 1X10 S40 PVC BELL END	5	Linear			
COND PIPE 3 36 RADIUS PVC 90 COND	1	Feet EA			
ELL BXS S40 3X20 PVC S40 BE COND					
PIPE	5	Linear Feet			
MAXI WIRE 14/2 RED X 1000	4700	Linear Feet			
LSP1 SURGE ARRESTOR TURF	11	EA			
5/8X8 UL 10MIL CU GRND ROD	11	EA			
5/8 DIR BURIAL GRND ROD CLMP	11	EA			
GROUNDING PLATE 4 X 96 W/WIRE	11	EA			
PE WIRE 14 AWG BLK X	4550	Linear			
2500 AIR VENT		Feet			
2 CONT ACTION AIR REL	4	EA			
VLV 4X4X2 PVC S40 SXSXS TEE	4	EA			
2X6 PVC S80 TOE PIPE NIP	4	EA			
6 RND VLV BX W/ GREEN LID	4	EA			
QUICK COUP/CHECK VALVE	1				
CHECK VALVE					
LF 4 BRZ 125# THRD SWG	3	EA			
CHK VLV 4 PVC S40 SXM ADPT	6	EA			
QUICK COUP					
QCK CPLR VLV 1 W/ LOC	12	EA			
CVR 44LRC 4X4X1 PVC S40 SXSXF TEE	12	EA			
TATALL VO 040 ONONE LEE	12	<b>∟</b> /\			

SWG JT ASSY 1X12 MPTXMPT	12	EA				
6 RND VLV BX W/ GREEN LID	12	EA				
QCK CPLR 1 VLV KEY 44K	12	EA				
1 FPT X 1 HOSE SWVL ELL SH2	12	EA				
BACKFLOW						
*NP 2 BRZ BFP W/ BV 825YARP	1	EA				
2X4 PVC S80 TOE PIPE NIP	2	EA				
LF 2 BRS 90 ELL	2	EA				
LF 2X12 BRS NIP GBL	4	EA				
LF 2 BRS COUP	2	EA				
LF 2 BRS TEE	2	EA				
LF 2 BRS SQ HD SLD PLUG	2	EA				
LF 2X4 BRS NIP GBL	2	EA				
4X2 PVC S40 SPXSLIP BUSH	1	EA				
4 PVC S40 SXS COUP	1	EA				
PWDR COATED STL GS-3.3 FOREST GREEN	1	EA				
ISOLATION VALVES						
*CVR* LF 4 THREADED GATE VALVE	14	EA				
4X6 PVC S80 TOE PIPE NIP	28	EA				
4 PVC S40 SXS COUP	28	EA				
12" VALVEBOX W/ PENTAGON LOCK LID	14	EA				
MISC FITTINGS						
WIRE CONN DBR/Y	150	Linner				
WIKE COMN DBK/Y	150	Linear Feet				
1 QT PVC PURP PRMR P70	4	EA				
1 QT PVC MED CLR CMNT 705	4	EA				
3/4X520 PTFE PIPE THRD TAPE	7	EA				
Factor Total Diller	D' '		Section 1			
Enter Total Price on F	LICE RIG	ocneanle	, page 17)			

**SECTION 2 – Northwest Parking and Patterson Frontage** 

				ng and Patterso	
Description	Quantity	UM	Unit price	Extended Price	Notes/Comments/Substitutions
PIPE					
3 SDR21 CL200 PVC BE PIPE	150	FT			
2 SDR21 CL200 PVC BE PIPE	440	FT			
1-1/2 SDR21 CL200 PVC BE PIPE	620	FT			
1 SDR21 CL200 PVC BE PIPE	2300	FT			
TRACER WIRE					
PE WIRE 14 AWG BLK X 2500	3530	М			
VALVES/DECODERS					
2" PESB					
2 CONTROL VLV SCRUBBER 200PESB	6	EA			
4X4X2 PVC S40 SXSXS TEE	6	EA			
2X6 PVC S80 TOE PIPE NIP	6	EA			
2 PVC S40 SXS 90 ELL	6	EA			
2X4 PVC S80 TOE PIPE NIP	8	EA			
*NP 2 BRZ 200# WOG IPS NRS GA	6	EA			
2X6 PVC S80 NIP	6	EA			
2 PVC S40 SXS UNION BUNA	6	EA			
3X2 PVC S40 SPXSLIP BUSH	6	EA			
3 PVC S40 SXS COUP FD101 TURF FIELD	6	EA EA			
DECODER GRAY	_				
JMBO VLV BX W/ GREEN LID	6	EA			
JMBO VLV BX EXT X 6	6	EA			
1"PESB					
1 CONTROL VLV SCRUBBER 100PESB	1	EA			
4X4X1 PVC S40 SXSXS TEE	1	EA			
1X6 PVC S80 TOE PIPE NIP	1	EA			
1X4 PVC S80 TOE PIPE NIP	2	EA			
1 PVC S40 SXS 90 ELL	1	EA			
*NP 1 BRZ 200# WOG IPS NRS GA	1	EA			
1X6 PVC S80 NIP	1	EA			
1 PVC S40 SXS UNION BUNA	1	EA			
FD101 TURF FIELD DECODER GRAY	1	EA			
JMBO VLV BX W/ GREEN LID	1	EA			
JMBO VLV BX EXT X 6	1	EA			
HEADS/NOZZELS					
TILADO/NOZZELO					

1806					
SPRAY BODY 1806 PRS	168	EA			
/PSI REG (50) SPIRAL BARB ELL X 1/2	336	EA			
MPT SBE050					
1/2X100 EXTRA FLEX SWG PIPE	2	EA			
8H SPRAY NOZ 1800 GREEN	11	EA			
10F SPRAY NOZ 1800 BLUE	1	EA			
10H SPRAY NOZ 1800 BLUE	9	EA			
12F SPRAY NOZ 1800 BROWN	10	EA			
12H SPRAY NOZ 1800 BROWN	8	EA			
15F SPRAY NOZ 1800 BLACK	26	EA			
15H SPRAY NOZ 1800 BLACK	47	EA			
15Q SPRAY NOZ 1800 BLACK	11	EA			
6VAN SPRAY NOZ 1800 ORANGE	1	EA			
8VAN SPRAY NOZ 1800 GREEN	8	EA			
10VAN SPRAY NOZ 1800 BLUE	8	EA			
12VAN SPRAY NOZ 1800 BROWN	7	EA			
15VAN SPRAY NOZ 1800 BLACK	21	EA			
PRO PRS30					
	12	ΕΛ			
HUNTER 6" POP-UP W/ 30 PSI REG	12	EA			
HUNTER BUBBLER NOZ PCN50	12	EA			
SPIRAL BARB ELL X 1/2 MPT SBE050	24	EA			
5000 PL PO P 22					
5006 PLPC R SS					
+0\/D+ 5000 F: : : 0 00					 
*CVR* 5006 PLUS SS PRS PC SAM	44	EA			 
SWG JT ASSY 3/4X12 MPTXMPT	44	EA			
MIAC FITTINGS/GLUE&PRIMER					
3/4X520 PTFE PIPE	4	EA			
THRD TAPE 1 QT PVC PURP PRMR	4	EA			
P70 1 QT PVC MED CLR	4	EA			
CMNT 705					
<b>T</b> . 4	l for Cast'	0			
	al for Section		nogo17\		
(Enter price on Pri	ice Ria 2ch	eaule on	page1/)		

**SECTION 3 – Center Parking and Bus Turnaround** 

Description	Quantity	UM		Extended Price	Notes/Comments/Substitutions
PIPE	Quantity	Civi	Offic price	Exterioed i fice	Notes/comments/substitutions
	20				
4 PVC S200 BE WELL CASING PIPE	20	С			
3 SDR21 CL200 PVC BE PIPE	100	FT			
2 SDR21 CL200 PVC BE PIPE	580	FT			
1-1/2 SDR21 CL200 PVC BE PIPE	820	FT			
1 SDR21 CL200 PVC BE PIPE	2960	FT			
TRACER WIRE					
PE WIRE 14 AWG BLK X	4500	Linear			
500		Ft			
VALVES					
VALVES					
3"PEB					
3 CONTROL VLV	1	EA			
SCRUBBER BRS 300BPES					
4X4X3 PVC S40 SXSXF TEE	1	EA			
3X6 PVC S80 TOE PIPE NIP	1	EA			
3 PVC S40 SXS 90 ELL	1	EA			
3X4 PVC S80 TOE PIPE NIP	2	EA			
3X6 PVC S80 NIP	1	EA			
*NP 3 BRZ 200# WOG IPS	1	EA			
NRS GA 3 PVC S40 SXS UNION	1	EA			
BUNA 4X3 PVC S40 SPXSLIP BUSH	1	EA			
4 PVC S40 SXS COUP	1	EA			
JMBO VLV BX W/ GREEN	1	EA			
JMBO VLV BX EXT X 6	1	EA			
FD101 TURF FIELD DECODER GRAY	1	EA			
DECODER GRAT					
2" PESB					
2 CONTROL VLV SCRUBBER 200PESB	2	EA			
4X4X2 PVC S40 SXSXF TEE	2	EA			
2X6 PVC S80 TOE PIPE NIP	2	EA			
2 PVC S40 SXS 90 ELL	2	EA			
2X4 PVC S80 TOE PIPE NIP	4	EA			
*NP 2 BRZ 200# WOG IPS NRS GA	2	EA			
2X6 PVC S80 NIP	2	EA			
2 PVC S40 SXS UNION BUNA	2	EA			
3X2 PVC S40 SPXSLIP BUSH	1	EA			
3 PVC S40 SXS COUP	1	EA			
JMBO VLV BX W/ GREEN LID	2	EA			
JMBO VLV BX EXT X 6	2	EA			

FD101 TURF FIELD DECODER GRAY	2	EA		
DECODER GRAT				
1-1/2" PESB				
1-1/2 CONTROL VLV SCRUBBER 150PESB	6	EA		
4X1-1/2 PVC S40 SXF TEE	6	EA		
1-1/2X6 PVC S80 TOE PIPE NIP	6	EA		
*NP 1-1/2 BRZ 200# WOG THRD NRS	6	EA		
1-1/2X4 PVC S80 TOE PIPE NIP	12	EA		
1-1/2X6 PVC S80 NIP TBE	6	EA		
1-1/2 PVC S40 SXS UNION BUNA	6	EA		
2X1-1/2 PVC S40 SPXSLIP BUSH	2	EA		
2 PVC S40 SXS COUP	2	EA		
JMBO VLV BX W/ GREEN LID	6	EA		
JMBO VLV BX EXT X 6	6	EA		
FD101 TURF FIELD DECODER GRAY	6	EA		
1" PESB	4	Ε.Δ.		
1 CONTROL VLV SCRUBBER 100PESB	1	EA		
4X4X1 PVC S40 SXSXF TEE	1	EA		
1X6 PVC S80 TOE PIPE NIP	1	EA		
1 PVC S40 SXS 90 ELL	1	EA		
1X4 PVC S80 TOE PIPE NIP	2	EA		
*NP 1 BRZ 200# WOG IPS NRS GA	1	EA		
1X6 PVC S80 NIP	1	EA		
1 PVC S40 SXS UNION BUNA	1	EA		
1-1/2X1 PVC S40 SP X SLIP BUSH	1	EA		
1-1/2 PVC S40 SXS COUP	1	EA		
JMBO VLV BX W/ GREEN LID	1	EA		
JMBO VLV BX EXT X 6	1	EA		
FD101 TURF FIELD DECODER GRAY	1	EA		
HEADS/NOZZELS		<u> </u>		
1806PRS				
SPRAY BODY 1806 PRS	45	EA		
/PSI REG (50) 8H SPRAY NOZ 1800	4	EA		
GREEN 10H SPRAY NOZ 1800	1	EA		
BLUE 12F SPRAY NOZ 1800	1	EA		
BROWN 12H SPRAY NOZ 1800	15	EA		
BROWN 12Q SPRAY NOZ 1800	2	EA		
BROWN 15H SPRAY NOZ 1800	5	EA		
BLACK		-		

15H SPRAY NOZ 1800	6	EA		1			
BLACK		LA					
15Q SPRAY NOZ 1800 BLACK	2	EA					
6VAN SPRAY NOZ 1800 ORANGE	1	EA					
8VAN SPRAY NOZ 1800 GREEN	3	EA					
10VAN SPRAY NOZ 1800 BLUE	2	EA					
12VAN SPRAY NOZ 1800 BROWN	2	EA					
15VAN SPRAY NOZ 1800 BLACK	1	EA					
SPIRAL BARB ELL X 1/2 MPT SBE050	90	EA					
1/2X100 EXTRA FLEX SWG PIPE	1	EA					
DDOC DDC 20							
PROS PRS 30	50	F.A.					
HUNTER 6" POP-UP W/ 30 PSI REG	58	EA					
SPIRAL BARB ELL X 1/2 MPT SBE050 1/2X100 EXTRA FLEX	116	EA EA					
SWG PIPE	1	EA					
5000							
5006	50						
*CVR* 5006 PLUS SS PRS PC SAM	53	EA					
SWG JT ASSY 3/4X12 MPTXMPT	53	EA					
FALCON							
ROTOR FALCON 6504 PC SS	10	EA					
SWG JT ASSY 1X12 MPTXMPT	10	EA					
8005							
ROTOR 8005 SS-PC/FC W/SS RISER (12)	25	EA					
SWG JT ASSY 1X12 MPTXMPT	25	EA					
MISC FITTINGS/GLUE							
1 QT PVC PURP PRMR P70	4	EA					
1 QT PVC MED CLR CMNT 705	4	EA					
3/4X520 PTFE PIPE THRD TAPE	4	EA					
Tota (Enter price on Pr	al for Section ice Bid Sche		page17)				
( 12 p 21 2 2 2 2 2 2 2 2 2 2 2 2 2 2 2 2							

## **SECTION 4 – Inside School Area**

Description	Quantity	UM	Unit price	Extended Price	Notes/Comments/Substitutions
PIPE					
2 SDR21 CL200 PVC BE PIPE	20	FT			
1-1/2 SDR21 CL200 PVC BE PIPE	140	FT			
1 SDR21 CL200 PVC BE PIPE	720	FT			
TRACER WIRE					
PE WIRE 14 AWG BLK X	900	М	I		
500	300	141			
VALVES					
1-1/2 PESB					
1-1/2 CONTROL VLV SCRUBBER 150PESB	2	EA			
4X4X1-1/2 PVC S40 SXSXS TEE	2	EA			
1-1/2X6 PVC S80 TOE PIPE NIP	2	EA			
1-1/2 PVC S40 SXS 90 ELL	2	EA			
1-1/2X4 PVC S80 TOE PIPE NIP	4	EA			
1-1/2X6 PVC S80 NIP TBE	2	EA			
*NP 1-1/2 BRZ 200# WOG THRD NRS	2	EA			
1-1/2 PVC S40 SXS UNION BUNA	2	EA			
2X1-1/2 PVC S40 SPXSLIP BUSH	1	EA			
2 PVC S40 SXS COUP	1	EA			
FD101 TURF FIELD DECODER GRAY	2	EA			
JMBO VLV BX W/ GREEN LID	2	EA			
JMBO VLV BX EXT X 6	2	EA			
1" PESB					
1 CONTROL VLV	1	Ε,			
SCRUBBER 100PESB		EA			
4X4X1 PVC S40 SXSXS TEE	1	EA			
1X6 PVC S80 TOE PIPE NIP	1	EA			
2X4 PVC S80 TOE PIPE NIP	2	EA			
1 PVC S40 SXS 90 ELL	1	EA			
*NP 1 BRZ 200# WOG IPS NRS GA	1	EA			
1X6 PVC S80 NIP	1	EA			
1 PVC S40 SXS UNION BUNA	1	EA			

1	EA		
1	EA		
1	EA		
		I	
66	EA		
132	EA		
7	EA		
15	EA		
4	EA		
4	EA		
12	EA		
4	EA		
1	EA		
8	EA		
4	EA		
2	EA		
3	EA		
2	EA		
10	EA		
10	EA		
	4 dule on page17)		
	1 1 1 1 1 1 1 1 1 1 1 1 1 1 1 1 1 1 1	1 EA	1

SECTION 5 – South Parking / Strip Between Parking and Ball Fields

					y and ball Fields
Description	Quantity	UM	Unit price	Extended Price	Notes/Comments/Substitutions
PIPE	<u> </u>				
3 SDR21 CL200 PVC BE PIPE	160	FT			
2 SDR21 CL200 PVC BE PIPE	280	FT			
1-1/2 SDR21 CL200 PVC BE PIPE	860	FT			
1 SDR21 CL200 PVC BE PIPE	760	FT			
TRACER WIRE					
PE WIRE 14 AWG BLK X 500	2060	Linear Ft			
VALVES					
3" PESB					
3 CONTROL VLV SCRUBBER BRS 300BPES	2	EA			
4X4X3 PVC S40 SXSXS TEE	2	EA			
3X6 PVC S80 TOE PIPE NIP	2	EA			
3X4 PVC S80 TOE PIPE NIP	4	EA			
3 PVC S40 SXS 90 ELL	2	EA			
*NP 3 BRZ 200# WOG IPS NRS GA	2	EA			
3X6 PVC S80 NIP	2	EA			
3 PVC S40 SXS UNION BUNA	2	EA			
FD101 TURF FIELD DECODER GRAY	2	EA			
JMBO VLV BX W/ GREEN LID	2	EA			
JMBO VLV BX EXT X 6	2	EA			
4.4/0.DECC					
1-1/2 PESB	2				
1-1/2 CONTROL VLV SCRUBBER 150PESB	2	EA			
4X1-1/2 PVC S40 SXF TEE	2	EA			
1-1/2X6 PVC S80 TOE PIPE NIP	2	EA			
1-1/2 PVC S40 SXS 90 ELL	2	EA			
1-1/2X4 PVC S80 TOE PIPE NIP	4	EA			
*NP 1-1/2 BRZ 200# WOG THRD NRS	2	EA			
1-1/2X6 PVC S80 NIP TBE	2	EA			
1-1/2 PVC S40 SXS UNION BUNA	2	EA			
2X1-1/2 PVC S40 SPXSLIP BUSH	1	EA			

2 PVC S40 SXS COUP	1	EA		
FD101 TURF FIELD DECODER GRAY	2	EA		
JMBO VLV BX W/ GREEN LID	2	EA		
JMBO VLV BX EXT X 6	2	EA		
HEADS/NOZZELS	T		ı	
1806				
SPRAY BODY 1806 PRS	58	EA		
/PSI REG (50)				
SPIRAL BARB ELL X 1/2 MPT SBE050	116	EA		
1/2X100 EXTRA FLEX SWG PIPE	1	EA		
10F SPRAY NOZ 1800 BLUE	8	EA		
10H SPRAY NOZ 1800 BLUE	1	EA		
12F SPRAY NOZ 1800 BROWN	8	EA		
15F SPRAY NOZ 1800 BLACK	6	EA		
15H SPRAY NOZ 1800 BLACK	29	EA		
15Q SPRAY NOZ 1800 BLACK	6	EA		
5006				
*CVR* 5006 PLUS SS PRS PC SAM	12	EA		
SWG JT ASSY 3/4X12 MPTXMPT	12	EA		
FALCON				
FALCON ROTOR FALCON 6504	22	EA		
PC SS				
SWG JT ASSY 1X12 MPTXMPT	22	EA		
MISC FITTINGS/GLUE				
1 QT PVC PURP PRMR	2	EA		
P70 1 QT PVC MED CLR	2	EA		
CMNT 705				
	1, 2	-		
Tota (Enter price on Pr	al for Section sice Bid Sched			
<u> </u>		,	l	

# SECTION 6 – Baseball Fields / Domestic Dirt Infields / Park Area East and North of Ball Fields

	NOI UI OI DAII FIEIUS						
Description	Quantity	UM	Unit price	Extended Price	Notes/Comments/Substitutions		
PIPE			L	1			
3 SDR21 CL200 PVC BE PIPE	2160	FT					
2 SDR21 CL200 PVC BE PIPE	1020	FT					
1-1/2 SDR21 CL200 PVC BE PIPE	2700	FT					
1 SDR21 CL200 PVC BE PIPE	2640	FT					
TRACER WIRE							
PE WIRE 14 AWG BLK X 2500	8500	Linear Ft					
VALVES							
3" PEB							
3 CONTROL VLV SCRUBBER BRS 300BPES	10	EA					
4X4X3 PVC S40 SXSXS TEE	10	EA					
3X6 PVC S80 TOE PIPE NIP	10	EA					
3 PVC S40 SXS 90 ELL	10	EA					
3X4 PVC S80 TOE PIPE NIP	20	EA					
3X6 PVC S80 NIP	10	EA					
*NP 3 BRZ 200# WOG IPS NRS GA	10	EA					
3 PVC S40 SXS UNION BUNA	10	EA					
JMBO VLV BX W/ GREEN LID	10	EA					
JMBO VLV BX EXT X	10	EA					
6 FD101 TURF FIELD DECODER GRAY	10	EA					
2" PESB							
2 CONTROL VLV SCRUBBER	11	EA					
200PESB 4X4X2 PVC S40 SXSXS TEE	11	EA					
2X6 PVC S80 TOE PIPE NIP	11	EA					
2X4 PVC S80 TOE PIPE NIP	22	EA					
2 PVC S40 SXS 90 ELL	11	EA					
*NP 2 BRZ 200# WOG IPS NRS GA	11	EA					
2 PVC S40 SXS UNION BUNA	11	EA					

3X2 PVC S40 SPXSLIP BUSH	11	EA		
3 PVC S40 SXS COUP	11	EA		
FD101 TURF FIELD DECODER GRAY	11	EA		
115150				
HEADS		1		
2005 00				
8005 SS				
ROTOR 8005 SS- PC/FC W/SS RISER (12)	62	EA		
SWG JT ASSY 1X12 MPTXMPT	62	EA		
FALCON SS				
ROTOR FALCON 6504 PC SS	76	EA		
RAIN BIRD NO LONGER MAKES THE HS				
(high speed) VARIENT				
SWG JT ASSY 1X12 MPTXMPT	76	EA		
5006				
*CVR* 5006 PLUS SS PRS PC SAM	32	EA		
SWG JT ASSY 3/4X12 MPTXMPT	32	EA		
MICO FITTINGO/ OLLU	_			
MISC FITTINGS/ GLUI 1 QT PVC PURP				
PRMR P70	5	EA		
1 QT PVC MED CLR CMNT 705	5	EA		
3/4X520 PTFE PIPE THRD TAPE	5	EA		
T (Enter price on	otal for Se Price Bid		on page17)	

## Section 7 - Main Park Area East of School

				Tea East Of Sci	
Description	Quantity	UM	Unit price	Extended Price	Notes/Comments/Substitutions
PIPE					
4 PVC S200 BE WELL CASING PIPE	20	Linear Ft			
3 SDR21 CL200 PVC BE PIPE	940	FT			
2 SDR21 CL200 PVC BE PIPE	500	FT			
1-1/2 SDR21 CL200 PVC BE PIPE	880	FT			
1 SDR21 CL200 PVC BE PIPE	980	FT			
TRACER WIRE					
PE WIRE 14 AWG BLK X	3340	Linear	1		
500	3340	Ft			
VALVES					
VALVES					
3"PEB					
3 CONTROL VLV SCRUBBER BRS 300BPES	4	EA			
4X4X3 PVC S40 SXSXS TEE	4	EA			
3X6 PVC S80 TOE PIPE NIP	4	EA			
3 PVC S40 SXS 90 ELL	4	EA			
3X4 PVC S80 TOE PIPE NIP	8	EA			
*NP 3 BRZ 200# WOG IPS NRS GA	4	EA			
3X6 PVC S80 NIP	4	EA			
3 PVC S40 SXS UNION BUNA	4	EA			
4X3 PVC S40 SPXSLIP BUSH	1	EA			
4 PVC S40 SXS COUP	1	EA			
FD101 TURF FIELD DECODER GRAY	4	EA			
JMBO VLV BX W/ GREEN LID	4	EA			
JMBO VLV BX EXT X 6	4	EA			
2" PESB					
2 CONTROL VLV SCRUBBER 200PESB	4	EA			
2X6 PVC S80 TOE PIPE NIP	4	EA			
4X4X2 PVC S40 SXSXS TEE	4	EA			
2 PVC S40 SXS 90 ELL	4	EA			
2X4 PVC S80 TOE PIPE NIP	8	EA			
*NP 2 BRZ 200# WOG IPS NRS GA	4	EA			
2X6 PVC S80 NIP	4	EA			

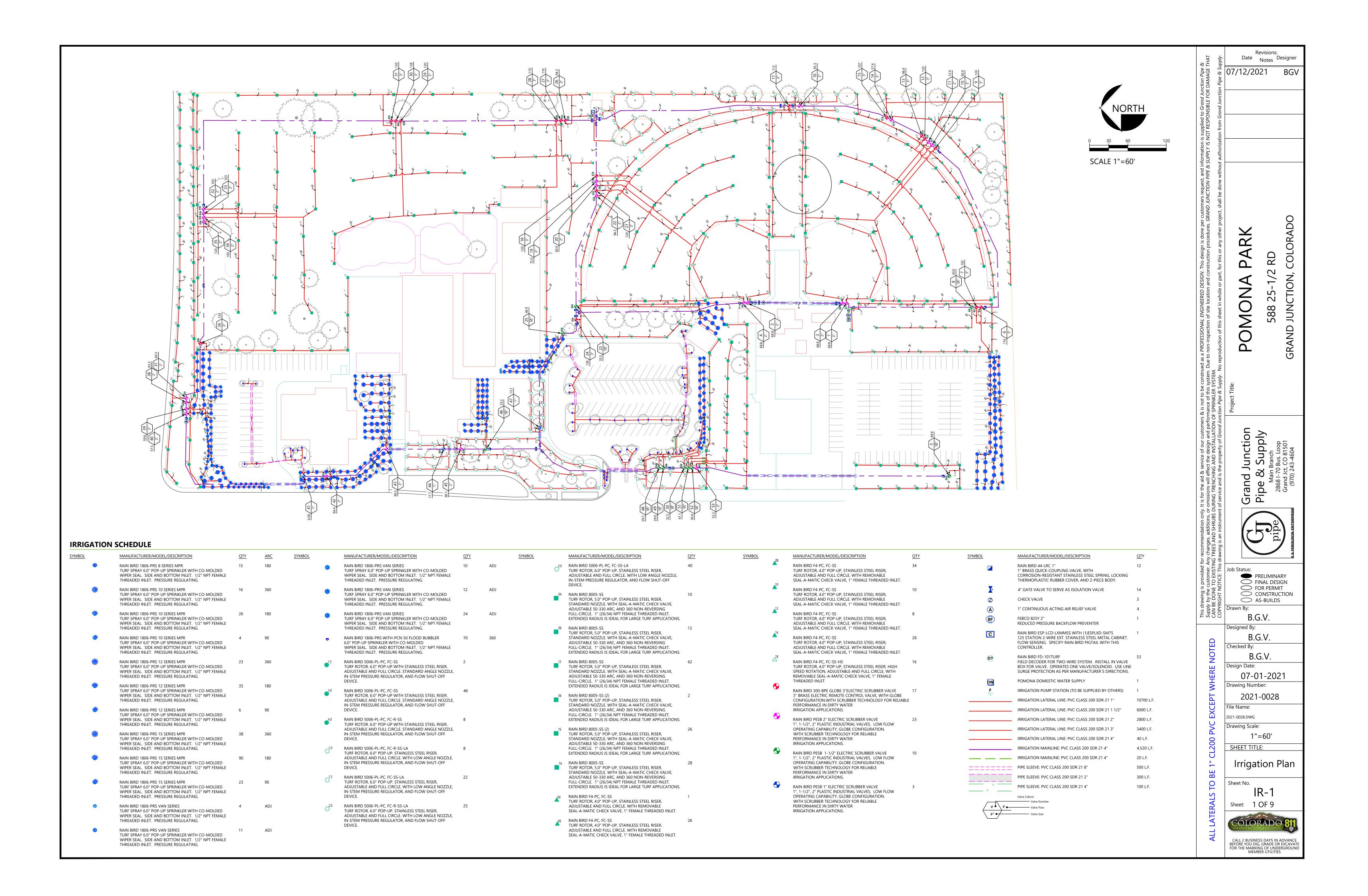
2 PVC S40 SXS UNION BUNA	4	EA		
3X2 PVC S40 SPXSLIP BUSH	4	EA		
3 PVC S40 SXS COUP	4	EA		
JMBO VLV BX W/ GREEN LID	4	EA		
JMBO VLV BX EXT X 6	4	EA		
FD101 TURF FIELD DECODER GRAY	4	EA		
Total for Section 7 (Enter price on Price Bid Schedule on page17)			on page17)	

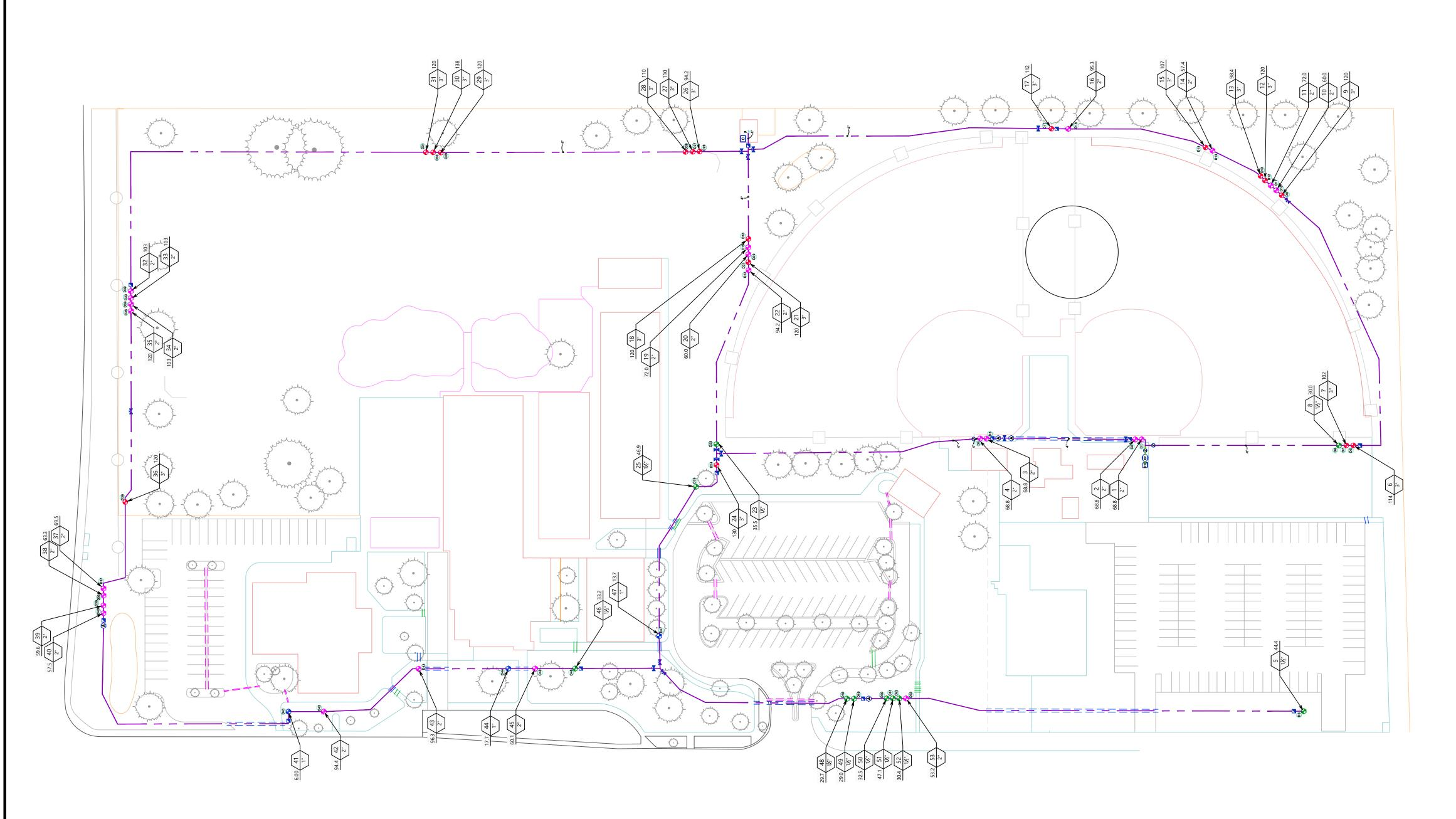
## **Section 8 – Directional Boring**

Directional Boring prices shall include installation of all sleeves under impermeable surfaces. Include separate costs for each page of the irrigation design, IR-1 through IR-7.

		Duration of Work	Safety Closure
Directional Boring cost for page IR-1:	\$		
Directional Boring cost for page IR-2:	\$		
Directional Boring cost for page IR-3:	\$		
Directional Boring cost for page IR-4:	\$		
Directional Boring cost for page IR-5:	\$		
Directional Boring cost for page IR-6:	\$		
Directional Boring cost for page IR-7:	\$		
Grand Total for Directional Boring: (Enter Grand Total on page 17, Pr	\$ rice Bid Schedule)		

State duration of necessary closure for each Section above.

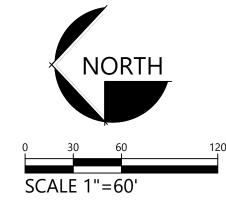




## **IRRIGATION SCHEDULE**

<u>QTY</u> MANUFACTURER/MODEL RAIN BIRD 300-BPE GLOBE 3" RAIN BIRD PESB-150 1-1/2" RAIN BIRD PESB-100-D 1" RAIN BIRD PESB-200-D 2" RAIN BIRD 44-LRC 1" 4" GATE VALVE TO SERVE AS ISOLATION VALVE CHECK VALVE 1" CONTINUOUS ACTING AIR RELIEF VALVE FEBCO 825Y 2" RAIN BIRD ESP-LCD-LXMMSS WITH (1)ESPLXD-SM75 RAIN BIRD FD-101TURF 53 WATER METER 2" IRRIGATION PUMP STATION

SYMBOL	MANUFACTURER/MODEL	<u>QTY</u>
	IRRIGATION LATERAL LINE: PVC CLASS 200 SDR 21 1"	10,600 L.F.
	IRRIGATION LATERAL LINE: PVC CLASS 200 SDR 21 1 1/2"	5,100 L.F.
	IRRIGATION LATERAL LINE: PVC CLASS 200 SDR 21 2"	2,800 L.F.
	IRRIGATION LATERAL LINE: PVC CLASS 200 SDR 21 3"	3,480 L.F.
	IRRIGATION LATERAL LINE: PVC CLASS 200 SDR 21 4"	40 L.F.
	IRRIGATION MAINLINE: PVC CLASS 200 SDR 21 4"	4,460L.F.
	IRRIGATION MAINLINE: PVC CLASS 200 SDR 21 4"	20 L.F.
=======	PIPE SLEEVE: PVC CLASS 200 SDR 21 8"	500 L.F.
	PIPE SLEEVE: PVC CLASS 200 SDR 21 2"	300 L.F.
	PIPE SLEEVE: PVC CLASS 200 SDR 21 4"	100L.F.
	Valve Callout  Valve Number	
/ # • \ # •		



POMONA PARK

588 25-1/2 RD

GRAND JUNCTION,

Grand Junction
Pipe & Supply
Main Branch
28681-70 Bus. Loop



Job Status:

PRELIMINARY

FINAL DESIGN

FOR PERMIT

CONSTRUCTION

AS-BUILDS

Prawn By:

Drawn By:

B.G.V.

Designed By:

B.G.V.

Checked By:

B.G.V.

Design Date:

07-01-2021

Drawing Number:

2021-0028

File Name:
2021-0028.DWG

Drawing Scale:

1"=60'

SHEET TITLE:

Main Line

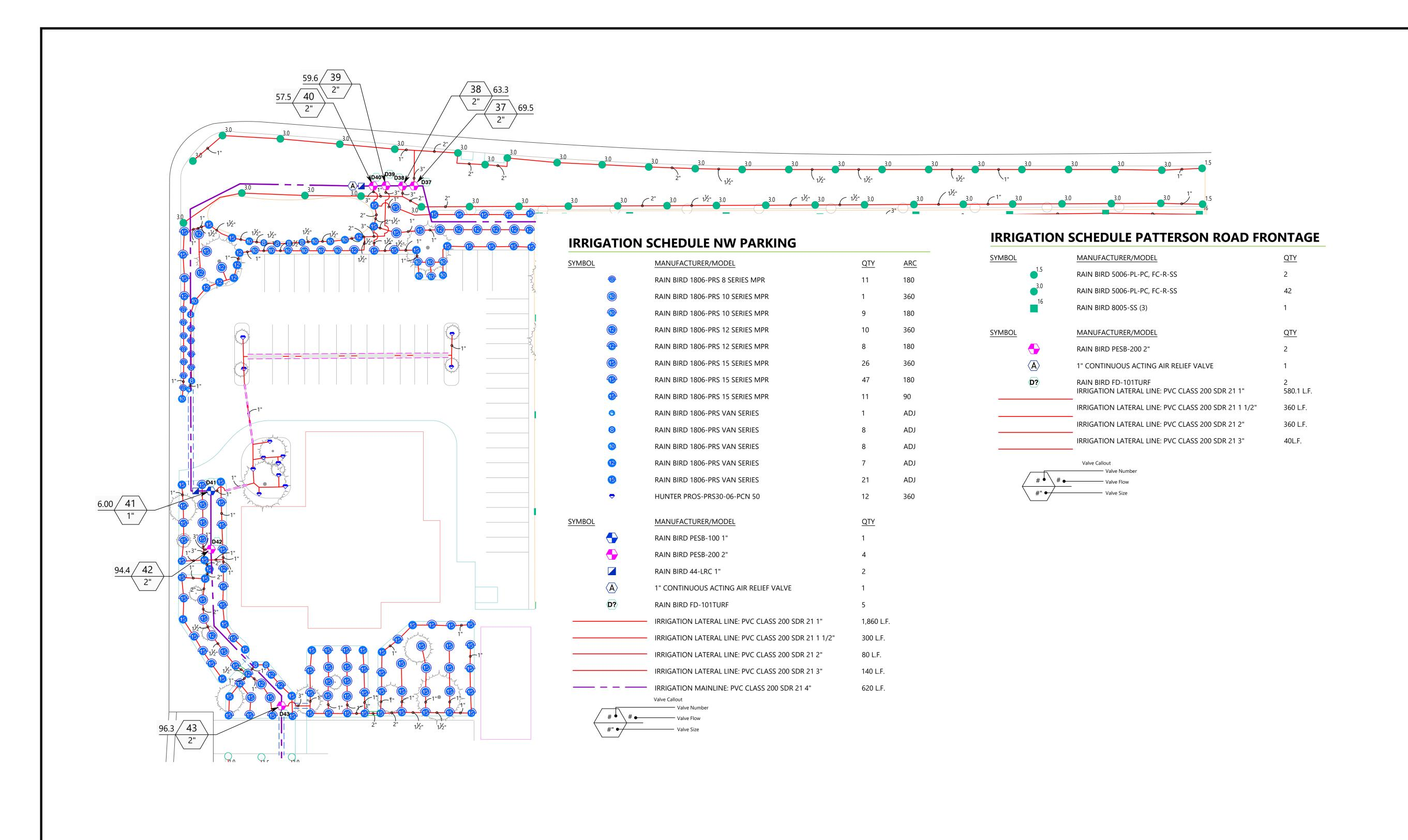
Irrigation Plan

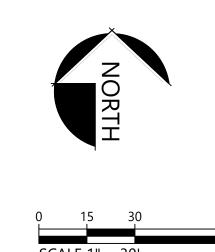
Sheet No.

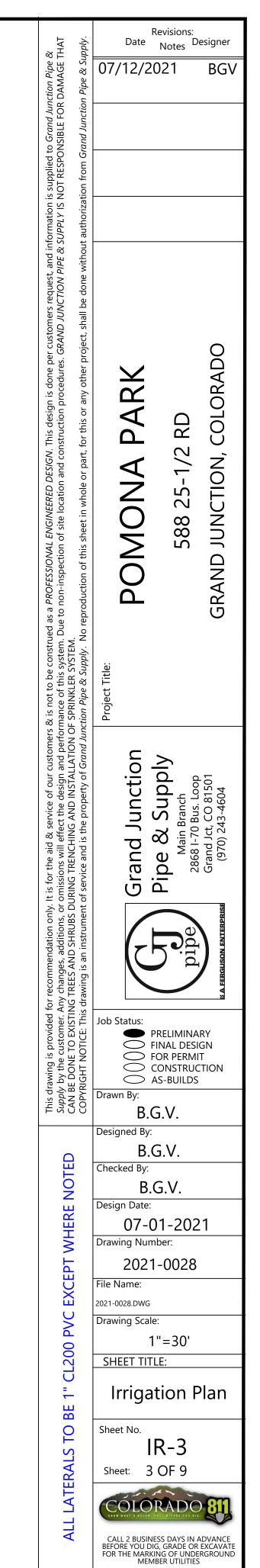
2

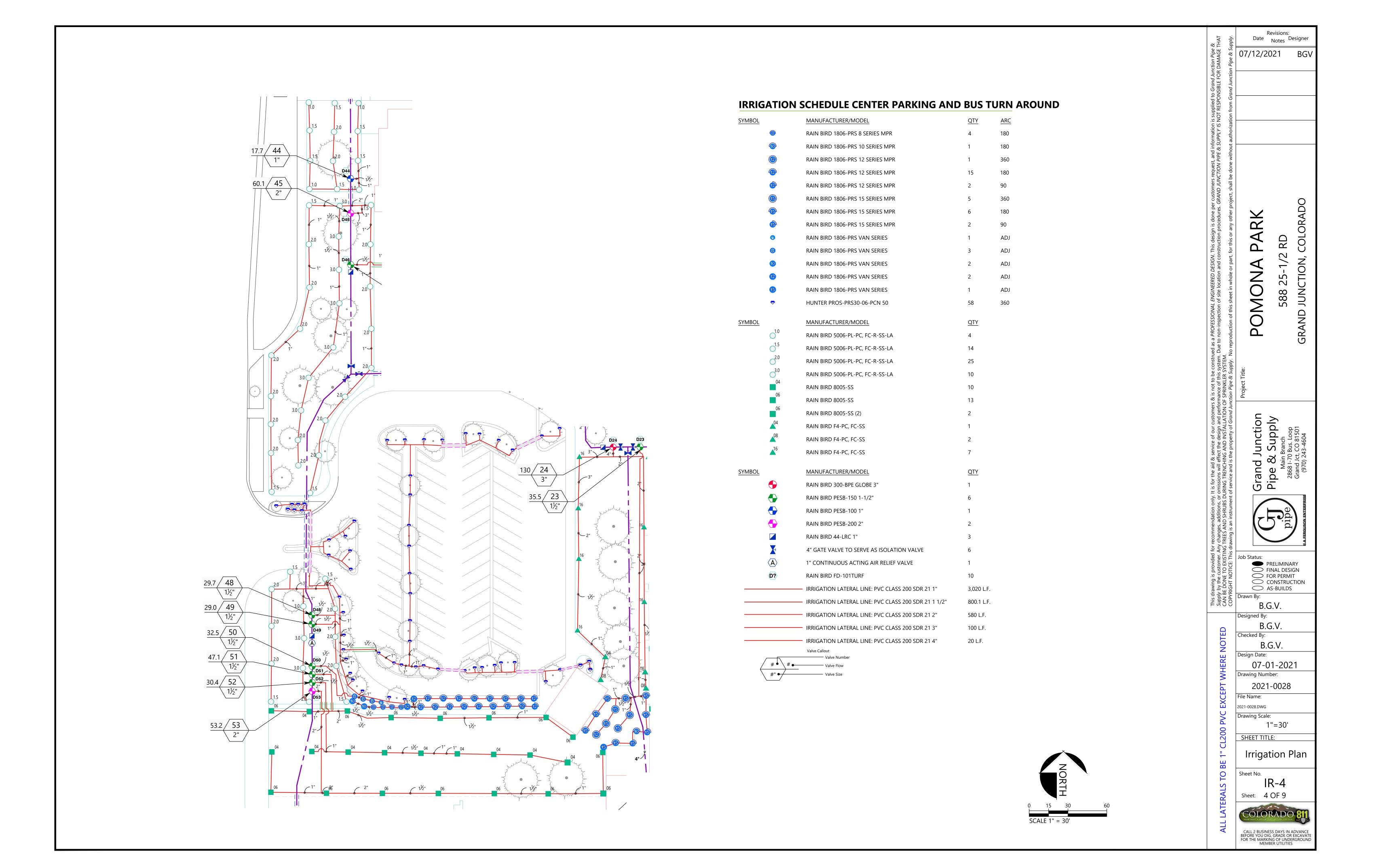
Sheet: 2 OF 9

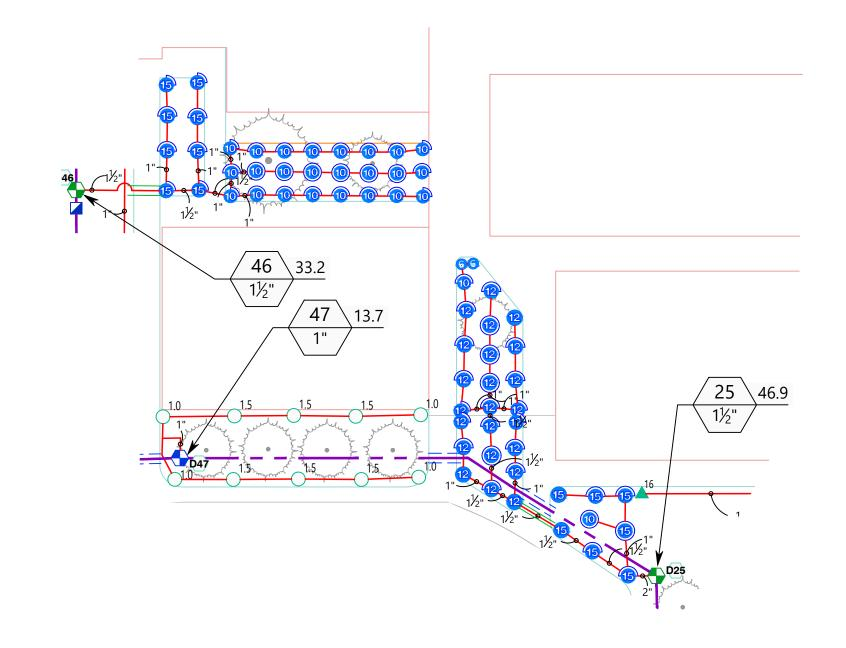






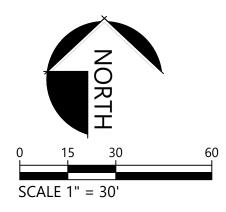


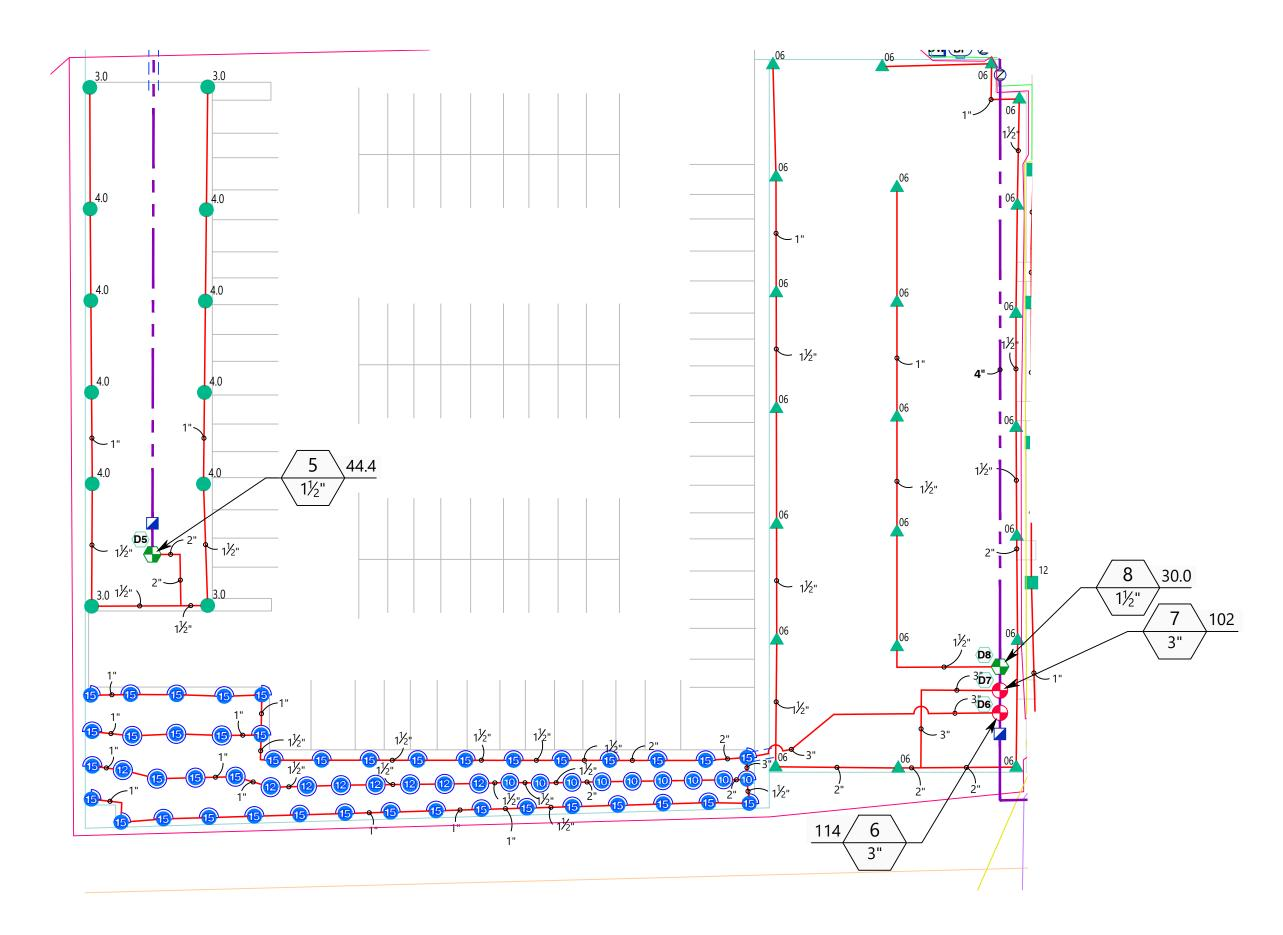




## IRRIGATION SCHEDULE INSIDE SCHOOL AREA

SYMBOL	MANUFACTURER/MODEL	QTY	ARC
<b>(10)</b>	RAIN BIRD 1806-PRS 10 SERIES MPR	7	360
<b></b>	RAIN BIRD 1806-PRS 10 SERIES MPR	15	180
10	RAIN BIRD 1806-PRS 10 SERIES MPR	4	90
(12)	RAIN BIRD 1806-PRS 12 SERIES MPR	4	360
12	RAIN BIRD 1806-PRS 12 SERIES MPR	12	180
12	RAIN BIRD 1806-PRS 12 SERIES MPR	4	90
<b>15</b>	RAIN BIRD 1806-PRS 15 SERIES MPR	1	360
<b>(5)</b>	RAIN BIRD 1806-PRS 15 SERIES MPR	8	180
15	RAIN BIRD 1806-PRS 15 SERIES MPR	4	90
<b>6</b>	RAIN BIRD 1806-PRS VAN SERIES	2	ADJ
12	RAIN BIRD 1806-PRS VAN SERIES	3	ADJ
15	RAIN BIRD 1806-PRS VAN SERIES	2	ADJ
SYMBOL	MANUFACTURER/MODEL	<u>QTY</u>	
	RAIN BIRD 5006-PL-PC, FC-R-SS-LA	4	
	RAIN BIRD 5006-PL-PC, FC-R-SS-LA	6	
16	RAIN BIRD F4-PC, FC-SS	1	
SYMBOL	MANUFACTURER/MODEL	<u>QTY</u>	
•	RAIN BIRD PESB-150 1-1/2"	2	
<b></b>	RAIN BIRD PESB-100 1"	1	
	RAIN BIRD 44-LRC 1"	1	
<b>D?</b>	RAIN BIRD FD-101TURF	3	
	- IRRIGATION LATERAL LINE: PVC CLASS 200 SDR 21 1"	800 L.F.	
	- IRRIGATION LATERAL LINE: PVC CLASS 200 SDR 21 1 1/2"	140 L.F.	
	IRRIGATION LATERAL LINE: PVC CLASS 200 SDR 21 2" Valve Callout	20 L.F.	





# IRRIGATION SCHEDULE SOUTH PARKING AND STRIP BETWEEN PARKING AND BALL FIELDS

SYMBOL	MANUFACTURER/MODEL	QTY	ARC
<u>51111501</u>	RAIN BIRD 1806-PRS 10 SERIES MPR	8	360
<b>@</b>	RAIN BIRD 1806-PRS 10 SERIES MPR	1	180
(12)	RAIN BIRD 1806-PRS 12 SERIES MPR	8	360
<b>(5</b> )	RAIN BIRD 1806-PRS 15 SERIES MPR	6	360
<b>6</b>	RAIN BIRD 1806-PRS 15 SERIES MPR	29	180
<b>®</b>	RAIN BIRD 1806-PRS 15 SERIES MPR	6	90
SYMBOL_	MANUFACTURER/MODEL	QTY	
3.0	RAIN BIRD 5006-PL-PC, FC-R-SS	4	
4.0	RAIN BIRD 5006-PL-PC, FC-R-SS	8	
<b>2</b> 06	RAIN BIRD F4-PC, FC-SS	22	
SYMBOL	MANUFACTURER/MODEL	<u>QTY</u>	
	RAIN BIRD 300-BPE GLOBE 3"	2	
<b></b>	RAIN BIRD PESB-150 1-1/2"	2	
	RAIN BIRD 44-LRC 1"	2	
$\bigcirc$	CHECK VALVE	1	
<b>D?</b>	RAIN BIRD FD-101TURF	4	
	IRRIGATION LATERAL LINE: PVC CLASS 200 SDR 21 1"	860L.F.	
	IRRIGATION LATERAL LINE: PVC CLASS 200 SDR 21 1 1/2"	860 L.F.	
	IRRIGATION LATERAL LINE: PVC CLASS 200 SDR 21 2"	280 L.F.	
	IRRIGATION LATERAL LINE: PVC CLASS 200 SDR 21 3"	160 L.F.	0
	Valve Callout  Valve Number		SCALE



§ 07/12/2021

588 25-1/2 RD

JUNCTION,

Grand Junction
Pipe & Supply
Main Branch
2868 1-70 Bus. Loop
Grand Jct, CO 81501

g is provided for recommendation only. It is for the aid & servine customer. Any changes, additions, or omissions will effect th NE TO EXISTING TREES AND SHRUBS DURING TRENCHING AN NOTICE: This drawing is an instrument of service and is the property of t PRELIMINARY
FINAL DESIGN
FOR PERMIT
CONSTRUCTION
AS-BUILDS

B.G.V. B.G.V. Checked By:


B.G.V. 07-01-2021

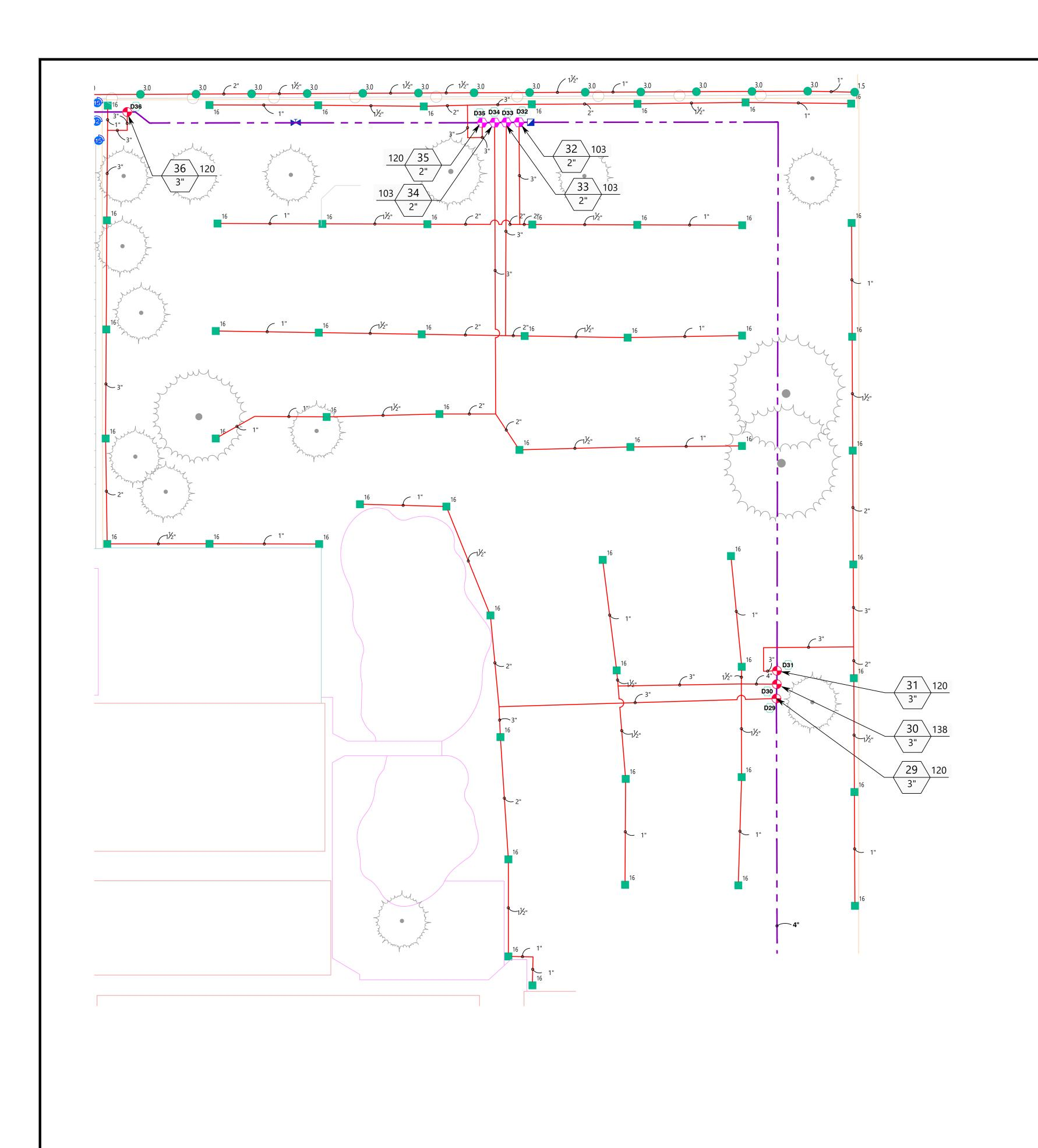
2021-0028 File Name:

1"=30'

Irrigation Plan







## IRRIGATION SCHEDULE MAIN PARK AREA

SYMBOL		MANUFACTURER/MODEL	<u>QTY</u>
	16	RAIN BIRD 8005-SS (2)	26
	16	RAIN BIRD 8005-SS (3)	28
SYMBOL		MANUFACTURER/MODEL	QTY
	•	RAIN BIRD 300-BPE GLOBE 3"	4
	<b></b>	RAIN BIRD PESB-200 2"	4
		RAIN BIRD 44-LRC 1"	1
	X	4" GATE VALVE TO SERVE AS ISOLATION VALVE	1
	<b>D?</b>	RAIN BIRD FD-101TURF	8
		- IRRIGATION LATERAL LINE: PVC CLASS 200 SDR 21 1"	1000 L.F.
		- IRRIGATION LATERAL LINE: PVC CLASS 200 SDR 21 1 1/2"	880 L.F.
		- IRRIGATION LATERAL LINE: PVC CLASS 200 SDR 21 2"	520 L.F.
		- IRRIGATION LATERAL LINE: PVC CLASS 200 SDR 21 3"	940 L.F.
		- IRRIGATION LATERAL LINE: PVC CLASS 200 SDR 21 4"	40 L.F.
<del>(</del>	# # # •	Valve Callout  Valve Number  Valve Flow	

This drawing is provided for recommendation only. It is for the aid & service of our custome Supply by the customer. Any changes, additions, or omissions will effect the design and per CAN BE DONE TO EXISTING TREES AND SHRUBS DURING TRENCHING AND INSTALLATION COPYRIGHT NOTICE: This drawing is an instrument of service and is the property of Grand J Grand Junction
Pipe & Supply
Main Branch
2868 I-70 Bus. Loop
Grand Jct, CO 81501
(970) 243-4604 B.G.V.

B.G.V.

B.G.V.

07-01-2021

2021-0028

1"=30'

Irrigation Plan

Checked By:

Drawing Number:

File Name:

Drawing Scale:

SHEET TITLE:

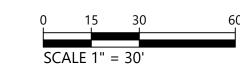
Sheet: 7 OF 9

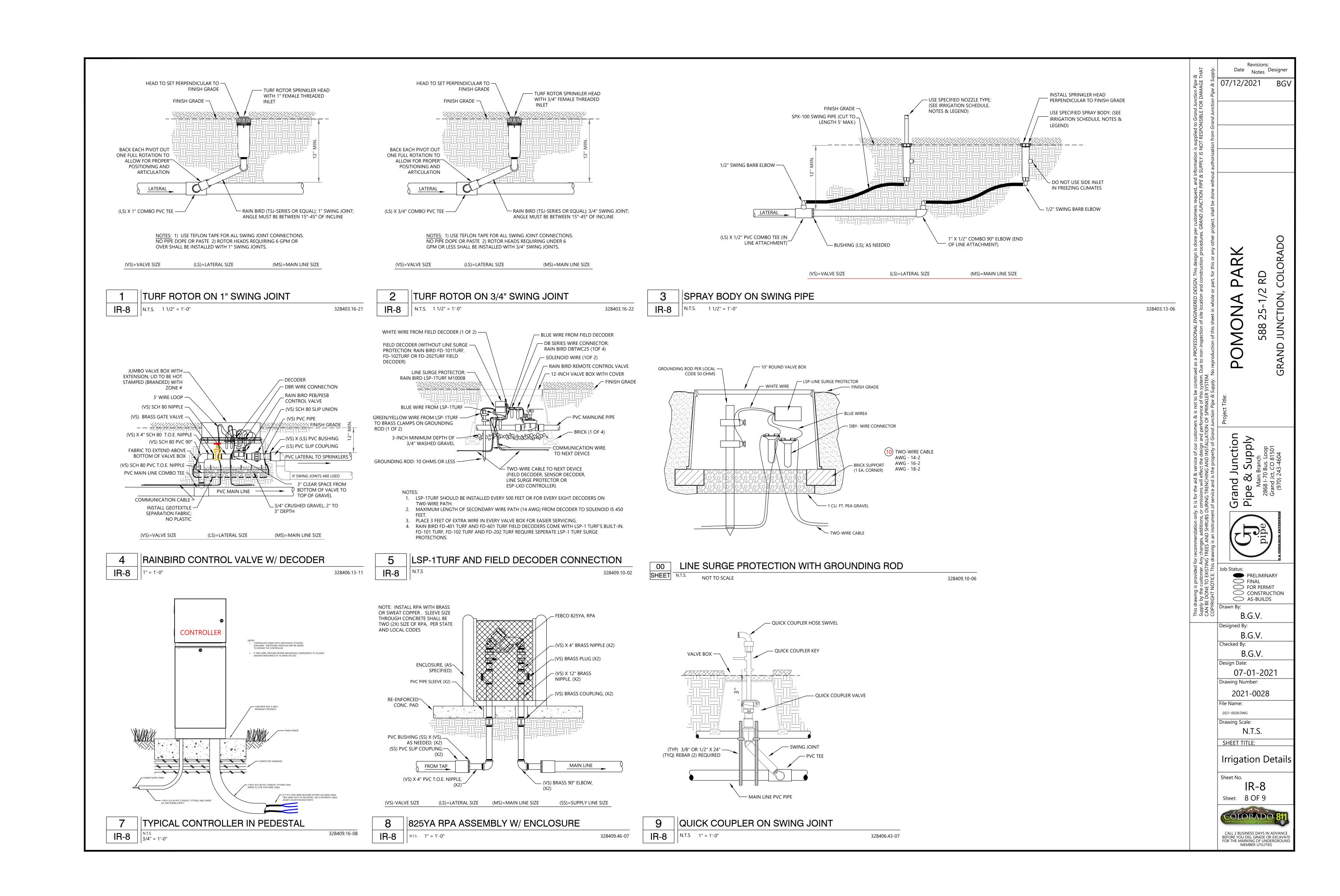
CÓLORADO 817

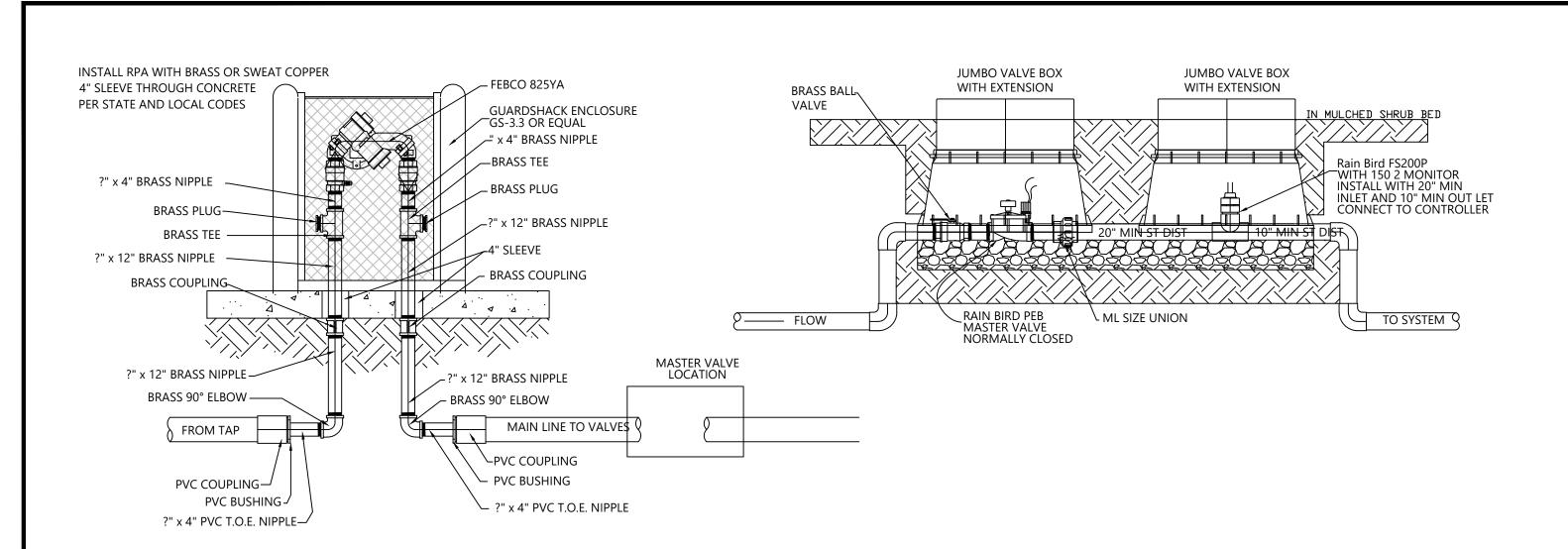
CALL 2 BUSINESS DAYS IN ADVANCE BEFORE YOU DIG, GRADE OR EXCAVATE FOR THE MARKING OF UNDERGROUND MEMBER UTILITIES

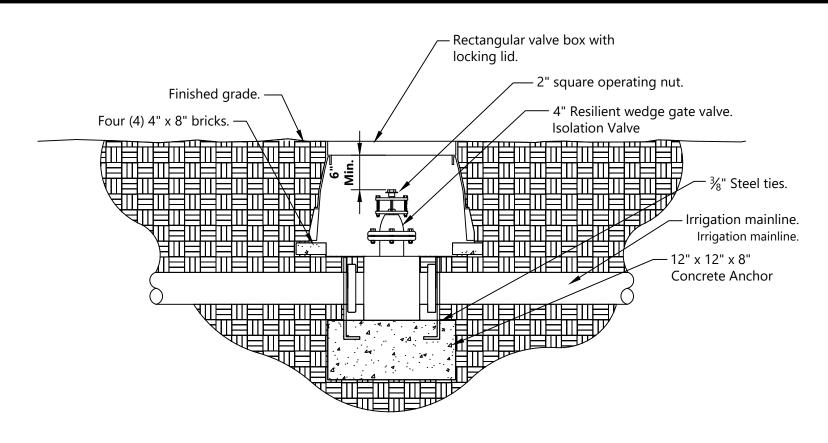
ALL LATERALS TO BE

NORTH









1- Install gate valve per manufacturer's specifications and recommendations.

2- Valve box shall be wrapped with minimum 3 mil. thick plastic and secure it to valve box using duct tape or electrical tape.

3- Valve box shall be located in planting area.

TYPICAL BACKFLOW WITH MASTER VALVE AND FLOW SENSOR

IR-9 N.T.S

N.T.S

IR-9

IR-9

ISOLATION VALVE DETAIL

**IRRIGATION NOTES:** 

1. ALL WORK SHALL BE PER EXISTING COUNTY OR STATE CODE AND IS SUBJECT TO INSPECTION AND APPROVAL BY APPROPRIATE INSPECTORS AND OWNER REPRESENTATIVE.

2. INSTALLATION CONTRACTOR TO BE RESPONSIBLE FOR ALL INSTALLATION STANDARDS AND PRACTICES.

3. INSTALLATION CONTRACTOR TO BE RESPONSIBLE FOR ALL PERMITTING AND INSPECTION REQUIREMENTS.

4. ALL PIPE SHOULD BE SLEEVED WHEREVER CONCRETE IS TO BE OVERLAID.

5. ALL SLEEVES TO BE 2 TIMES THE DIAMETER OF THE PIPE TO BE SLEEVED.

6. ALL MAIN LINE SLEEVES TO HAVE AN ADDITIONAL SLEEVE AT SAME FOR CONTROL WIRES

7. ALL MAIN LINE PIPES AND LATERAL PIPE TO HAVE TRACER WIRES INSTALLED FOR LOCATION PURPOSES.

8. WIRE SPLICES TO BE LOCATED IN A VALVE BOX AT LEAST 10" (INCH) ROUND OR LARGER.

9. MAIN LINE TO BE BURIED MINIMUM OF 18" TO TOP MAIN LINE OF PIPE.

10. MAIN LINE PIPES LARGER THAN 3" SHALL HAVE THRUST BLOCKS AT ALL INTERSECTIONS AND DIRECTIONAL CHANGES.

11. IRRIGATION PLAN IS DIAGRAMMATIC. ANY COMPONENTS SHOWN ON PLAN OUTSIDE OF LANDSCAPE ARE SHOWN FOR ILLUSTRATION CLARIFICATION ONLY.

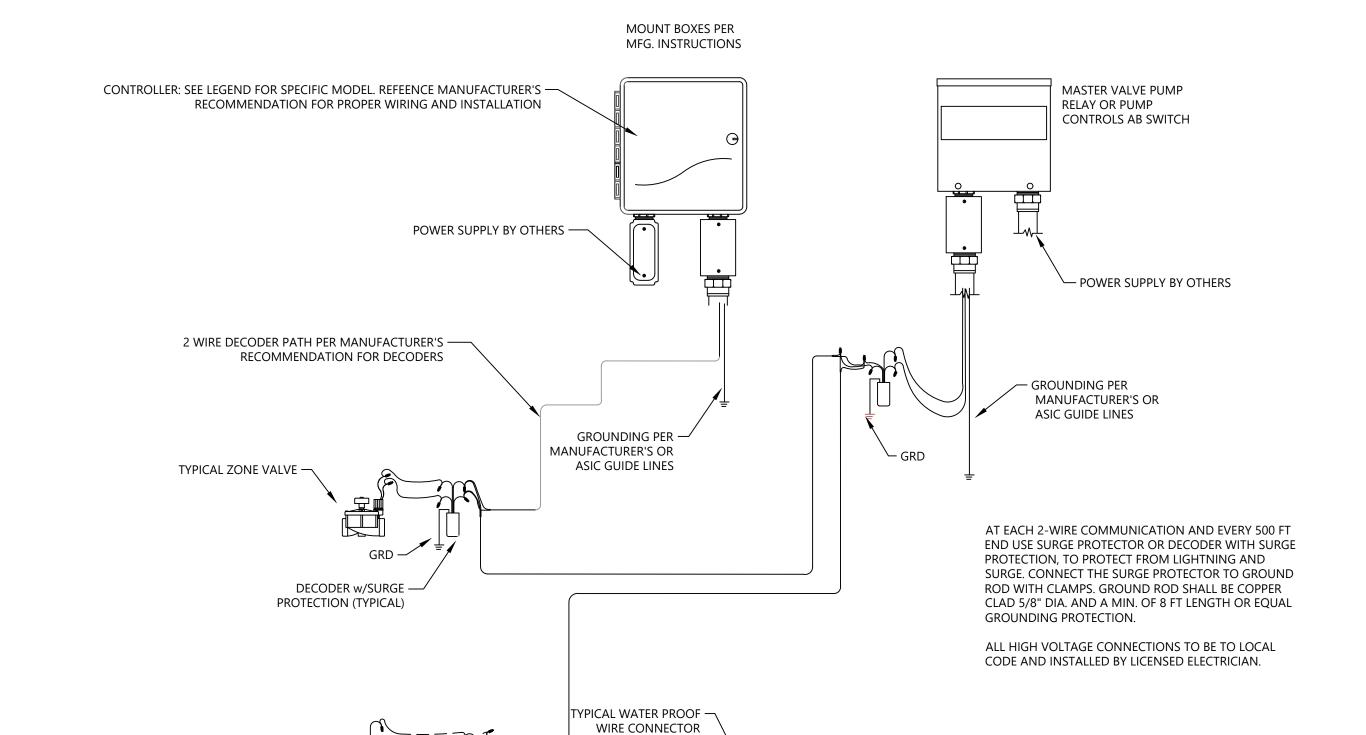
12. SWING PIPE SHALL BE USED ON ALL SPRINKLER HEADS WITH A FLOW UNDER 6 GPM, WITH MAXIMUM LENGTH OF SWING PIPE NO LONGER THAN 5'(FOOT). ALL SPRINKLER HEADS WITH A FLOW OVER 6 GPM SHALL BE INSTALLED WITH SWING JOINTS

13. ISOLATION VALVES TO BE LOCATED IN 10" (INCH) ROUND VALVE BOX OR LARGER.

14. FOR OBSTRUCTIONS (ELECTRICAL TRANSFORMERS, TREES, FIRE HYDRANTS, ETC...) THAT WILL INTERFERE WITH PROPER COVERAGE OF SPRINKLER HEADS, WILL REQUIRE THE ADDITION OF PROPERLY PATTERNED HEADS AROUND OBSTRUCTION IN ORDER TO PROVIDE REQUIRED HEAD TO HEAD COVERAGE TO ALL IRRIGATED AREAS.

15. SPRINKLER HEADS TO BE SET PERPENDICULAR TO FINISHED GRADE AND ADJUSTED TO PREVENT OVER SPRAY ONTO NON IRRIGATED AREAS.

16. LATERALS ARE SIZED AT TRANSITIONS ONLY, SEGMENTS THAT ARE NOT NOTED WILL BE THE SAME SIZE AS ADJACENT SEGMENTS. UP STREAM SEGMENTS WILL NEVER BE SMALLER THAN ANY DOWN STREAM SEGMENTS ON THE SAME LATERAL.



TWO WIRE DECODER CONTROLLER AND INSTALLATION SEE MANUFACTURER'S RECOMMENDATION FOR INSTALLATION INSTRUCTION FOR INDIVIDUAL DECODERS AND SURGE PROTECTION

TYPICAL ZONE VALVE —

TWO WIRE DECODER CONTROLLER AND INSTALLATION

328409.10-05

328409.10-05

GROUND ROD OR EQUAL PROTECTION, PER MANUFACTURER'S RECOMMENDATION

GRD


07/12/2021

Date Notes Designer

X NOM

7

Grand Jur Pipe & Su Main Bran 2868 1-70 Bus Grand Jct, CO (970) 243-4



Job Status: PRELIMINARY FINAL O FOR PERMIT CONSTRUCTION AS-BUILDS

> B.G.V. Designed By:

Drawn By:

Checked By:

B.G.V. Design Date:

07-01-2021 Drawing Number: 2021-0028

File Name:

2021-0028.DWG Drawing Scale:

N.T.S. SHEET TITLE:

Irrigation Detail

Sheet No. Sheet: 9 OF 9

