Lincoln Park Pickleball Courts and Canyon View Park Tennis

City of Grand Jucob Fats and Recreation



PROS Master Plan Overview

The Parks, Recreation, and Open Space (PROS) Master Plan was adopted by Grand Junction City Council on January 6, 2021. The Master Plan was driven by community input and will help guide decisions on projects and services in the Grand Junction Parks and Recreation system over the next 10 years.

A variety of research and input methods went into developing this plan including:

- 997 responses from a statistically valid survey
- 1,481 additional responses from an open link survey (not statistically valid)
- 11 public meetings, online engagement, and a level of service analysis
- Over 3,000 people overall were involved in the PROS Master Plan



PROS Master Plan Overview

Q 17: What new/additional parks, trails, open space, recreational facilities, and amenities would you like to see provided? Check your top SIX choices.

Invite vs. Open Link

	Overall	Sample	Open Link
Community center (indoor recreation, community spaces and aquatic facilities)	63%	63%	62%
Trail connections and expansions for hiking, biking, and walking	57%	60%	54%
River conservation, access, and improvements	43%	46%	41%
Indoor warm water leisure pool: lazy river, zero-depth entry	40%	36%	43%
Natural areas and open space land(s) for views and habitat	39%	43%	35%
Traditional parks with shelter, picnic area, playground, and grass	30%	35%	27%
Neighborhood parks in new developments	30%	34%	26%
Splash pads	28%	28%	28%
Matchett Park (outdoor facilities for soccer, lacrosse, football, softball, pickleball, basketball)	27%	24%	30%
Matchett Park (indoor facilities)	26%	22%	29%
Whitewater park	22%	21%	24%
Improving park and street trees: pruning, planting, removal, etc.	18%	23%	15%
Dog park	18%	23%	14%
Indoor ice arena	1796	13%	20%
Pickleball courts	12%	8%	15%
Field house (indoor turf field/s)	11%	10%	13%
Skate and bike park (can be used for biking, skateboarding)	11%	9%	12%
Disc golf	10%	10%	10%
Tennis courts	6%	6%	7%
Other		8%	6%
n=	2,138	933	1,205



Source: RRC Associates and GreenPlay



Proposed Plan

Establish a pickleball complex at Lincoln Park and expand the tennis complex at Canyon View. This would aid in attracting large scale tournaments with the following plan:

Canyon View Park

- 4 new tennis courts would be built at Canyon View Park
- 16 TOTAL tennis courts at Canyon View Park
- Existing 12 courts would be lit; 4 new would not

Lincoln Park

- The 4 tennis courts at Lincoln Park would be converted to pickleball courts in addition to converting the
- quickstart courts to regulation pickleball courts
 20 TOTAL pickleball courts at Lincoln Park





Proposed Plan

2022 Budget Estimate

Canyon View Park

- Post Tension Courts
- Storm/Irrigation/Water
- Fill Material
- Mobilization
- Lights 6 Courts
- Survey
- Shade Shelter
- Parking Asphalt

Canyon View Cost: \$945,100

Lincoln Park

- Site Concrete
- Court Resurfacing
- Lights All 20 Pickleball Courts
- Landscape and Irrigation
- Fencing
- Shade Shelter

Lincoln Cost: \$470,000

Contingency: \$184,900

Overall Project Cost: \$1,600,000



Proposed Plan

Canyon View



Lincoln



Example Court Complexes

St. George Pickleball

Denver Tennis Club Complex



Current Community Locations

Pickleball Courts

- Lincoln Park
- Pineridge Park
- Lincoln Park Barn (Indoor)
- Bookcliff Activity Center (Indoor)
- Grand Junction Indoor Tennis
- Bookcliff Country Club

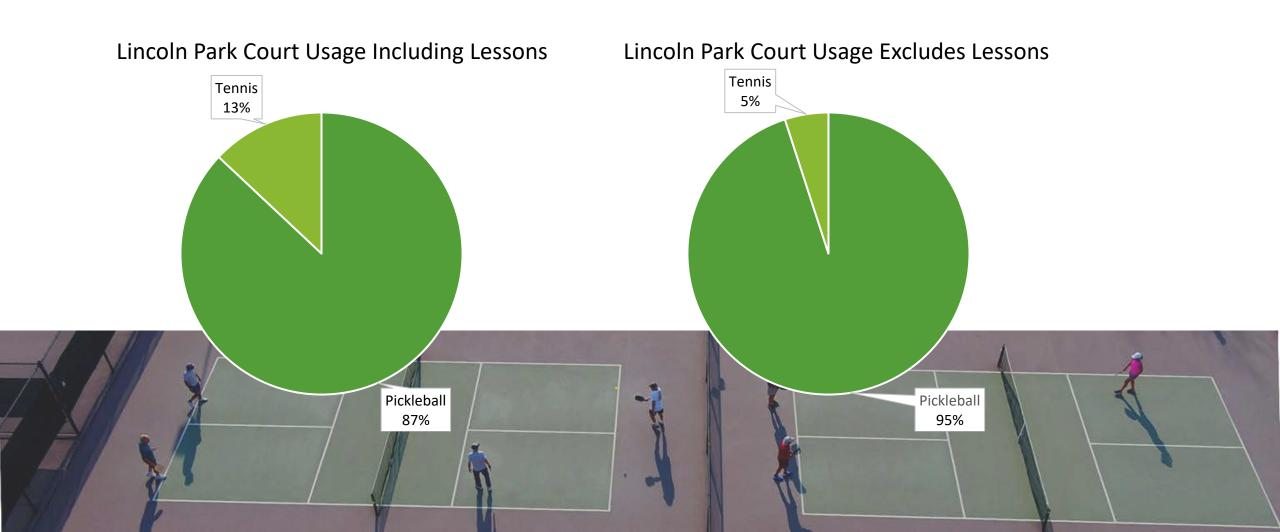
Tennis Courts

- Lincoln Park
- Canyon View Park
- Pineridge Park
- Colorado Mesa University
- Grand Junction Indoor Tennis
- Bookcliff Country Club
- Grand Junction High School



Current Court Usage at Lincoln Park

The Lincoln Park courts were monitored daily for a two-week period from July 7 – July 21, 2021. The number of players on the courts were counted from 8:00 a.m. – 8:00 p.m., every two hours.



Current Court Usage at Lincoln Park

Tennis

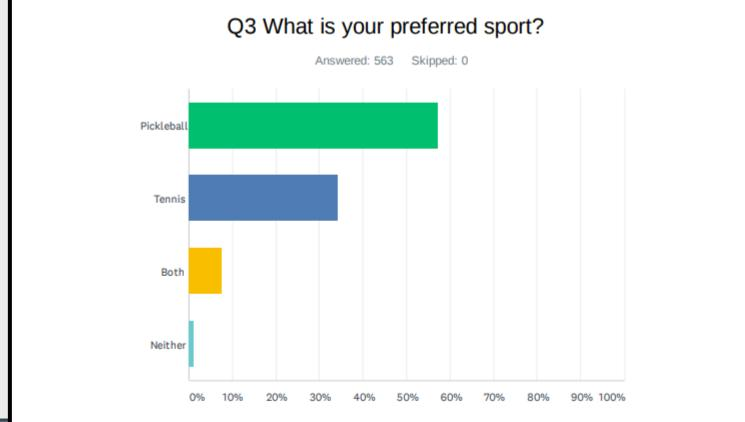
DATE	8:00am	10:00am	12:00pm	2:00pm	4:00pm	6:00pm	8:00pm	Includes Lessons	Excludes Lessons
Wednesday, July 7, 2021	0	20 (Youth Lessons)	1	0	0	0	0	21	1
Thursday, July 8, 2021	2	8	0	0	0	0	0	10	10
Friday, July 9, 2021	0	16 (Youth Lessons)	0	0	0	2	0	18	2
Saturday, July 10, 2021	0	0	0	4	0	0	4	8	8
Sunday, July 11, 2021	4	4	6	4	2	0	0	20	20
Monday, July 12, 2021	2	13 (Youth Lessons)	0	0	0	0	2	17	4
Tuesday, July 13, 2021	0	0	0	0	0	0	0	0	0
Wednesday, July 14, 2021	0	19 (Youth Lessons)	0	0	0	2	2	23	4
Thursday, July 15, 2021	0	0	0		0	2	0	2	2
Friday, July 16, 2021	0	19 (Youth Lessons)	2	0	0	2	0	23	4
Saturday, July 17, 2021	0	0	0	0	0	0	0	0	0
Sunday, July 18, 2021	0	0	0	0	0	0	0	0	0
Monday, July 19, 2021	4	18 (Youth Lessons)	2	0	0	2	0	22	4
Tuesday, July 20, 2021	0	1	0	0	2	3	1	7	7
Wednesday, July 21, 2021	2	14 (Youth Lessons)	0	0	0	0	0	0	0
								171	66

Current Court Usage at Lincoln Park

Pickleball

DATE	8:00am	10:00am	12:00pm	2:00pm	4:00pm	6:00pm	8:00pm	Includes Lessons	Excludes Lessons
Wednesday, July 7, 2021	33	37	0	0	0	4	8	82	82
Thursday, July 8, 2021	16	55 (30 Youth Lessons)	12	0	0	0	0	83	53
Friday, July 9, 2021	37	33	0	0	0	6	0	76	76
Saturday, July 10, 2021	32	25	7	9	2	0	0	75	75
Sunday, July 11, 2021	36	21	7	6	4	0	0	74	74
Monday, July 12, 2021	19	19	0	0	0	8	9	55	55
Tuesday, July 13, 2021	23	35 (9 Youth Lessons)	8	0	0	0	0	66	57
Wednesday, July 14, 2021	23	37	8	5	0	18	29	120	120
Thursday, July 15, 2021	13	37 (26 Youth Lessons)	4		0	7	4	52	26
Friday, July 16, 2021	24	46	14	0	0	7	4	95	95
Saturday, July 17, 2021	33	27	8	12	4	10	0	94	94
Sunday, July 18, 2021	21	29	14	15	8	16	0	103	103
Monday, July 19, 2021	26	16	0	0	0	4	10	56	56
Tuesday, July 20, 2021	28	36	0	0	0	4	8	76	76
Wednesday, July 21, 2021	26	34	0	0	0	10	25	95	95
								1202	1137

Survey Results (as of 8/9/21)



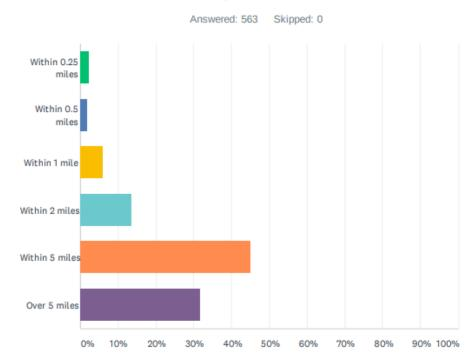


ANSWER CHOICES	RESPONSES
Pickleball	57.19% 322
Tennis	34.28% 193
Both	7.46% 42
Neither	1.07% 6
TOTAL	563



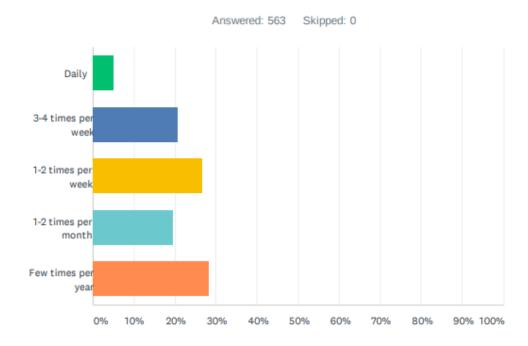
Survey Results (as of 8/9/21)

Q2 How close do you live to Lincoln Park?



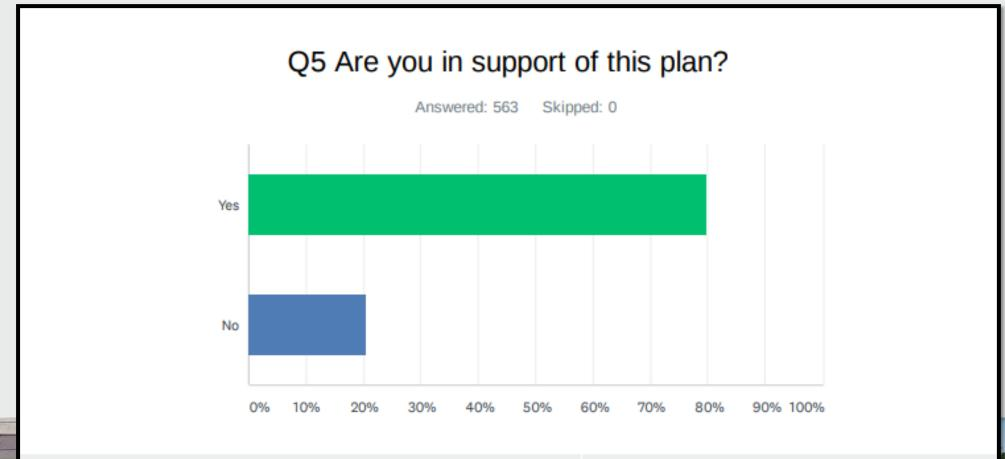
ANSWER CHOICES	RESPONSES
Within 0.25 miles	2.31%
Within 0.5 miles	1.95%
Within 1 mile	5.86%
Within 2 miles	13.32%
Within 5 miles	44.94%
Over 5 miles	31.62%
TOTAL	

Q4 How often do you play your preferred sport at Lincoln Park?



ANSWER CHOICES	RESPONSES	
Daily	4.97%	28
3-4 times per week	20.78%	117
1-2 times per week	26.47%	149
1-2 times per month	19.54%	110
Few times per year	28.24%	159
TOTAL		563

Survey Results (as of 8/9/21)



ANSWER CHOICES	RESPONSES	
Yes	79.75% 4	49
No	20.25%	14
TOTAL	5	63