	LIGH	TING	FIXT	URES	SCHEDULE	
TYPE	MANUFACTURER CATALOG NO.	MANUFACTURER CATALOG NO.	VOLTAGE MOUNTING # OF LAMPS	BALLAST LAMP TYPE LAMP CAT. #	DESCRIPTION	
A	METALUX 2G440A125LES	LITHONIA 2GT440A12.125ES	120 RECESSED T-BAR 4	UNIVERSAL SLH FLUORESCENT F40SP35RSWM	24"X48"X4" STATIC WHITE ENAMEL STEEL TROFFER WITH .125" ACRYLIC PRISMATIC LENS IN FLUSH STEEL DOOR	
x	HALO SURE-LITES PCX-5000-G	LITHONIA MSW1GEL	120 SURFACE WALL 2+2	NONE REQUIRED INCANDESCENT WITH UNIT	11"SQ X 2" DEEP SINGLE STENCIL FACE BATTERY PACK EXIT LIGHT - OFF WHITE NORYL HOUSING AND STENCIL	

1

.

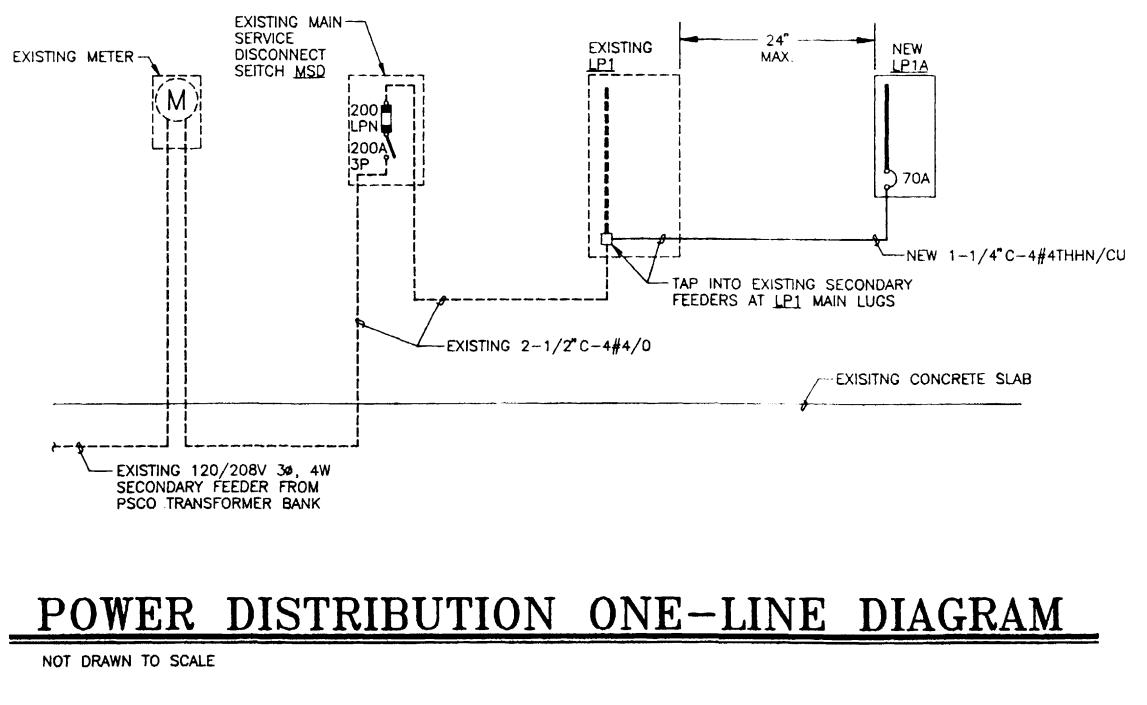
· •

•

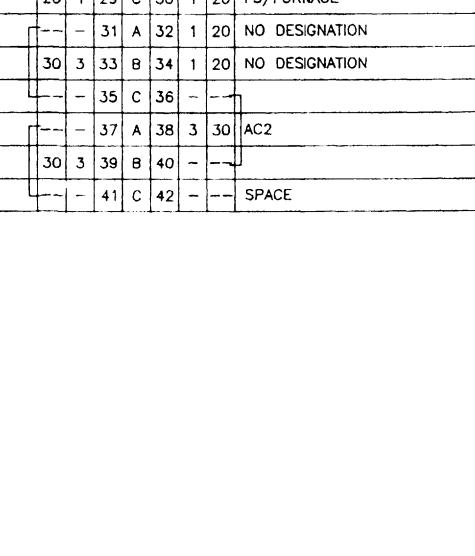
PANEL SCHEDULE: LP1A								
VOLTAGE: 120/208 PHASE: 3				WRES: 4			4	MOUNTING: SURFACE
MAIN BREAKER: 70 AMP MAIN LU			LUG	S:			· · · · · · · · · · · · · · · · · · ·	BUS: 125 AMP
CONNECTED LOAD: 7,520VA ØA: 2,540VA Ø				3: 2	,580)VA	ØC:	2,400VA DEMAND LOAD: 6,320VA
DESCRIPTION	A M P S	P O L E S	CKT NO	P H A S E	CKT ZO	P O L S	A M P S	DESCRIPTION
GAME ROOM LIGHTING	20	1	1	А	2	1	20	GAME ROOM RECEPTACALS/ NORTH AND EAST
GAME ROOM RADIANT HEAT	20	1	3	B	4	1	20	CANE POON PECEPTACALS /
GAME ROOM EVAPORATIVE COOLER	20	1	5	С	6	1	20	
SPACE	20	1	7	Α	8	1	20	SPACE
SPACE	20	1	9	В	10	1	20	SPACE
SPACE		1	11	С	12	1	20	SPACE

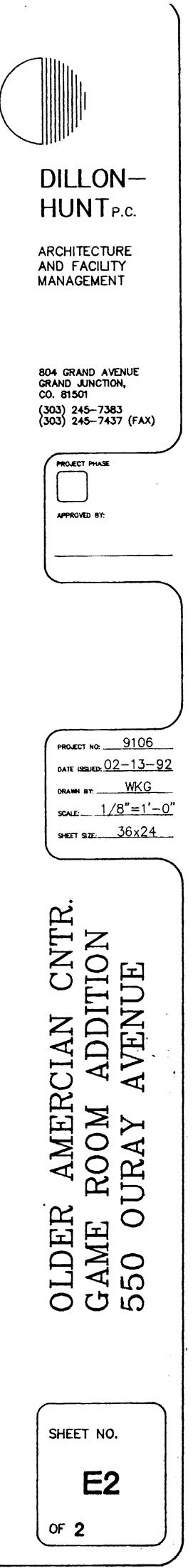
.

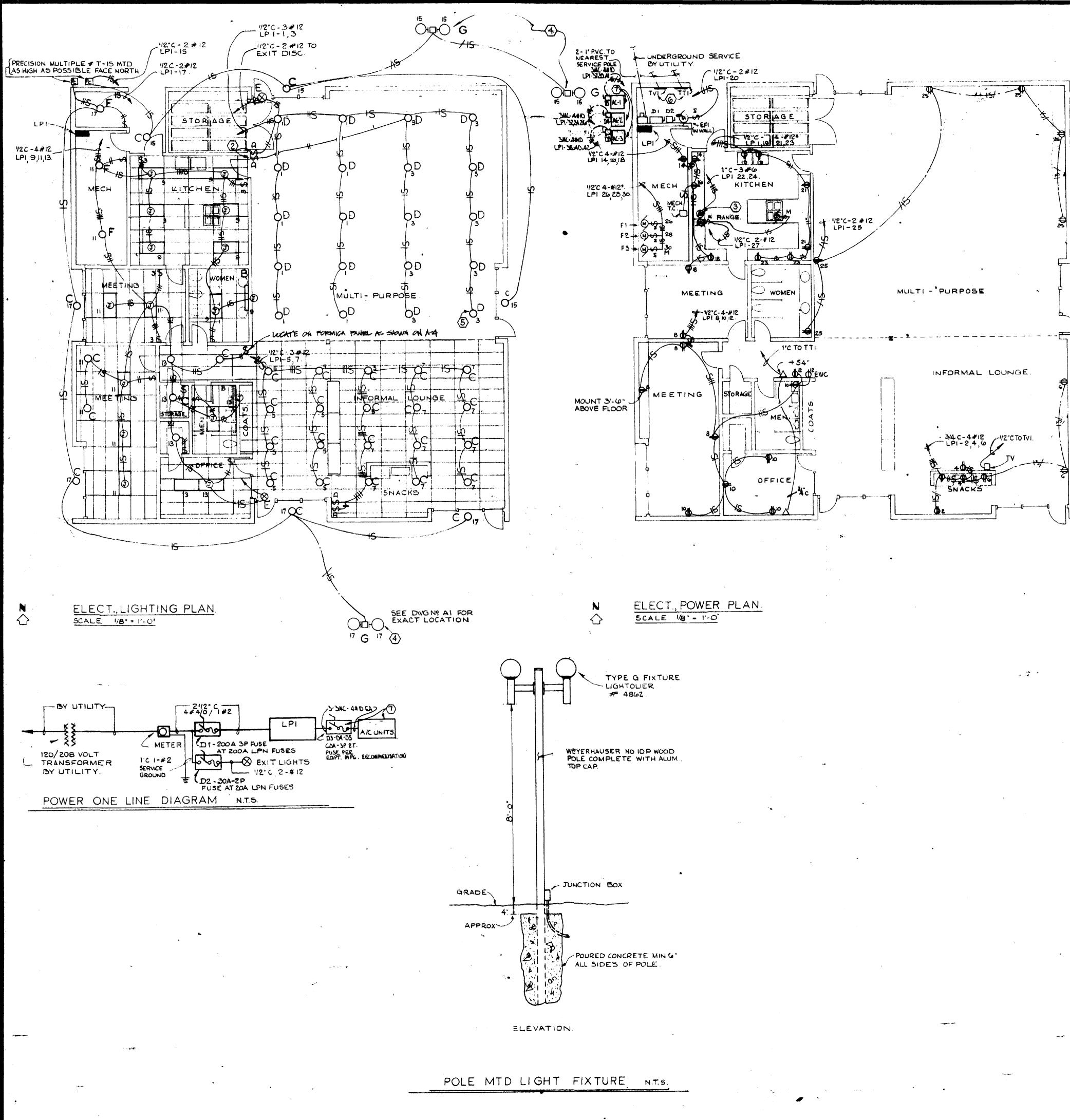
PANEL SCHEDULE: LP1 (EXISTING)								
VOLTAGE: 120/208 PHASE:	3	3		WRES:		S:	4	MOUNTING: SURFACE
MAIN BREAKER:	MA	MAIN LUC		GS: 225 /		5 A	MP	BUS: 225 AMP
CONNECTED LOAD: 63,540 ØA:	18,	18,520 ø		B: 22,550		50	¢C:	22,470 DEMAND LOAD:
DESCRIPTION		P O L E S	C K T N O	P H A S E	C K T N O	P O L E S	へ 凶 ゆ ら	DESCRIPTION
LIGHTS/MULTI-PURPOSE	15	1	1	A	2	1	15	RECEPT'S/LOUNGE
LIGHTS/MULTI-PURPOSE	15	1	3	в	4	2	50	RANGE
LIGHTS/LOUNGE	20	1	5	С	6			
LIGHTS/LOUNGE	20	1	7	A	8	1	20	RECEPT'S/MEETING
LIGHTS/KITCHEN & WOMEN	20	1	9	В	10	1	20	RECEPT/EWC
LIGHTS/MECH. & MEETING	20	1	11	С	12	1	20	RECEPT'S/OFFICE
LIGHTS/HALL, MEN & OFFICE	20	1	13	A	14	1	20	RECEPT'S/MECH. & KITCHEN
LIGHTS/EXTERIOR	20	1	15	8	16	1	20	RECEPT'S/KITCHEN
LIGHTS/EXTERIOR	20	1	17	с	18	1	20	RECEPT'S/KITCHEN
LIGHTS/EXTERIOR	20	1	19	Α	20	1	20	EXHAUST FAN
RECEPT'S/KITCHEN	20	1	21	B	22	1	20	RECEPT'S/LOUNGE
RECEPT'S/KITCHEN	20	1	23	С	24	1	20	RECEPT'S/LOUNGE
RECEPT'S/KITCHEN ,	20	1	25	A	26	1	20	F1/FURNACE
DISPOSAL & HOOD	15	1	27	8	28	1	20	F2/FURNACE
SPARE	20	1	29	С	30	1	20	F3/FURNACE
	+	-	31	A	32	1	20	NO DESIGNATION
AC1	30	3	33	8	34	1	20	NO DESIGNATION
	-	_	35	с	36			
		-	37	A	38	3	30	AC2
AC3	1	3	T	в	1	1	1	



09101411.tif







•

•

.

		r.			•
	KEY	TYI	•	NO.	ī
	A	FLUO	REACEN	4	
	В			2	
	С	wCAN	DESCEN	I	
	D				
۰. ۱	E			2	
	F			1	
•	G			1	
			CON CON CON CON CON NUM NUM NUM DUS SPE JUN SAN SIN SIN TWO DIN WA FLL INC.	MB DUIT RL DUIT RL DUIT RL DUIT RL ABER O PLEX ECIAL S	

NOTES:

	ALL LIGHT
2	1500 WATT
3	50 AMP 3 PO
4	EXACT LOC
5	INSTALL TY
6	TTI& TVI T
$\langle \overline{r} \rangle$	CONDECT UNDER PROVIDE 3-31

		FIXTURE	SCHEDULE							
LAMPS		BALLAST								
	TYPE	BALLAST	MOUNTINO	LENSE	COLOR	MANU FACTURE	REMARKS			
	F40/ww	CON RAPID START	RECESSED CLG	ACRYLIC PRISMATIC	STD.	DAY BRITE # 24GR4 RA				
	F40/WW		SURFACE			DAYIBRITE #46242-4	and the second			
	150/ R40	NONE	RECESSED CLG	NONE		HALO # H7-410,				
	100A/CL		PENDANT CLG	SMOKE GLASS		LIGHTOILER # 40841.				
	257.612		WALL	WHITEON GREEN GLASS		HALO # H2630 2-CIRCUIT - 120V	EXIT			
	100 A		SURFACE CLG	NONE	P .	P&S # 34.				
	100 G 40		WOOD POLE SEE DE TAIL	SMOKE GLASS	BLK ●	LIGHTOILER #4862	2-FIXTURES ON FIDPVEYERHAUSER WOOD POLE,			
						1				
						.				
		•		, .		•				
	•									

OL LEGEND	
IN CONCEALED IN WALL OR CEILING IN CONCEALED IN FLOOR OR UNDERGROUND	LIGHTS MULTI-PURPOSE 1500 1 2 1000 CO'S LOUNGE
UN EXPOSED.	LIGHTS MULTI-PORTOSE 1500 3 4 1000
OF HOT CONDUCTORS IN CONDUIT.	LOUNGE. 1500 4 6 1000
F GROUND CONDUCTORS IN CONDUIT.	1500 7 1000 MEETING
CONV. OUTLET.	KITCHEN & WOMEN 1500 + 10 - 800 EWC
POWER OUTLET	MECH, MEETING 1500 11 12 1000 OFFICE
NBOX	HALL, NEN OFFICE 1500 13 14 1000 MECH KITCHEN
DISCONNECT	EXTERIOR 900 15 16 1000 KUTCHEN
MOTOR STARTER	
POLE SWITCH	CO'S KITCHEN
SWITCH WITCH	1000 21 22 5000 RANGE
SWITCH	MULTI-PURPOSE 1000 23 26 5 700 FI
LEPHONE OUTLET	DISPOSAL & HOOD AND 15 28 20 1600 F2 34 H
SCENT LIGHT FIXTURE	SPARE IP SPACES
KENT LIGHT FIXTURE CEILING	24 - 3300
	26 3390
	(AIGL 240 37 38 380 AIG3 (-
CIRCUIT PANEL	
	ALL CIRC BREAKER MIN 10000 A.IC.
1	PANELBOARD LP1
	LOAD IN WATTS DESCRIPTION

T FIXTURES TYPE A EXCEPT AS NOTED.

T DIMMER

OLE RANGE OUTLET

CATION BY ARCHITECT. SEE DWG Nº AL

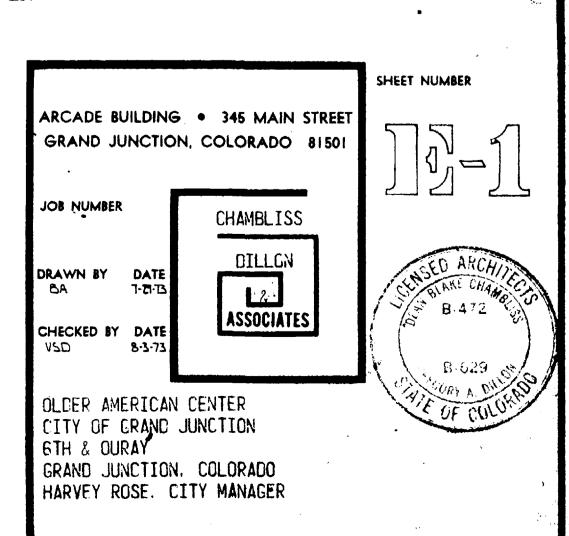
YPE D'FIXTURES WITH BOTTOM OF FIXTURES W BOTTOM OF THIS JOISTS

TO BE 2'x 2'x 3/4" PLYWOOD.

DER NECH ALTERNATE. IF ALTERNATE NOT ALLEPTED DIA PVC. LONDUITS FROM LPI TO 2'0" OUTSIDE BLOG LAP.

,

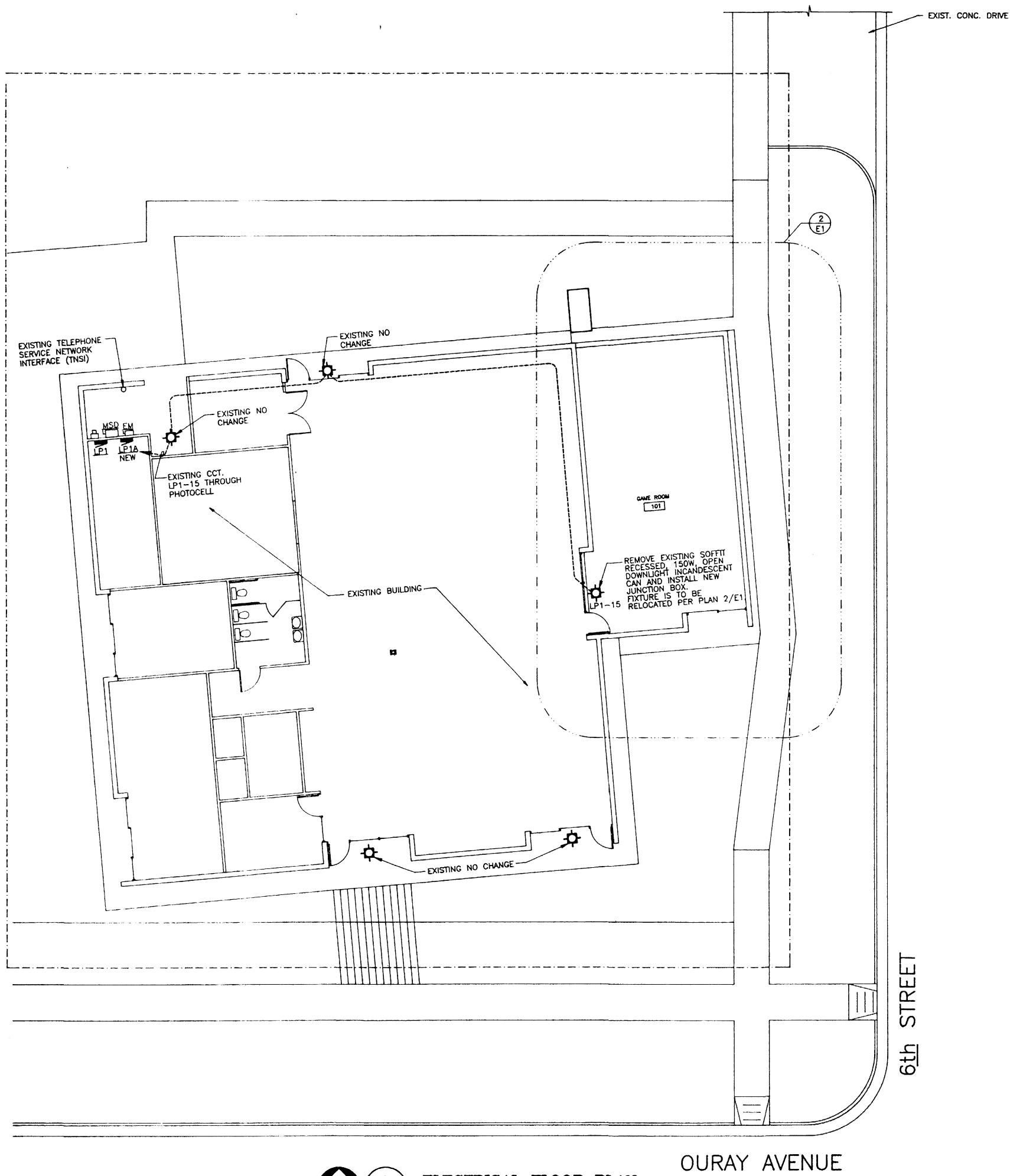
•



* IF AIL ALTEINATE NOT ACCEPTED FZ WILL BE 112HP , PROVIDE ISA CIB

09101509.TIF

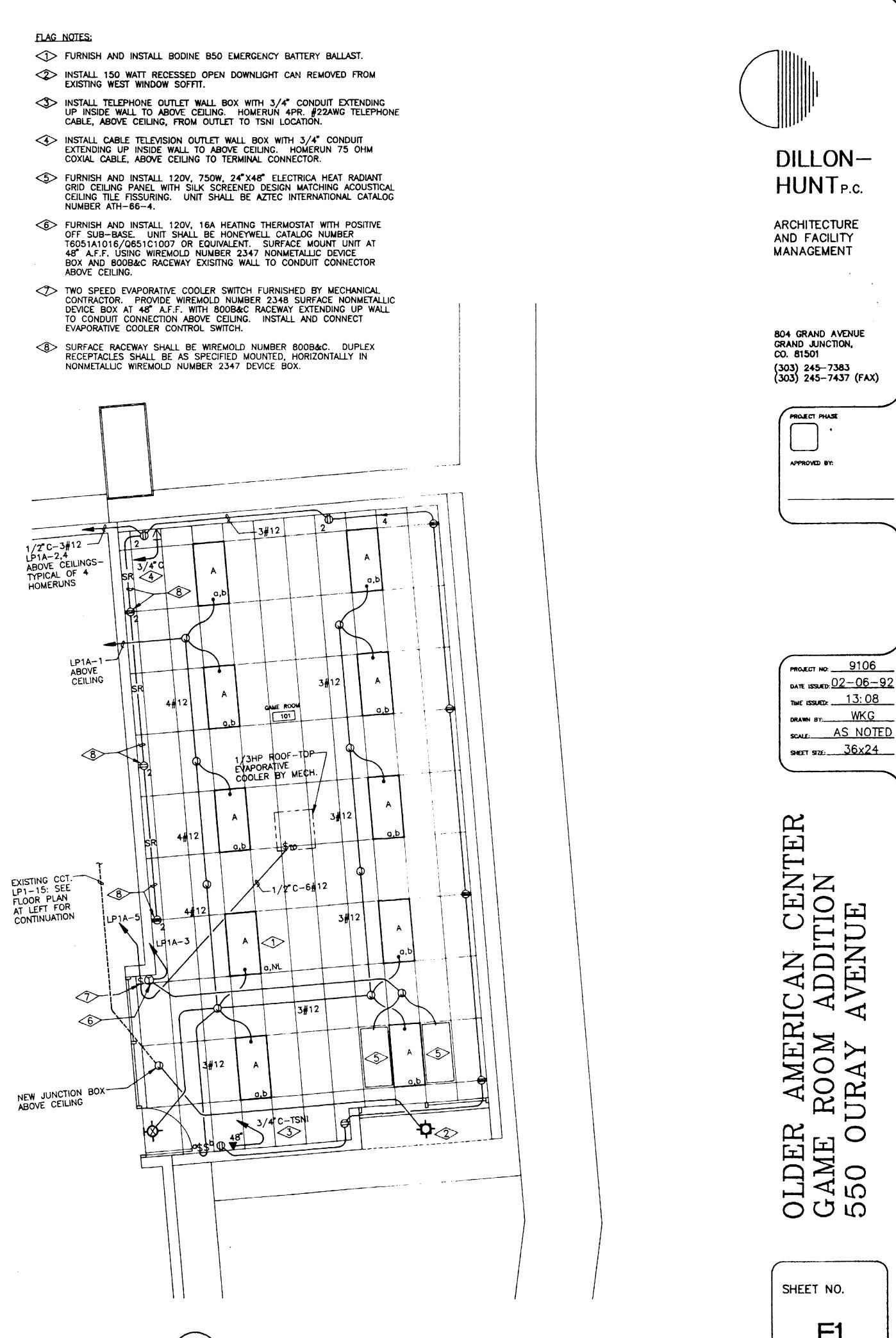
3425





- ABOVE CEILING.

E1



GAME ROOM ELECTRICAL PLAN

E1 OF 2 09101410.tif