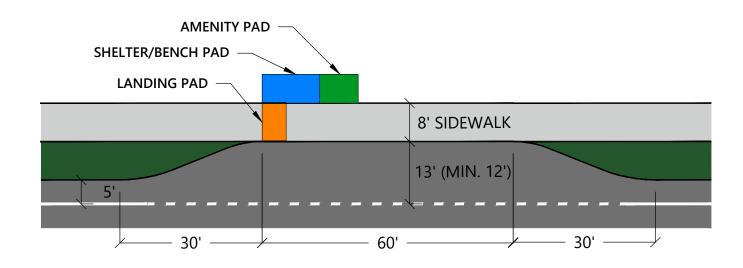
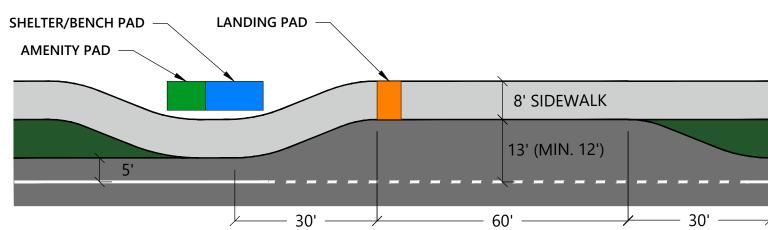
## Appendix G. Standard Design Concepts



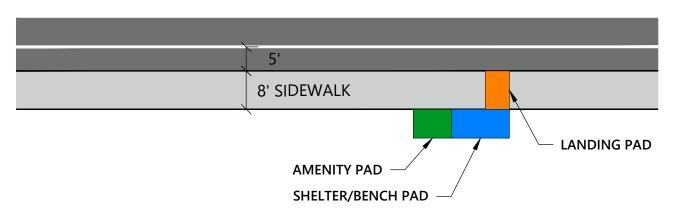


Figure 6
North Avenue Enhanced Transit Corridor Study
Corridor Vision Cross Section



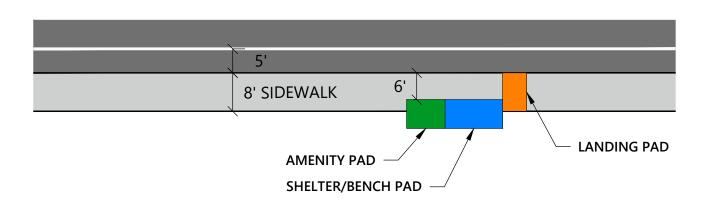


**BUS PULLOUT - CONSTRAINED** 



**BUS PULLOUT - UNCONSTRAINED** 

IN LINE STOP - UNCONSTRAINED



IN LINE STOP - CONSTRAINED

**DIMENSIONS:** 

LANDING PAD: 8' DEEP X 5' SIDE SHELTER PAD: 8' X 16' (MIN. 6' X 10') BENCH-ONLY PAD: 3' X 8' (MIN. 3' X 6') AMENITY PAD: 6' X 8' (MIN. 3' X 5')



Figure 20 North Avenue Enhanced Transit Corridor Study Bus Stop Configurations