



ADDENDUM NO. 1

DATE:July 7, 2016FROM:City of Grand Junction Purchasing DivisionTO:All OfferorsRE:Justice Center Security Management System IFB-4253-16-NJ

Offerors responding to the above referenced solicitation are hereby instructed that the requirements have been clarified, modified, superseded and supplemented as to this date as hereinafter described.

Please make note of the following clarifications:

- 1. **Site Visit Sign-In Sheet:** The Sign-In Sheet for the Mandatory Pre-Bid Meeting is attached to this <u>Addendum 1</u>.
- Question 1: "Whether companies from Outside USA can apply for this? (like,from India or Canada)" Response: There are no restrictions on whether companies outside the USA can provide a response or not. As long as they are able to meet the requirements of the solicitation, then there are no further restrictions.
- 3. Question 2: "Whether we need to come over there for meetings?" Response: There is a mandatory site-visit prior to responses being due. Also the awarded contractor will be required to perform installation and maintenance services onsite. Please see the solicitation document for further details.
- Question 3: "Can we perform the tasks (related to RFP) outside USA?" Response: Please refer to Question and Response 2 of this <u>Addendum 1</u>, and refer to the solicitation for further details.
- 5. **Question 4:** "Can we submit the proposals via email?????" Response: Responses cannot be submitted via email. Responses must be submitted electronically via the Rocky Mountain E-Purchasing website https://www.rockymountainbidsystem.com/City-of-Grand-Junction.asp?AgencyID=1123&PageType=open#openSolicitations. Documents can also be accessed via our website below. You must be registered with the RMEPS website to submit a response to the solicitation. The site offers free and paying registration for vendors. A Vendor Registration Guide for the free registration option can be found on our website at: http://www.gjcity.org/bids/. You may run into issues with registration from outside the USA, and in that case, please contact the 800 vendor help line and they will assist you through the registration process.

6. **Question 5:** "Quick question will you accept substitutions to the RS2 Technologies, like Lennel?"

Response: The Owner will not accept substitutions to the RS2 Technologies and are doing so to retain consistency of the infrastructure throughout the Owners facilities.

- 7. Question 6: "What is the plan for management of the Infographics Security Management System software during the transition to the new system (during cutover). Meaning disabling, silencing, removal of devices and systems as they are moved over to the new system. It is our assumption that will be managed by others." Response: This is the responsibility of the awarded contractor.
- 8. **Question 7:** "Do we have drawings and other technical documents on the existing system? Looking for I/O point assignments, device counts per floor, where they are terminated, etc."

Response: The available drawings have been attached to this <u>Addendum 1</u>.

9. Question 8: "Need a list of devices for which new wire will be required versus using the existing wiring."

Response: If existing wire is long enough to reach new RS2 cabinet, without splicing the wires. Then new wire doesn't need to be pulled.

The original solicitation for the project noted above is amended as noted.

All other conditions of subject remain the same.

Respectfully,

Nichla C for

Nicholas C Jones, Buyer City of Grand Junction, Colorado

	CITY OF	•	SI	TE/VISIT SIGN-IN SHEET
	Grand Junct		SOLICITATION TITLE:	Justice Center Security Management System
			SOLICITATION NUMBER:	IFB-4253-16-NJ
	Ę		SITE VISIT DATE:	Wednesday, June 29, 2016
			SITE VISIT TIME:	9:00 AM MDT
	Company Name	Representative Name	Phone Number	Email
1	Sirra Notention Systems	Jamie Whisner	720.881-6802	Juhisner @ sierra detention suprems
2	REDI AUTOMOTION	RANDY KIRKENDOLL	303-809-90/9	Juhisner & Sierra detention systems, RKIRKENDOLL @ REDI-AUTOMATION, COM
3	Current Solutions	Troy Polson	970-256-1175	troy ocurrent solutionsaj.com
4	FIRE TEAM SECURITY INC	MERAILL KIDDLE	970-260-0959	troy & current solutionsqj.com merrill@firetermsecurity.com
5				
6				
7				
8				
9				
10				
11				
12				
13				
14				
15				
16				
17				

						PR#2					PR#2					PR#2		PR#2		PR#2					PR#2			PR#2			PR#2													
						3	2	7	3	7	3	9	2	7	7	3	6	3	8	3	2	7	7	7	3	7	2	M	2	2	M	7	7											
Dool	Camera											22	23						28																									
eader					Secure	*Safe	Secure	Secure	*Safe	Secure	*Safe		Safe	Secure	Secure	*Safe	Secure	*Safe		*Safe	Secure	Secure	Secure	Secure	*Safe	Secure	Secure	*Safe	Secure	Secure	*Safe	Secure	Secure	Secure	PR#20	PR#24								
rd Re	ACU5-3	ACU5-2	ACU5-1	ACU5-0	ACU1-4	ACU0-2	ACU2-0	ACU0-1	ACU1-2	ACU1-3	ACU0-4	ACU0-5	ACU0-6	ACU1-0	ACU1-1	ACU2-4	ACU2-1	ACU2-6	ACU2-7	ACU2-5	ACU3-4	ACU3-5	ACU3-6	ACU3-0	ACU3-7	ACU3-1	ACU3-2	ACU4-0	1	ACU4-1	ACU4-6	ACU4-5	ACU4-4	ACU0-0	Delete									
ō	1-1034	-2054	-3044	-4038	-1001	-1005	-1022	-1029	-1037	-1038	-1042	-1043	-1047	-1050	-1059	-2002	-2002	-2063	-2112	-3002	-3031	-3037	-3048	-3054	-3055	-3063	-3074	-4002	-4026	-4036	-4050	-4052	-4066	ate#1	Gate#2	-0112	-1044	-1065	-1066	-1068	-2006	-2114	-3035	-3036

Special Systems

El noisivia

B&B Electric 2818 1/2 North Ave. Grand Junction, CO.

B

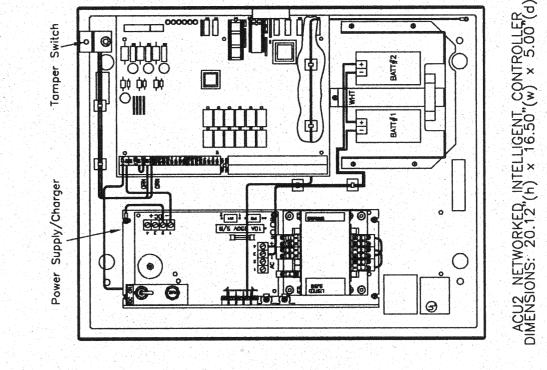
								् <u>र</u> •													
	Detail#	12	12	12	12	12	12	2	4	2	4	12	4	2	4	2	12	12	12	12	12
oors	Camera							45	49		47		46		48	19					
	FACP							Safe	Safe	Safe	Safe		Safe	Safe	Safe	Safe					
Monitored	Controller	ACU1-4Z2	ACU1-4Z3	ACU1-2	ACU1-3	ACU1-1	ACU1-0	ACU1-6	ACU1-192	ACU0-128	ACU0-129	ACU0-623	ACU1-205	ACU1-206	ACU1-196	ACU1-207	ACU0-422	ACU0-8	ACU2-522	ACU3-522	ACU4-522
2	Door#	1001-N	1001-S	3-1001	4-1001	1-1002	1-1003	1-1007	1-1017	1-1019	1-1021	2-1045	1-1062	1-1065	1-1070	1-1071	1-1075	2-1075	2-3006	1-3036	1-R001

5252 1/31/01

Greg Tolle

DATE

42×30



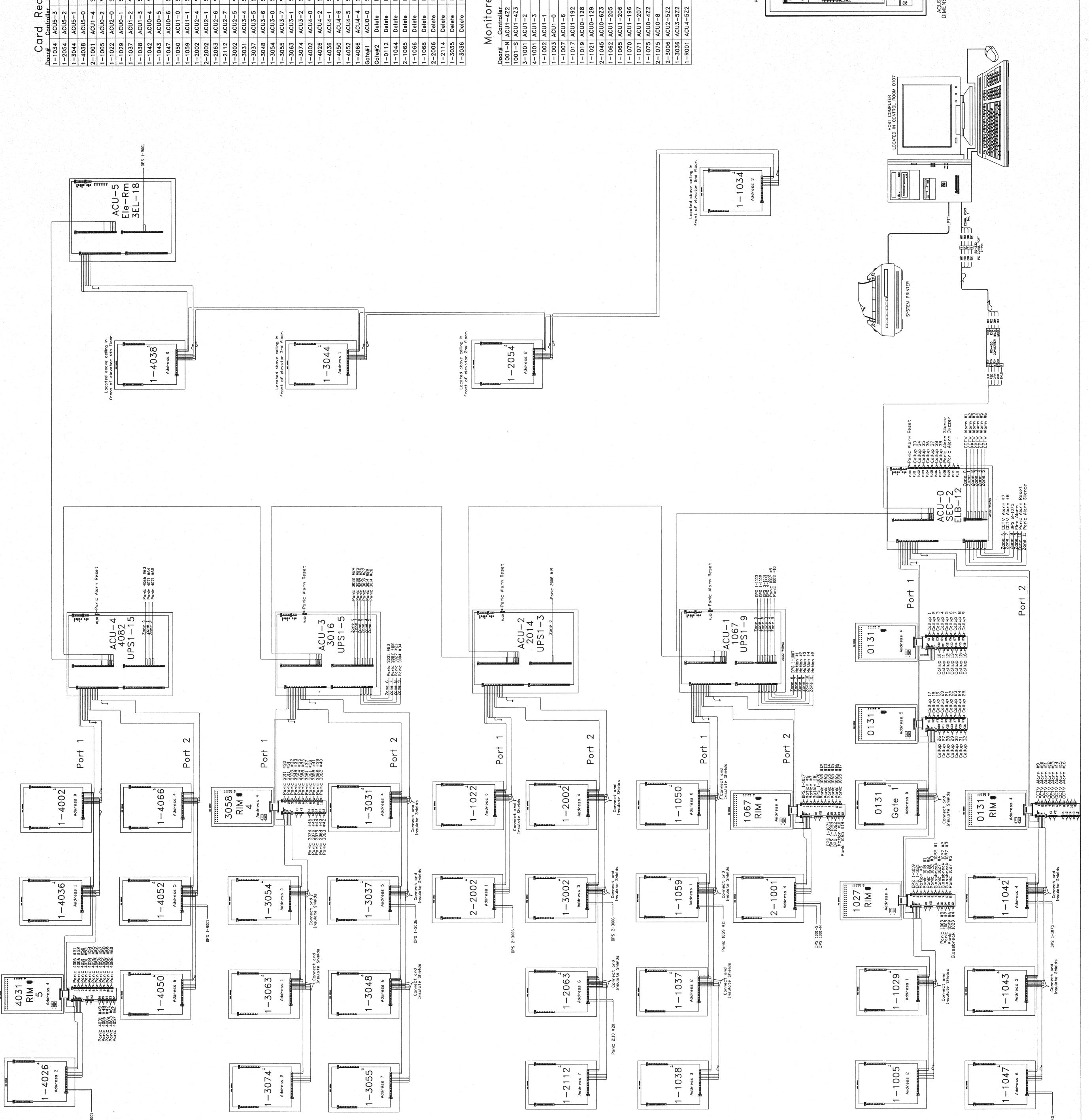
Grand Junction, Colorado

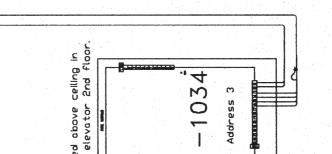
Mesa County Justice Center

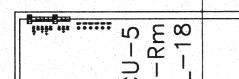
SHEET NO.

N

С С




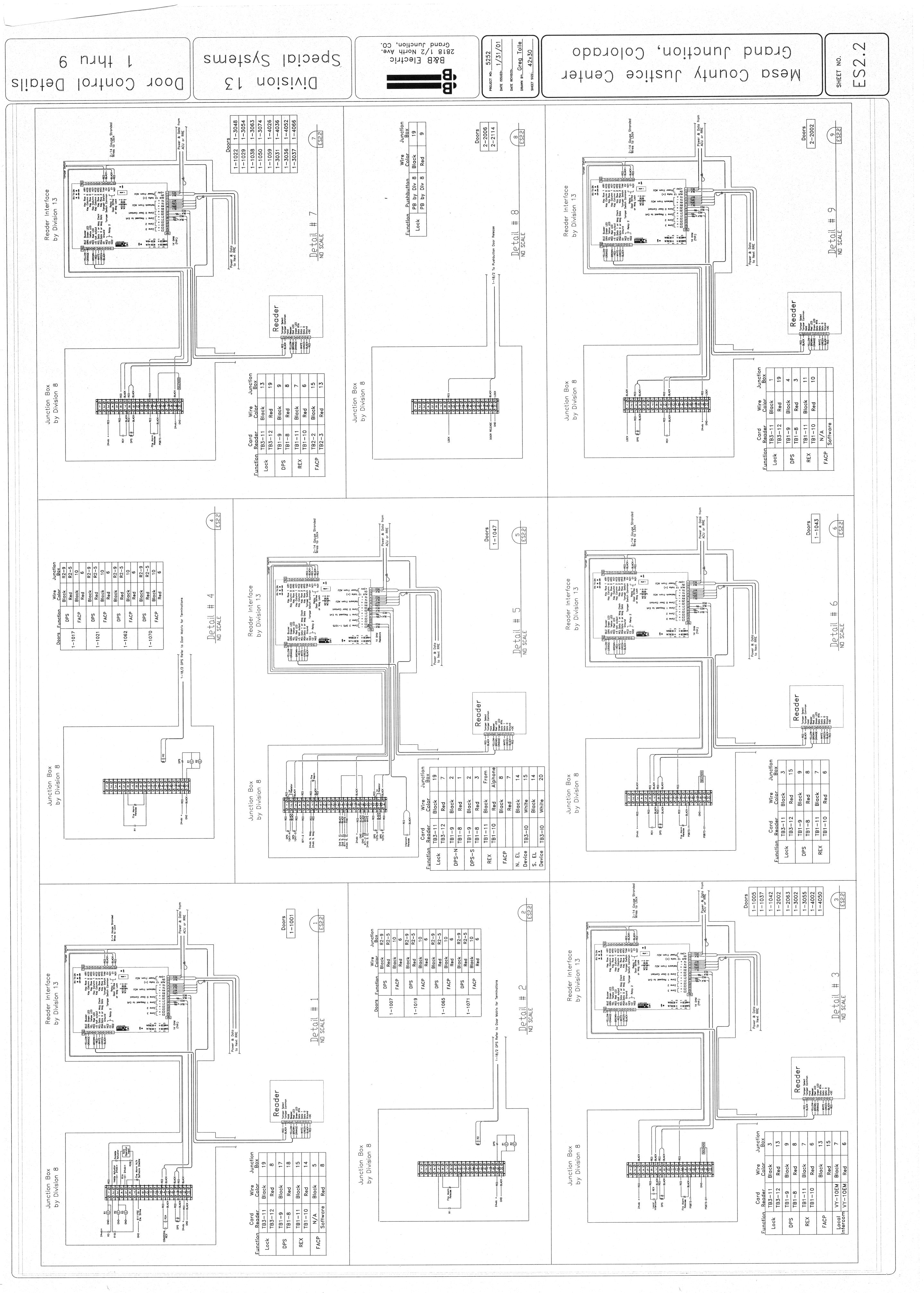




System Riser Plan

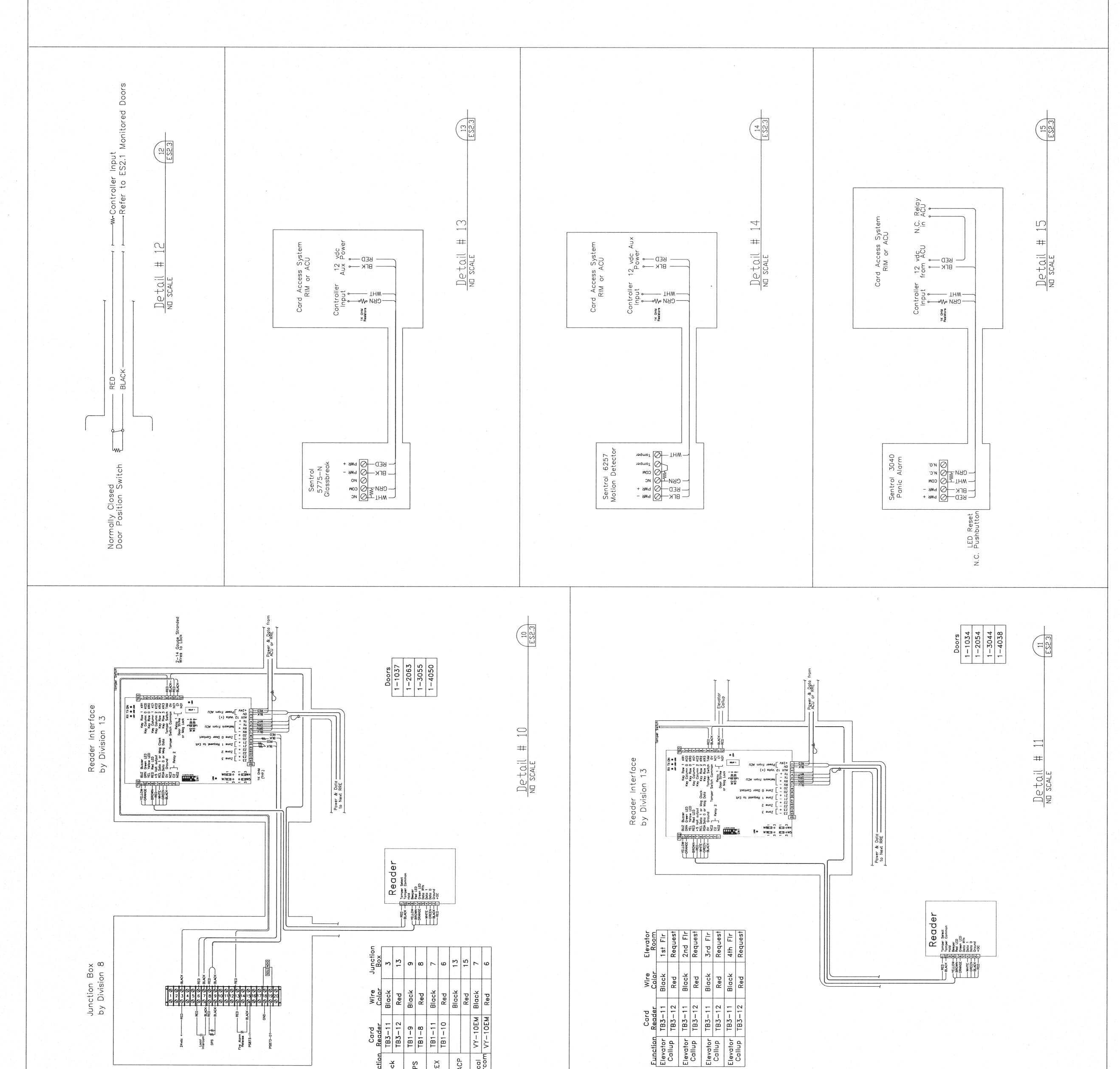
Card Access





SlibtaU Zf	ihru htrol		10	oQ		SU	uə. ΣI				vi(S		.9V.	A HT	o V S I S O N S V S S O N S S S S S S S S S S S S S S S S	8%8 188	281		PROJECT NO: 5252	DATE ISSUED: 1/31/01 DATE REVISED:	DRAWN BY: Greg Tolle SHEET SIZE: 42×30) pr tue						,			pu) I	DS S		V	SHEET NO.	1 7
	S S S S	Detail# 15 15	4 4 4	14	15	2 2 7	13 13	13	13	13	15	<u>5</u> 15 15	15 15	15	14	- 12 -	<u>1</u> 2 2 2 2 2 2	15	15 15	15	- 10 5	15	ກ 1 - 1	<u>0</u> <u>1</u> <u>1</u>	15	τ Ω Ω Ψ	 	- 12 - <u>-</u>	15	15	-1 -1	15		0 0 0 0 0 0	15 15	- - - -	1 1	e #s.		
		eak Motion	1 5 4	3		C	B							10	α 4	2																						.6 for Zone		
		anic Glassbr 9 10			- 8 -	- 2	3 1	4	5	6 4	11	0 4 C	16 17	1 00		19	34 36 30	31 28	29	21	25 25 24	26 27	32 33 35	36 41	37 38	39 40	42 43 46	40 45	47 48	63 64	65 49	50 51	52	5 00 00 00	60 61	62 55	56 57	1 thru ES1.		
		Camera P 17 18	45		21 21 38	38		38			19	<u></u>	19	19		27	33 20	33 32	32 30	30					34 34	35		37 37	39 39	44	44	41		42	42			ans ES1.		
	U S S D D D	Address ACU1-5 ACU1-4										1			ACU1-193 ACU1-194						ACU3-6 ACU3-1 ACU3-0	1 2					ACU3-140 ACU3-140 ACU3-143		U4-1 U4-1	4 4 1 1	4 4		ACU4-129 ACU4-131		ACU4-138 ACU4-139	U4-1 14-1	ACU4-134 ACU4-135	Syste		
	$\frac{0}{2}$				1009 1009													3011 3014	3014 3027	3027	3031 3032 3032	3037 3039	3039 3048 3054	3058 3058	3061 3061	3062 3062 3063	3064 3074	3079 3079	4006 4006	4021 4021	4026 4031	4031 4034	4036 4052	4053 4057 4063	4066 4071	4071 4086	4086 4086	Refer to		

1970 - 19700 - 19700 - 19700 - 1970 - 1970 - 1970 - 1970 - 1970 - 1970 -



7											
Wire Color	Black	Red	Black	Red	Black	Red	Black	Red	Black	Red	
Card Reader	TB3-11	TB3-12	TB1-9	TB1-8	TB1-11	TB1-10			VY-10EM	VY-10EM	
Function	100			20	RFX		Ч С С С С С	5	Local	Intercom	

5. T. A.

1.

Wire Color	Black	Red	Black	Red	Black	Red	Black	Red	
Card Reader	TB3-11	TB3-12	TB3-11	TB3-12	TB3-11	TB3-12	TB3-11	TB3-12	
-unction	Elevator	Callup	Elevator	Callup	Elevator	Callup	Elevator	Callup	