

Visit Grand Junction Monthly Dashboard

Report for Feb 1, 2017 - Feb 28, 2017

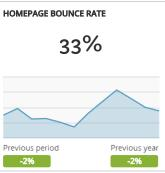










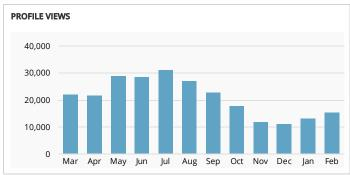


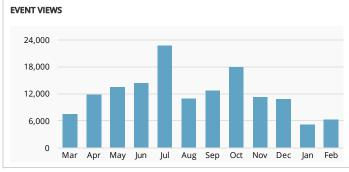


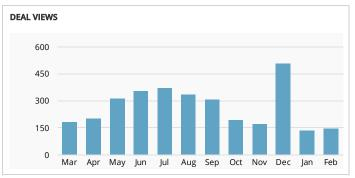


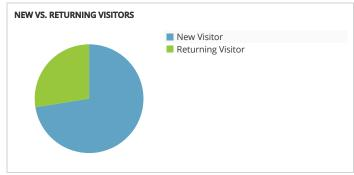


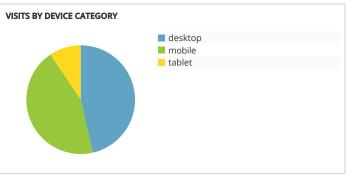




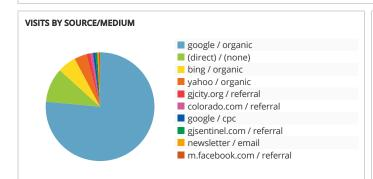








organic	26.040		
	26,842 +12%	00:02:37 -3%	46% +2%
(none)	3,198 -27%	00:02:38 +42%	55% -9%
referral	2,144 -70%	00:02:39 +57%	47% -14%
срс	219 +227%	00:01:33 -23%	60% -7%
email	204 -22%	00:03:47 -16%	40% +3%
display	104 +100%	00:00:18 +100%	82% +100%
FormattedBanner	39 +100%	00:02:42 +100%	44% +100%
formattedbanner	22 +100%	00:03:07 +100%	50% +100%
vanity-url	15 +100%	00:01:48 +100%	40% +100%



VISITS BY STATE (YEAR OVER YEAR)	Visits		
Colorado	18,319 -2%		
Texas	1,946 -45%		
California	1,424 0%		
Utah	1,225 -15%		
Illinois	589 -12%		
Florida	507 -4%		
Arizona	467 +5%		
Michigan	330 +37%		
New York	328 -35%		

Visits
7,675 -4%
4,842 +5%
1,001 -12%
437 +81%
393 -14%
360 -13%
352 -4%
301 -13%
284 -11%

MOST-VIEWED PAGES (MONTH OVER MONTH)	Pageviews	Bounce Rate
www.visitgrandjunction.com/	7,813 0%	33% -2%
www.visitgrandjunction.com/events-calendar	7,166 +7%	47% 0%
www.visitgrandjunction.com/things-to-do	2,952 +6%	25% -4%
www.visitgrandjunction.com/hiking-trails	1,985 +52%	40% +1%
www.visitgrandjunction.com/all-restaurants	1,736 +0%	45% -13%
www.visitgrandjunction.com/family-activities	1,582 +21%	33% -7%
www.visitgrandjunction.com/attractions-culture	1,418 +5%	40% -15%
www.visitgrandjunction.com/wineries-tasting-rooms	1,288 +7%	43% +2%
www.visitgrandjunction.com/areas/grand-mesa	1,243 +3%	47% -1%

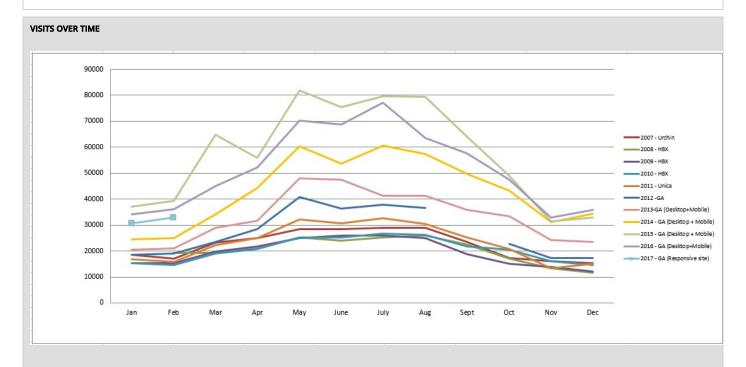
TOP LANDING PAGES BY VISITS (MONTH OVER MONTH)	Visits
www.visitgrandjunction.com/	6,239 +1%
www.visitgrandjunction.com/events-calendar	3,428 +11%
www.visitgrandjunction.com/things-to-do	762 +9%
www.visitgrandjunction.com/hiking-trails	731 +93%
www.visitgrandjunction.com/areas/grand-mesa	699 -4%
www.visitgrandjunction.com/events/banff-mountain-film-festival-world-tour	692 +371%
www.visitgrandjunction.com/family-activities	635 +19%
www.visitgrandjunction.com/all-restaurants	563 -12%
www.visitgrandjunction.com/getting-denver-grand-junction	464 -35%

Visits	Pageviews/Visit	Avg. Time on Site	Bounce Rate
219 +630%	2.3 -48%	00:01:33 -58%	60% +124%
143 +160%	4.5 0%	00:04:16 -22%	39% -2%
104 +100%	1.2 +100%	00:00:18 +100%	82% +100%
55 +12%	3.1 -23%	00:02:53 +2%	40% +9%
39 +117%	2.8 -17%	00:02:42 +45%	44% +31%
22	2.1 -4%	00:03:07 +176%	50%
13 +30%	2.2 -59%	00:01:07 -83%	38% +285%
13 +100%	1.3 +100%	00:00:06 +100%	85% +100%
8 +100%	1.5 -33%	00:00:05 -88%	75% +200%
	219 +630% 143 +160% 104 +100% 55 +12% 39 +117% 22 = 13 +30% 13 +100%	219 +630% 2.3 -48% 143 +160% 4.5 0% 104 +100% 1.2 +100% 55 +12% 3.1 -23% 39 +117% 2.8 -17% 22 = 2.1 -4% 13 +30% 2.2 -59% 13 +100% 1.3 +100%	219 +630% 2.3 -48% 00:01:33 -58% 143 +160% 4.5 0% 00:04:16 -22% 104 +100% 1.2 +100% 00:00:18 +100% 55 +12% 3.1 -23% 00:02:53 +2% 39 +117% 2.8 -17% 00:02:42 +45% 22 = 2.1 -4% 00:03:07 +176% 13 +30% 2.2 -59% 00:01:07 -83% 13 +100% 1.3 +100% 00:00:06 +100%

ARES PRODUCT REPORT (MONTH OVER MONTH)	Transactions	Revenue
Fairfield Inn & Suites Grand Junction Downtown/Historic Main Street	4 +100%	\$371.00 +100%
Travelodge Grand Junction	4 +100%	\$256.00 +100%
Super 8 Grand Junction Colorado	3 +100%	\$177.63 +100%
Candlewood Suites Grand Junction NW	2 +100%	\$181.40 +100%
Motel 6 Grand Junction	2 +100%	\$79.98 +105%
Courtyard Grand Junction	1 +100%	\$79.93 +100%
Holiday Inn Hotel & Suites Grand Junction-Airport	1 =	\$74.00 -17%
La Quinta Inn & Suites Grand Junction	1 +100%	\$75.00 +100%
SpringHill Suites Grand Junction Downtown/Historic Main Street	1 +100%	\$129.00 +100%



ORGANIC SEARCH TERMS VIA GOOGLE SEARCH CONSOLE (MONTH OVER MONTH)	Clicks	Impressions	Avg. position	
grand junction co	1,304 0%	20,769 -12%	3.3 +13%	
grand junction colorado	821 +10%	14,076 -1%	2.9 +8%	
grand junction	805 -10%	19,001 -10%	2.6 +29%	
grand junction events	367 +3%	553 +11%	1.0 -15%	
things to do in grand junction	198 +3%	1,082 +0%	2.0 +0%	
grand mesa colorado	187 -20%	1,206 -26%	2.0 +25%	
grand mesa	171 +24%	2,441 -2%	2.4 +6%	
orchard mesa pool	125 -1%	564 +8%	1.8 +0%	
colorado national monument	123 +54%	7,172 +11%	5.4 -7%	



ENEWSLETTERS (ORDERED BY TOTAL DELIVERED)	Delivered	Opened	Open Rate	Clicks	CTR
Denver's Winter Wine Festival Tickets On Sale Now - February 2017	3,412	555	27.40%	149	15.94%
Golf Gear, Tips & Trips at Denver Golf Expo - February 2017	3,002	556	28.85%	72	8.31%