GRAND JUNCTION COLORADO'S WINE COUNTRY

Visit Grand Junction Monthly Dashboard

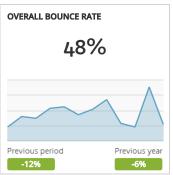
Report for Apr 1, 2017 - Apr 30, 2017

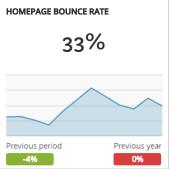










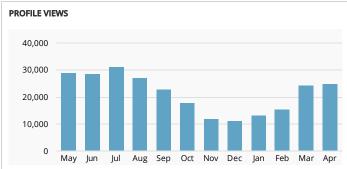


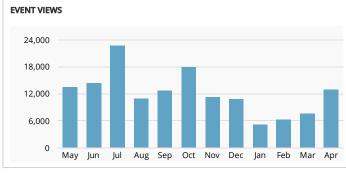


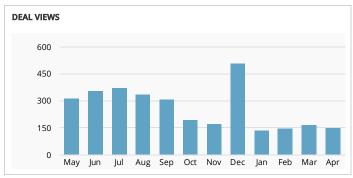


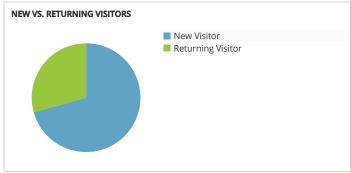


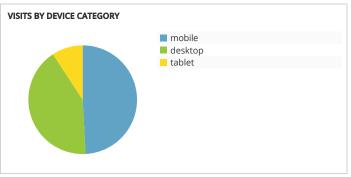




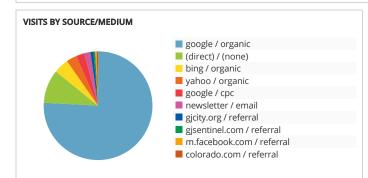








TRAFFIC AND ENGAGEMENT BY MEDIUM (YEAR OVER YEAR)	Visits	Average Time On Site	Bounce Rate	
organic	42,177 +199	00:02:35 -7%	46% +1%	
(none)	5,036 -29%	00:02:01 +1%	58% +1%	
referral	2,711 -629	00:02:43 +136%	46% -35%	
срс	1,269 -7%	00:02:16 +16%	53% -1%	
email	958 +1%	00:02:33 -28%	47% +1%	
display	242 +100	% 00:00:55 +100%	80% +100%	
webskin	76 +7,500	00:00:27 +100%	78% -22%	
FormattedBanner	63 +179	00:01:32 -18%	38% -14%	
emaill	49 +100	6 00:02:37 +100%	71% +100%	



VISITS BY STATE (YEAR OVER YEAR)	Visits		
Colorado	30,117 0%		
Texas	3,487 -1%		
California	2,518 +5%		
Utah	2,224 -5%		
Illinois	1,029 +25%		
Arizona	834 +4%		
Florida	683 -2%		
New York	574 -28%		
Michigan	498 +29%		

Denver 8,801 Dallas 1,884 Salt Lake City 706 Los Angeles 693 Fruita 620 Aurora 608 Chicago 567	VISITS BY CITY (YEAR OVER YEAR)	Visits
Dallas 1,884 1 Salt Lake City 706 1 Los Angeles 693 1 Fruita 620 14 Aurora 608 14 Chicago 567 1	Grand Junction	11,783 +16%
Salt Lake City 706 100 Los Angeles 693 100 Fruita 620 100 Aurora 608 100 Chicago 567 100	Denver	8,801 +1%
Los Angeles 693 Fruita 620 Aurora 608 Chicago 567	Dallas	1,884 +20%
Fruita 620 +4 Aurora 608 -4 Chicago 567 +5	Salt Lake City	706 +23%
Aurora 608 Chicago 567 Est	Los Angeles	693 +3%
Chicago 567	Fruita	620 +46%
-	Aurora	608 -46%
Colorado Springs 518	Chicago	567 +37%
	Colorado Springs	518 -44%

MOST-VIEWED PAGES (MONTH OVER MONTH)	Pageviews	Bounce Rate	
www.visitgrandjunction.com/events-calendar	11,687 +41%	39% -10%	
www.visitgrandjunction.com/	10,930 +4%	33% -4%	
www.visitgrandjunction.com/things-to-do	4,347 -2%	26% -1%	
www.visitgrandjunction.com/hiking-trails	3,782 -12%	37% +6%	
www.visitgrandjunction.com/all-restaurants	2,271 +10%	48% -2%	
www.visitgrandjunction.com/attractions-culture	2,098 -1%	51% -6%	
www.visitgrandjunction.com/family-activities	1,983 -22%	31% -11%	
www.visitgrandjunction.com/wineries-tasting-rooms	1,899 -6%	44% +10%	
www.visitgrandjunction.com/hotels-lodging	1,895 +9%	32% +1%	

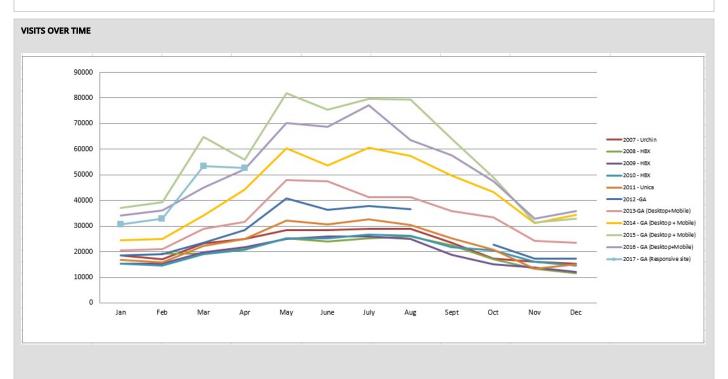
TOP LANDING PAGES BY VISITS (MONTH OVER MONTH)	Visits
www.visitgrandjunction.com/	8,622 +3%
www.visitgrandjunction.com/events-calendar	5,490 +44%
www.visitgrandjunction.com/hiking-trails	1,277 -13%
www.visitgrandjunction.com/things-to-do	1,146 +6%
www.visitgrandjunction.com/areas/grand-mesa	1,049 +9%
www.visitgrandjunction.com/family-activities	718 -19%
www.visitgrandjunction.com/all-restaurants	713 -2%
www.visitgrandjunction.com/exploring-grand-mesa-national-forest	687 +47%
www.visitgrandjunction.com/getting-denver-grand-junction	580 +18%

CAMPAIGN TRAFFIC BY SOURCE/MEDIUM (MONTH OVER MONTH)	Vi	Visits		Pageviews/Visit		Avg. Time on Site		Bounce Rate	
google / cpc	1,267	+28%	2.8	-8%	00:02:16	+5%	53%	+7%	
newsletter / email	932	+2,173%	3.0	-5%	00:02:30	-48%	47%	+21%	
adnetwork / display	120	-73%	1.4	+18%	00:00:40	+97%	76%	-18%	
denverpost.com / display	104	+100%	1.5	+100%	00:00:59	+100%	88%	+100%	
mtbr.com / webskin	76	+100%	1.6	+100%	00:00:27	+100%	78%	+100%	
co.com / FormattedBanner	63	+58%	2.8	-1%	00:01:32	-58%	38%	-27%	
colorado_tourism / emaill	49	+100%	2.7	+100%	00:02:37	+100%	71%	+100%	
colorado.com / formattedbanner	38	+27%	3.5	+34%	00:02:26	+97%	32%	-14%	
welcome / email	26	-55%	3.2	-6%	00:04:07	+14%	35%	-16%	

ARES PRODUCT REPORT (MONTH OVER MONTH)	Transactions	Revenue
Ramada Grand Junction	14 +27%	\$1,149.75 +52%
SpringHill Suites Grand Junction Downtown/Historic Main Street	8 +167%	\$979.86 +178%
Super 8 Grand Junction Colorado	8 +700%	\$663.04 +863%
Residence Inn Grand Junction	7 +100%	\$893.00 +100%
Grand Vista Hotel	5 -55%	\$438.00 -40%
Hampton Inn Grand Junction Downtown/Historic Main Street	5 +100%	\$885.00 +100%
Days Inn Grand Junction	3 +50%	\$194.97 +50%
Fairfield Inn & Suites Grand Junction Downtown/Historic Main Street	3 -25%	\$466.10 -3%
The Chateau at Two Rivers Winery	3 +100%	\$405.00 +100%



ORGANIC SEARCH TERMS VIA GOOGLE SEARCH CONSOLE (MONTH OVER MONTH)	Clicks	Impressions	Avg. position	
grand junction co	1,674 -1%	27,913 -1%	1.2 -13%	
grand junction	1,299 +3%	23,454 -11%	1.1 -7%	
grand junction colorado	1,147 +2%	16,243 -3%	1.1 -16%	
grand junction events	482 +8%	701 +10%	1.0 -3%	
things to do in grand junction	299 -10%	1,454 -13%	1.9 +0%	
grand mesa	298 +11%	2,854 +1%	2.1 +6%	
grand mesa colorado	210 +17%	1,152 -3%	1.6 -8%	
events in grand junction	167 +18%	298 +7%	1.0 -3%	
things to do in grand junction co	167 +12%	856 -7%	2.0 +0%	



ENEWSLETTERS (SORTED BY TOTAL DELIVERED)	Delivered	Opened	Open Rate	Clicks	CTR
7 Reasons Why You'll Love Spring - April 2017	39,416	9,532	24.38%	1,440	15.11%
Denver's Winter Wine Festival Tickets On Sale Now - February 2017	3,412	555	27.40%	149	15.94%
Golf Gear, Tips & Trips at Denver Golf Expo - February 2017	3,002	556	28.85%	72	8.31%