Visit Grand Junction Performance Dashboard

2017 \$ 580,530 2016 \$ 566,441 % Chg 📥 2.5% Lodging Tax \$200,000 \$175,000 6.3% \$150,000 \$125,000 3.3% 5.5% \$100,000 \$75,000 -3.2% -1.0% \$50.000 -3.0% Jan Feb Mar Apr May Jun Jul Aug Sep Oct Nov Dec



June 2017 YTD

🖬 Int'l

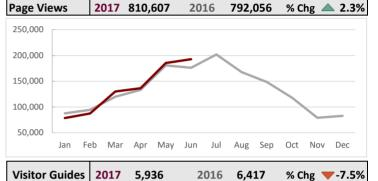
403

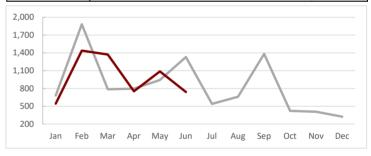


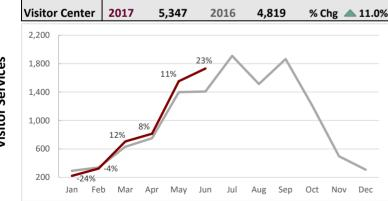
Publication Highlights:

Town

Wine Enthusiast, Gear Patrol, Heidi







	% of					
Top Countries	Total		Visitor Type			
Canada	27%	_				
Germany	14%		Colorado 📕		Out of State	
Australia	11%					
England UK	8%					
Netherlands	6%		2017	1,919	3,061	
	% of	1			. /	
Top States	Total					
Colorado	39%	-				
California	6%		2016	1 75 0	2.650	
Arizona	4%		2010	1,758	2,658	
Illinois	3%					
Utah	3%					



Lodging Tax

Marketing & PR

Ads, 5280 Magazine, Trip Advisor,

Roots Rated, Aspen Food & Wine,

adnetwork/adtaxi, Glow Magazine

Visitor Services

Visit Grand Junction Performance Dashboard

- Staff attended the 2017 IPW International Trade Show in Washington, D.C. on June 3rd 7th. This is the largest international trade show in North Amercia. A record number of 50 appointments were conducted to sell Grand Junction to international and domestic travel buyers.
- Marketing Staff worked day and night on a four-day promotional video shoot in conjunction with our website marketing contractor, Miles
 Partnership. The video will feature several outdoor activities such as rock climbing and biking.
- Visits to the Visitor Center in June were up 23% over the same time period last year! Visits from in-state visitors were up 33% and out-of-state visitors were up 27%.
- In partnership with the Grand Junction Economic Partnership, Bicycle Retailer and Industry News (BRAIN) recently visited the Grand Junction area. Results of the visit can be viewed at https://www.youtube.com/watch?v=VQZw-11a-s0. An article featuring the area's bicycle dealers appeared in the June 15th issue of BRAIN. https://read.dmtmag.com/i/833913-dealer-tour-june-15-2017.

What's Happening

