GRAND JUNCTION COLORADO'S WINE COUNTRY

Visit Grand Junction Monthly Dashboard

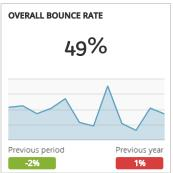
Report for Jul 1, 2017 - Jul 31, 2017

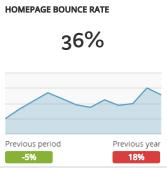










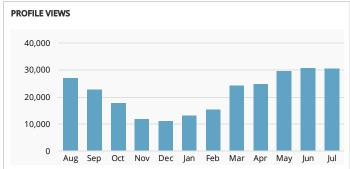


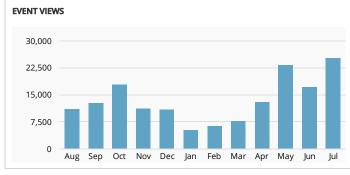


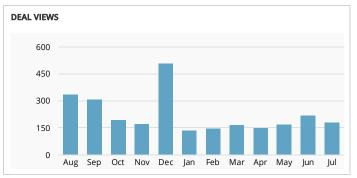


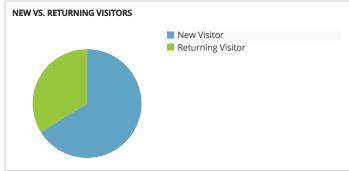


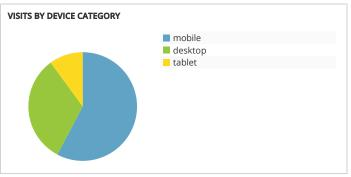




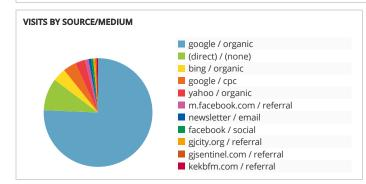








TRAFFIC AND ENGAGEMENT BY MEDIUM (YEAR OVER YEAR)	Visits	Average Time On Site	Bounce Rate
organic	65,597 +18%	00:02:23 -9%	48% +4%
(none)	7,620 -36%	00:02:07 +0%	56% +10%
referral	4,771 +48%	00:02:03 -15%	56% +12%
срс	3,106 +24%	00:03:07 +28%	37% -27%
display	1,001 +100%	00:00:20 +100%	85% +100%
email	867 -8%	00:02:43 -10%	56% +17%
social	516 +100%	00:00:23 +100%	92% +100%
preroll	192 +100%	00:00:04 +100%	83% +100%
formattedbanner	133 +100%	00:01:18 +100%	44% +100%
traveler+enews	128 +100%	00:01:02 +100%	64% +100%



VISITS BY STATE (YEAR OVER YEAR)	Visits	
Colorado	49,668 +5%	
Texas	6,279 +8%	
California	3,806 +8%	
Utah	3,354 +5%	
Illinois	1,561 -3%	
Arizona	1,342 +16%	
Florida	893 +15%	
Nevada	822 +27%	
New York	773 +20%	
Missouri	754 +19%	

VISITS BY CITY (YEAR OVER YEAR)	Visits
Grand Junction	18,642 +9%
Denver	16,530 +3%
Dallas	3,865 +7%
Salt Lake City	1,397 +14%
Los Angeles	1,185 +7%
Fruita	1,135 +32%
Aurora	924 -13%
Chicago	899 -14%
Colorado Springs	829 -11%
Clifton	694 +34%

MOST-VIEWED PAGES (MONTH OVER MONTH)	Pageviews	Bounce Rate
www.visitgrandjunction.com/events-calendar	20,162 +30%	42% -2%
www.visitgrandjunction.com/	15,789 +4%	36% -5%
www.visitgrandjunction.com/things-to-do	7,982 +7%	26% +1%
www.visitgrandjunction.com/2017-grand-junction-festival-events	4,259 +3%	60% -9%
www.visitgrandjunction.com/attractions-culture	3,444 -4%	50% +0%
www.visitgrandjunction.com/family-activities	3,423 +13%	31% +4%
www.visitgrandjunction.com/exploring-grand-mesa-national-forest	3,180 +0%	60% -1%
www.visitgrandjunction.com/areas/grand-mesa	2,964 -3%	36% -8%
www.visitgrandjunction.com/events/fruita-3rd-july-fireworks-display	2,935 +1,769%	68% +28%
www.visitgrandjunction.com/all-restaurants	2,893 +1%	47% -16%

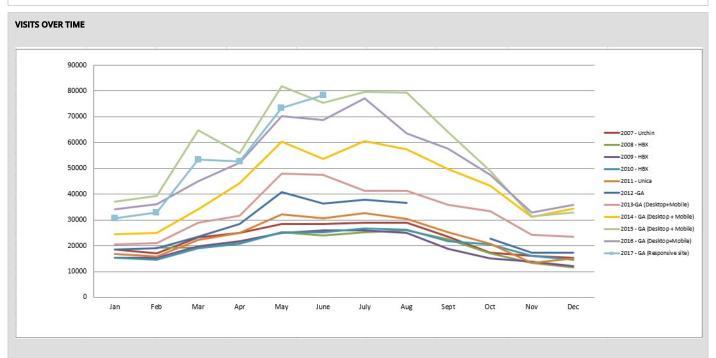
TOP LANDING PAGES BY VISITS (MONTH OVER MONTH)	
TOP EMBORIO PAGES DI VISITS (MONTH) OVER MONTH)	Visits
www.visitgrandjunction.com/	12,419 +3%
www.visitgrandjunction.com/events-calendar	10,384 +44%
www.visitgrandjunction.com/things-to-do	2,969 +17%
www.visitgrandjunction.com/events/fruita-3rd-july-fireworks-display	1,861 +2,449%
www.visitgrandjunction.com/selecting-perfect-palisade-peaches	1,837 +171%
www.visitgrandjunction.com/exploring-grand-mesa-national-forest	1,667 +7%
www.visitgrandjunction.com/areas/grand-mesa	1,611 -7%
www.visitgrandjunction.com/family-activities/lincoln-park-moyer-pool	1,308 -36%
www.visitgrandjunction.com/family-activities	1,122 +14%
www.visitgrandjunction.com/events/mesa-county-fair	1.055 +817%

CAMPAIGN TRAFFIC BY SOURCE/MEDIUM (MONTH OVER MONTH)	Visits	Pageviews/Visit	Avg. Time on Site	Bounce Rate
google / cpc	3,106 -23%	3.6 +12%	00:03:07 +19%	37% -21%
newsletter / email	572 -32%	2.9 +12%	00:03:23 +32%	48% 0%
facebook / social	512 -74%	1.1 +0%	00:00:23 -2%	92% 0%
adtaxi / display	322 +16%	1.1 -9%	00:00:09 -7%	90% +7%
adnetwork / display	300 +80%	1.2 -12%	00:00:21 -9%	86% +6%
denverpost.com / display	277 -3%	1.4 +10%	00:00:29 +21%	82% -4%
tripadvisor.com / preroll	184 +56%	1.2 +6%	00:00:05 +173%	83% -3%
adtaxi / email	153 -82%	1.1 -5%	00:00:24 -13%	94% +0%
colorado.com / formattedbanner	133 +17%	2.4 +13%	00:01:18 -17%	44% -6%
5280.com / traveler+enews	128 +6,300%	1.5 +51%	00:01:02 +100%	64% -36%

ARES PRODUCT REPORT (MONTH OVER MONTH)	Transactions Revenue	
SpringHill Suites Grand Junction Downtown/Historic Main Street	11 +1,000%	\$1,584.95 +1,001%
Days Inn Grand Junction	9 +350%	\$954.91 +440%
La Quinta Inn & Suites Grand Junction	5 +150%	\$585.00 +96%
Holiday Inn Hotel & Suites Grand Junction-Airport	4 +100%	\$513.00 +55%
Ramada Grand Junction	4 -50%	\$325.00 -46%
Fairfield Inn & Suites Grand Junction Downtown/Historic Main Street	2 +100%	\$241.20 +100%
Super 8 Grand Junction Colorado	2 +100%	\$157.76 +100%
Travelodge Grand Junction	2 -60%	\$248.00 -30%
DoubleTree by Hilton Grand Junction	1 +100%	\$129.00 +100%
Holiday Inn Express Hotel & Suites Grand Junction	1 +100%	\$139.00 +100%



Clicks	Impressions	Avg. position
2,568 +3%	33,417 -1%	1.0 -1%
1,605 +4%	27,050 +14%	1.0 -2%
1,520 -3%	28,725 -2%	1.1 -2%
714 +5%	1,019 0%	1.0 0%
582 +21%	4,156 +27%	1.9 +6%
526 +2%	2,456 +1%	3.6 +65%
495 -23%	2,566 -6%	1.7 +2%
435 +806%	1,379 +1,089%	1.7 +18%
377 +1,296%	5,596 +1,207%	3.0 +17%
294 +320%	2,910 +222%	2.6 -19%
	2,568 +3% 1,605 +4% 1,520 -3% 714 +5% 582 +21% 526 +2% 495 -23% 435 +806% 377 +1,296%	2,568 +3% 33,417 -1% 1,605 +4% 27,050 +14% 1,520 -3% 28,725 -2% 714 +5% 1,019 0% 582 +21% 4,156 +27% 526 +2% 2,456 +1% 495 -23% 2,566 -6% 435 +806% 1,379 +1,089% 377 +1,296% 5,596 +1,207%



ENEWSLETTERS (SORTED BY TOTAL DELIVERED)

There is no data for this period