GRAND JUNCTION COLORADO'S WINE COUNTRY

Visit Grand Junction Monthly Dashboard

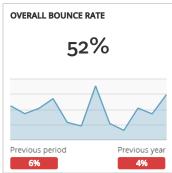
Report for Aug 1, 2017 - Aug 31, 2017

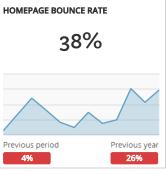










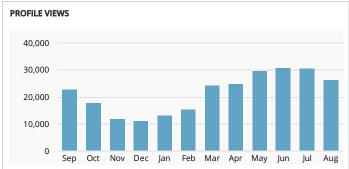


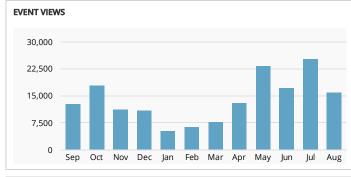


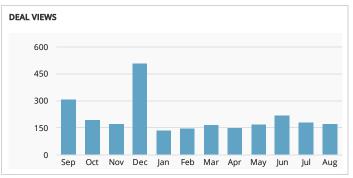


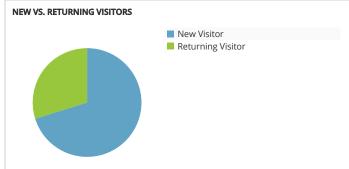


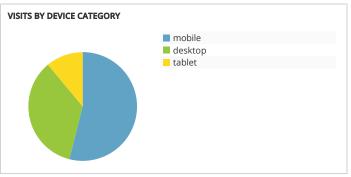




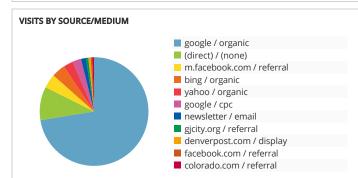








TRAFFIC AND ENGAGEMENT BY MEDIUM (YEAR OVER YEAR)	Visits	Average Time On Site	Bounce Rate
organic	53,673 +16%	00:02:24 -9%	50% +5%
(none)	6,712 -13%	00:02:03 -4%	58% +4%
referral	6,074 +113%	00:01:29 -50%	68% +46%
срс	1,760 -26%	00:02:51 +16%	40% -15%
email	1,122 -12%	00:02:28 -6%	51% +17%
display	875 +100%	00:00:28 +100%	87% +100%
social	149 +100%	00:00:18 +100%	94% +100%
formattedbanner	113 +100%	00:02:31 +100%	41% +100%
vanity-url	16 +23%	00:05:45 +94%	44% +184%
fb	15 +100%	00:02:13 +100%	80% +100%



VISITS BY STATE (YEAR OVER YEAR)	Visits	
Colorado	41,547 +13%	
Texas	4,882 +5%	
California	3,316 +10%	
Utah	2,768 +4%	
Illinois	1,399 +9%	
Arizona	1,105 +30%	
Florida	782 +8%	
New York	694 +17%	
Minnesota	686 +14%	
Nevada	668 +33%	

VISITS BY CITY (YEAR OVER YEAR)	Visits
Grand Junction	14,455 +21%
Denver	13,505 +16%
Dallas	3,072 +8%
Colorado Springs	1,034 +9%
Los Angeles	995 +19%
Salt Lake City	969 -3%
Aurora	927 -6%
Chicago	821 +5%
Fruita	738 +38%
Montrose	621 +10%

MOST-VIEWED PAGES (MONTH OVER MONTH)	Pageviews	Bounce Rate
www.visitgrandjunction.com/	12,538 -21%	38% +5%
www.visitgrandjunction.com/events-calendar	11,580 -43%	45% +7%
www.visitgrandjunction.com/things-to-do	6,281 -21%	27% +4%
www.visitgrandjunction.com/fall-festivals-2017	3,579 +100%	88% +100%
www.visitgrandjunction.com/2017-grand-junction-festival-events	2,990 -30%	61% +2%
www.visitgrandjunction.com/attractions-culture	2,659 -23%	50% 0%
www.visitgrandjunction.com/all-restaurants	2,563 -11%	49% +4%
www.visitgrandjunction.com/wineries-tasting-rooms	2,418 -1%	40% +1%
www.visitgrandjunction.com/hiking-trails	2,403 -13%	25% +10%
www.visitgrandjunction.com/exploring-grand-mesa-national-forest	2,330 -27%	60% +0%

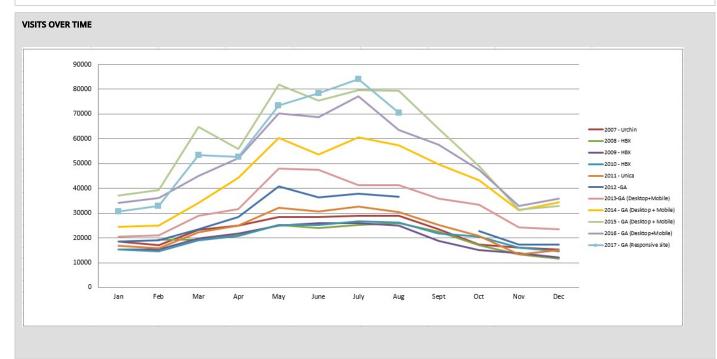
TOP LANDING PAGES BY VISITS (MONTH OVER MONTH)	Visits
www.visitgrandjunction.com/	9,837 -21%
www.visitgrandjunction.com/events-calendar	5,399 -48%
www.visitgrandjunction.com/fall-festivals-2017	3,132 +100%
www.visitgrandjunction.com/things-to-do	2,251 -24%
www.visitgrandjunction.com/selecting-perfect-palisade-peaches	1,898 +3%
www.visitgrandjunction.com/areas/grand-mesa	1,262 -22%
www.visitgrandjunction.com/exploring-grand-mesa-national-forest	1,253 -25%
www.visitgrandjunction.com/2017-grand-junction-festival-events	878 -13%
www.visitgrandjunction.com/palisade-peach-festival	876 +203%
www.visitgrandjunction.com/all-restaurants	766 -11%

CAMPAIGN TRAFFIC BY SOURCE/MEDIUM (MONTH OVER MONTH)	Visits	Pageviews/Visit	Avg. Time on Site	Bounce Rate
google / cpc	1,760 -43%	3.5 -4%	00:02:51 -9%	40% +9%
newsletter / email	998 +74%	2.5 -12%	00:02:17 -33%	51% +7%
denverpost.com / display	462 +67%	1.2 -15%	00:00:25 -12%	89% +9%
adtaxi / display	268 -17%	1.1 +2%	00:00:12 +29%	91% +1%
facebook / social	149 -71%	1.1 -5%	00:00:18 -23%	94% +3%
adnetwork / display	130 -57%	1.7 +35%	00:00:54 +151%	72% -17%
colorado.com / formattedbanner	113 -15%	2.4 +0%	00:02:31 +94%	41% -8%
welcome / email	70 -41%	3.4 +23%	00:04:20 +55%	37% -12%
July Newsletter 2017 / email	32 +100%	3.7 +100%	00:05:42 +100%	59% +100%
com / vanity-url	16 +33%	4.4 +6%	00:05:45 -21%	44% +5%

ARES PRODUCT REPORT (MONTH OVER MONTH)	Transactions Revenue	
Travelodge Grand Junction	12 +500%	\$853.51 +244%
Grand Vista Hotel	8 +100%	\$581.99 +100%
La Quinta Inn & Suites Grand Junction	8 +60%	\$947.10 +62%
Ramada Grand Junction	6 +50%	\$480.75 +48%
DoubleTree by Hilton Grand Junction	5 +400%	\$1,025.00 +695%
Super 8 Grand Junction Colorado	5 +150%	\$453.40 +187%
Holiday Inn Express Hotel & Suites Grand Junction	4 +300%	\$766.00 +451%
SpringHill Suites Grand Junction Downtown/Historic Main Street	4 -64%	\$610.60 -61%
The Chateau at Two Rivers Winery	4 +300%	\$540.00 +300%
Holiday Inn Hotel & Suites Grand Junction-Airport	2 -50%	\$229.00 -55%



Clicks	Impressions	Avg. position
2,202 -14%	28,799 -14%	1.0 +1%
1,462 -4%	31,871 +11%	1.4 +26%
1,449 -10%	19,203 -29%	1.1 +1%
630 +381%	9,195 +355%	2.4 +9%
512 -28%	823 -19%	1.0 +1%
486 -16%	3,878 -7%	2.5 +26%
474 -10%	1,981 -19%	3.9 +9%
343 +17%	3,938 +35%	2.6 +2%
339 -32%	1,990 -22%	2.3 +35%
212 -3%	13,506 -8%	5.6 +0%
	2,202 -14% 1,462 -4% 1,449 -10% 630 +381% 512 -28% 486 -16% 474 -10% 343 +17% 339 -32%	2,202



ENEWSLETTERS (SORTED BY TOTAL DELIVERED)	Delivered	Opened	Open Rate	Clicks	CTR
Fall is Our Best-Kept Secret - August 2017	43,026	10,144	23.58%	1,602	15.79%
Tee Up on Colorado's No. 1 Golf Course - July 2017	41,500	8,785	21.17%	1,058	12.04%
Discover Adventure in the Great Outdoors - June 2017	39,430	10,494	26.61%	1,233	11.75%
7 Reasons Why You'll Love Spring - April 2017	39,416	9,532	24.38%	1,440	15.11%
Plan a Family Adventure in Grand Junction - May 2017	38,888	8,842	22.74%	1,164	13.16%
Denver's Winter Wine Festival Tickets On Sale Now - February 2017	3,412	555	27.40%	149	15.94%
Golf Gear, Tips & Trips at Denver Golf Expo - February 2017	3,002	556	28.85%	72	8.31%