GRAND JUNCTION COLORADO'S WINE COUNTRY

Visit Grand Junction Monthly Dashboard

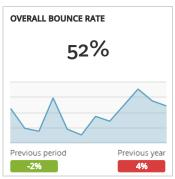
Report for Nov 1, 2017 - Nov 30, 2017

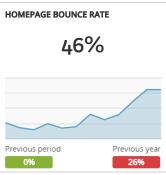




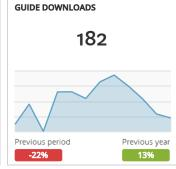






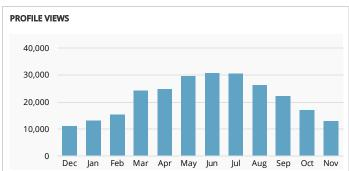


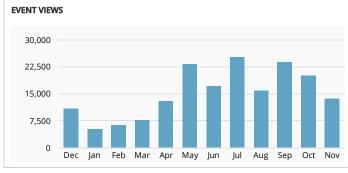




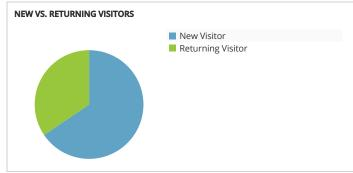


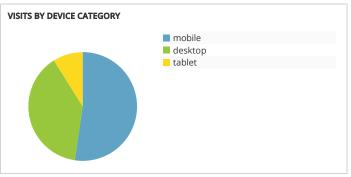




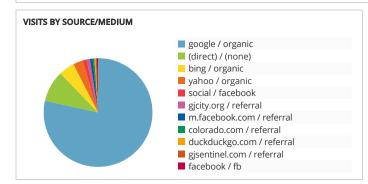








TRAFFIC AND ENGAGEMENT BY MEDIUM (YEAR OVER YEAR)	Visits	Average Time On Site	Bounce Rate
organic	31,045 +13%	00:02:10 -1%	50.49% +3%
(none)	3,345 +3%	00:01:50 -19%	61.26% +6%
referral	2,186 +15%	00:02:31 +9%	54.57% +3%
facebook	411 +20,450	00:00:19 +100%	89.29% -11%
fb	119 +100%	00:00:18 +100%	94.12% +100%
срс	115 +785%	00:04:56 -50%	66.09% +115%
email	38 -31%	00:02:34 -9%	50.00% +25%
formattedbanner	33 +267%	00:01:20 -27%	54.55% -39%
Press_Release	7 +100%	00:01:20 +100%	0.00% +100%
display	6 +100%	00:02:11 +100%	16.67% +100%



VISITS BY STATE (YEAR OVER YEAR)	Visits	
Colorado	23,758 +18%	
Texas	2,344 +13%	
California	1,450 +7%	
Utah	1,185 -2%	
Illinois	725 +24%	
Arizona	501 +27%	
Florida	463 +12%	
Minnesota	292 +47%	
New York	284 -23%	
Missouri	264 +45%	

VISITS BY CITY (YEAR OVER YEAR)	Visits
Grand Junction	10,967 +20%
Denver	6,474 +17%
Dallas	1,514 +29%
Fruita	636 +39%
Chicago	471 +29%
Salt Lake City	423 -9%
Los Angeles	387 +3%
Montrose	382 -2%
Aurora	345 +21%
Colorado Springs	293 +25%

MOST-VIEWED PAGES (MONTH OVER MONTH)	Pageviews	Bounce Rate	
www.visitgrandjunction.com/events-calendar	8,385 -35%	42% -6%	
www.visitgrandjunction.com/	6,603 -30%	46% 0%	
www.visitgrandjunction.com/things-to-do	2,556 -27%	26% +2%	
www.visitgrandjunction.com/events/grand-junction-turkey-trot-5k-little-gobbler-run	2,066 +720%	33% -44%	
www.visitgrandjunction.com/all-restaurants	1,614 -19%	48% -9%	
www.visitgrandjunction.com/hiking-trails	1,457 -11%	27% -8%	
www.visitgrandjunction.com/family-activities	1,323 -9%	34% -8%	
www.visitgrandjunction.com/12-incredible-hikes-grand-junction	1,241 -30%	64% +3%	
www.visitgrandjunction.com/events/veterans-day-parade	1,180 +100%	78% +100%	
www.visitgrandjunction.com/tis-season-holiday-happenings-grand-junction	996 +100%	64% +100%	

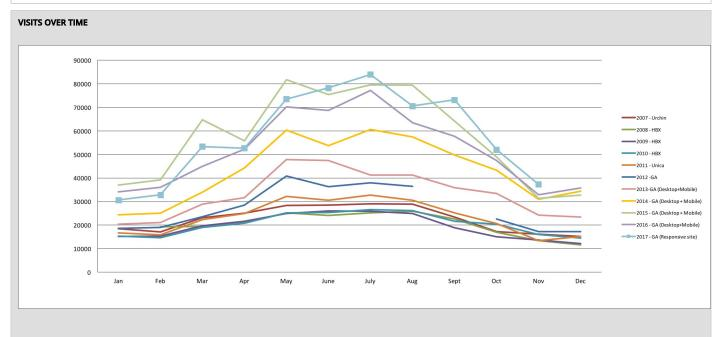
TOP LANDING PAGES BY VISITS (MONTH OVER MONTH)	Visits
www.visitgrandjunction.com/	5,228 -30%
www.visitgrandjunction.com/events-calendar	3,827 -37%
www.visitgrandjunction.com/events/grand-junction-turkey-trot-5k-little-gobbler-run	1,850 +807%
www.visitgrandjunction.com/things-to-do	921 -14%
www.visitgrandjunction.com/events/veterans-day-parade	766 +100%
www.visitgrandjunction.com/12-incredible-hikes-grand-junction	590 -27%
www.visitgrandjunction.com/grand-junction-restaurants-open-thanksgiving-day	581 +100%
www.visitgrandjunction.com/all-restaurants	563 -17%
www.visitgrandjunction.com/family-activities	520 -10%
www.visitgrandjunction.com/hiking-trails	457 -12%

CAMPAIGN TRAFFIC BY SOURCE/MEDIUM (MONTH OVER MONTH)	Visits	Pageviews/Visit	Avg. Time on Site	Bounce Rate
social / facebook	411 -35%	1.1 -8%	00:00:19 -17%	89% +3%
facebook / fb	119 -41%	1.1 +2%	00:00:18 +11%	94% +0%
google / cpc	104 -32%	2.2 +43%	00:05:21 +81%	66% -9%
colorado.com / formattedbanner	33 -55%	2.3 -12%	00:01:20 -25%	55% +19%
newsletter / email	23 -72%	2.7 -1%	00:03:27 +15%	57% -3%
welcome / email	13 -41%	1.6 -72%	00:01:24 -62%	31% +35%
trueview / cpc	11 -8%	1.5 +55%	00:00:58 +100%	64% -36%
PR / Press_Release	7 -42%	3.0 -5%	00:01:20 -72%	0% -100%
come / display	5 +25%	3.6 +60%	00:02:37 +356%	0% -100%
facebook / social	3 -40%	1.0	00:00:35 +100%	67% -33%

ARES PRODUCT REPORT (MONTH OVER MONTH)	Transactions	Revenue
Hampton Inn Grand Junction Downtown/Historic Main Street	4 +300%	\$436.00 +193%
Grand Vista Hotel	3 +200%	\$146.00 +85%
Holiday Inn Express Hotel & Suites Grand Junction	3 +100%	\$371.00 +100%
SpringHill Suites Grand Junction Downtown/Historic Main Street	3 -57%	\$302.00 -49%
Fairfield Inn & Suites Grand Junction Downtown/Historic Main Street	2 +100%	\$258.00 +100%
Americas Best Value Inn	1 +100%	\$45.00 +100%
DoubleTree by Hilton Grand Junction	1 +100%	\$149.00 +100%
La Quinta Inn & Suites Grand Junction	1 -50%	\$99.00 -49%
Residence Inn Grand Junction	1 +100%	\$133.00 +100%
Candlewood Suites Grand Junction NW	0 -100%	\$0.00 -100%



ORGANIC SEARCH TERMS VIA GOOGLE SEARCH CONSOLE (MONTH OVER MONTH)	Clicks	s Imp	ressions	Avg. p	osition
canyon view park	215	5% 344	-42%	5.3	+6%
grand junction visitor center	7 -7	3% 64	-26%	9.9	+129%
canyon view park grand junction	4 -7	8% 45	-60%	9.9	+183%
grand junction visitors bureau	4 +10	00% 10	-17%	17.5	+71%
canyon view park grand junction co	3	9	-61%	21.0	+327%
food near me	3 +2	00% 88	-76%	1.0	-70%
grand junction visitors center	3 -7	5% 24	-14%	23.4	+76%
restaurants near me	3 -7	7% 152	-81%	1.0	-72%
breakfast grand junction	2 +10	00% 29	+100%	1.0	+100%
canyon view park grand junction, co	2 -6	0% 17	-26%	1.6	-56%



ENEWSLETTERS (SORTED BY TOTAL DELIVERED)

There is no data for this period