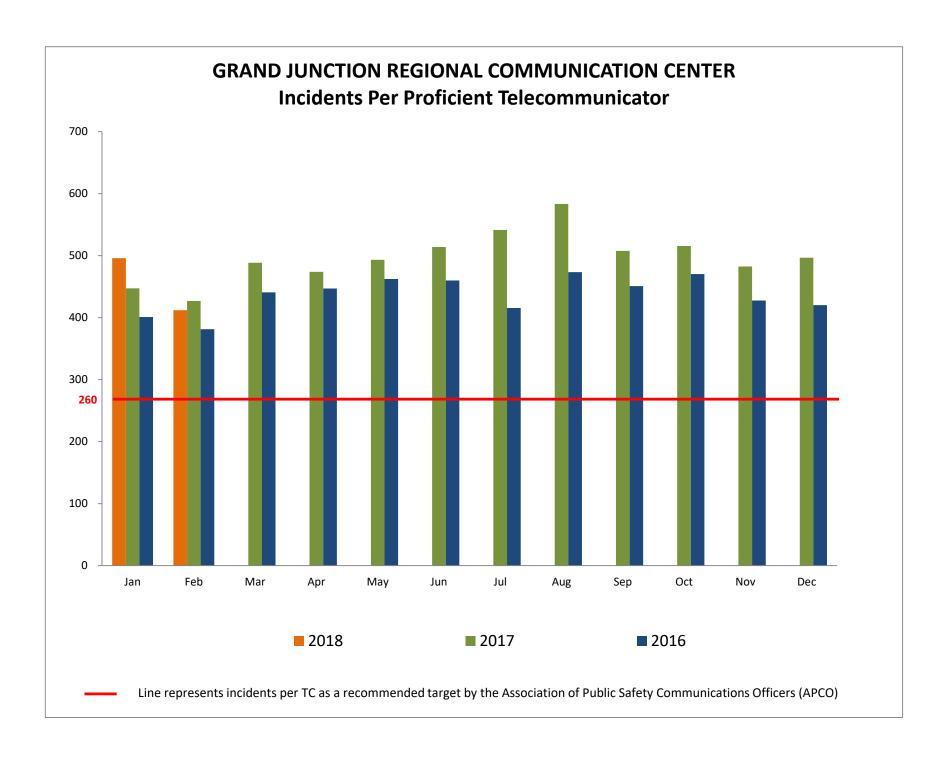
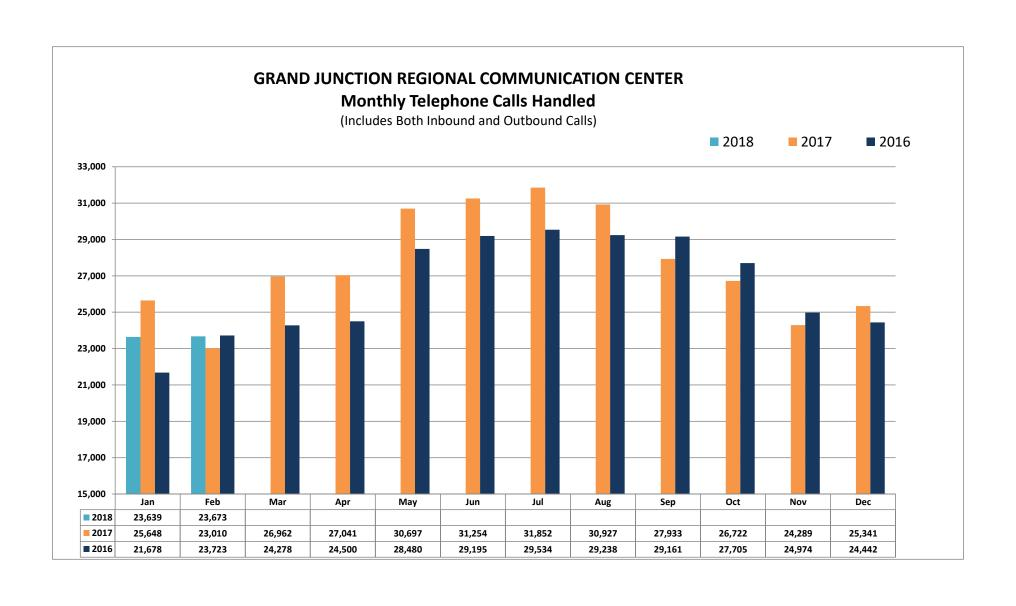
GRAND JUNCTION REGIONAL COMMUNICATION CENTER Monthly Incident Report February 2018

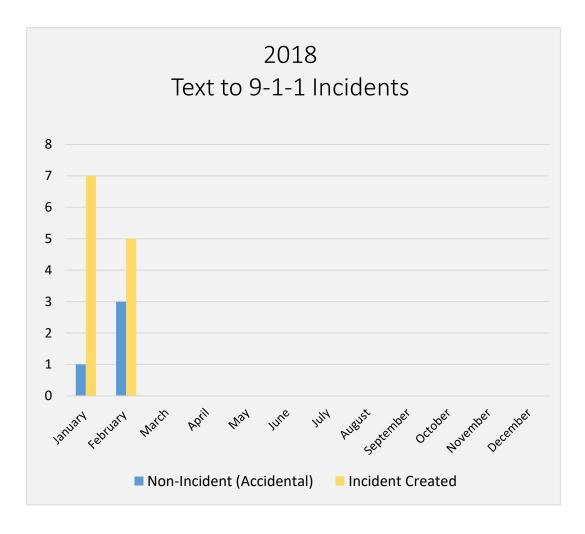
	SAME	CURRENT	% Difference	Year to Date	Year to Date	% Difference
Agencies	MONTH 2017	MONTH 2018	SAME MONTH LAST YR	2017	2018	Last Year
LAW ENFORCEMENT AGENCIES:						
Collbran Marshal's Office	37	6	-84%	62	12	-81%
Colorado National Monument	25	13	-48%	39	28	-28%
DeBeque Marshal's Office	80	61	-24%	137	130	-5%
Fruita Police Department	594	530	-11%	1,216	1,231	1%
Grand Junction Police Department	6,162	5,156	-16%	12,448	11,285	-9%
Mesa County Sheriff's Office	3,124	2,963	-5%	6,444	6,419	0%
- Criminal Justice Services	7	3	-57%	20	34	70%
Mesa County Valley School Dist. 51*	0	13	N/A	0	22	N/A
Palisade Police Department	250	218	-13%	480	481	0%
VA Police Department	2	0	-100%	5	2	-60%
Total Law Enforcement:	10,281	8,963	-13%	20,851	19,644	-6%
FIRE/EMS AGENCIES:						
Central Orchard Mesa Fire Department	7	12	71%	19	30	58%
Clifton Fire Department	257	255	-1%	581	519	-11%
DeBeque Fire Department	12	15	25%	35	41	17%
East Orchard Mesa Fire Department	2	5	150%	3	9	200%
Gateway Fire Department	0	8	N/A	7	12	71%
Glade Park Fire Department	2	5	150%	5	7	40%
Grand Junction Regional Airport	2	5	150%	3	7	133%
Grand Junction Fire Department	1,180	1,213	3%	2,500	2,558	2%
Lands End Fire Department	9	16	78%	24	37	54%
Lower Valley Fire Department	101	128	27%	237	302	27%
Mesa County Fire Marshal	3	6	100%	4	12	200%
Palisade Fire Department	67	63	-6%	158	137	-13%
Plateau Valley Fire Department	24	17	-29%	41	34	-17%
St. Mary's CareFlight Transport	3	3	0%	3	9	200%
Total Fire/EMS:	1,669	1,751	5%	3,620	3,714	3%
*MCVSD51 became a paying user agency in August, 2017						
TOTAL	11,950	10,714	-10%	24,471	23,358	-5%

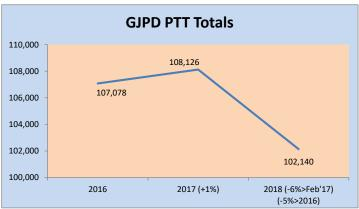


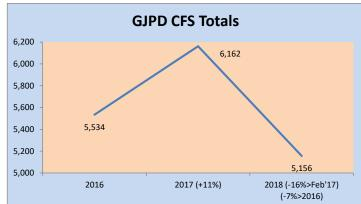


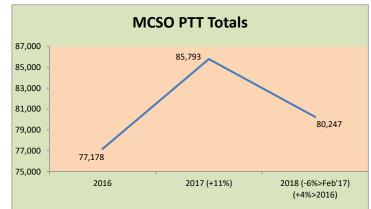
2018 Text to 9-1-1 Incidents

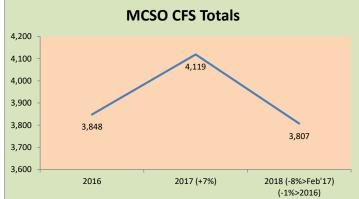
2018	Total	Non-Incident (Accidental)	Incident Created	Type of Incidents
January	8	1	7	CODE5(2), CHEST PAIN-C2, FOLLOW, LAW, INFO, BRUSH
February	8	3	5	VERB, SUSP, 911, OVERDOSE-C2, SEXI
March				
April				
May				
June				
July				
August				
September				
October				
November				
December				
YTD	16	4	12	

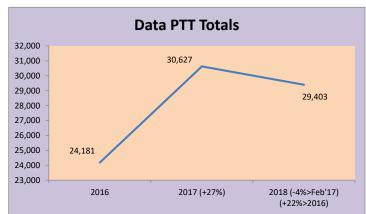


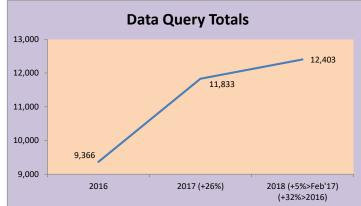


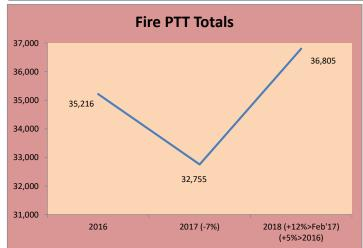


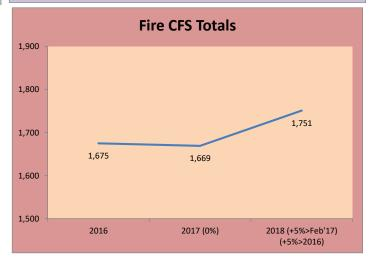




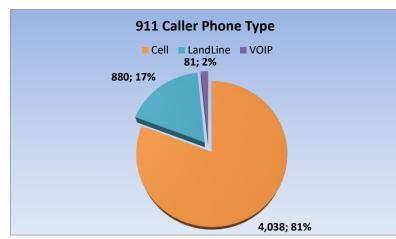


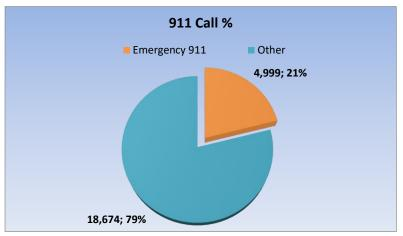





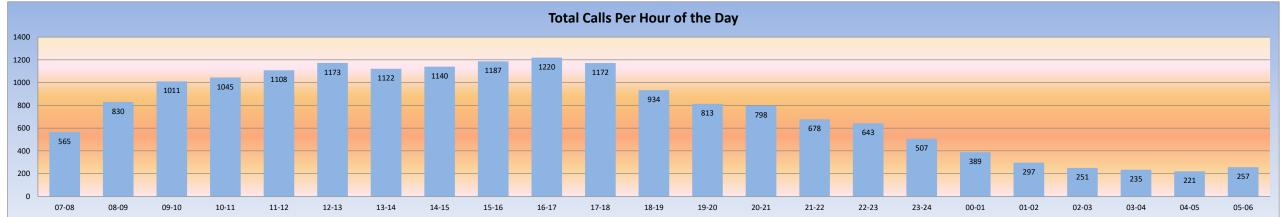


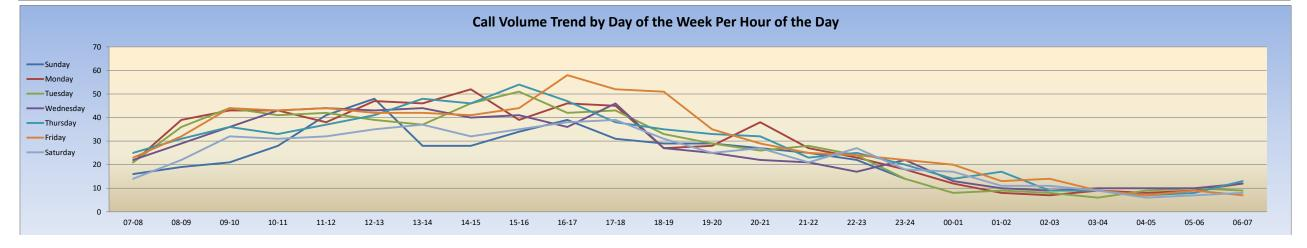
FEBRUARY 2018- GJRCC TOTAL CALLS = 23,673









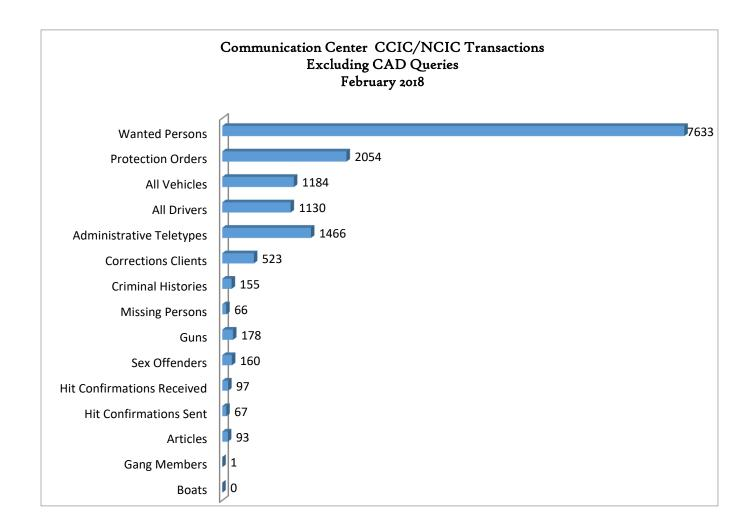


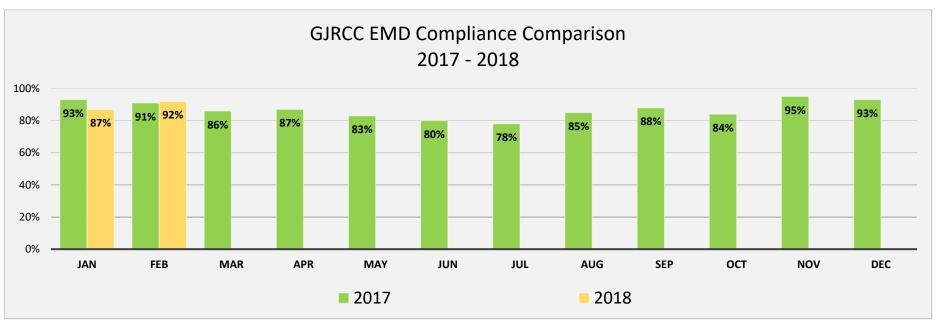
CCIC / NCIC TRANSACTIONS FEBRUARY 2018

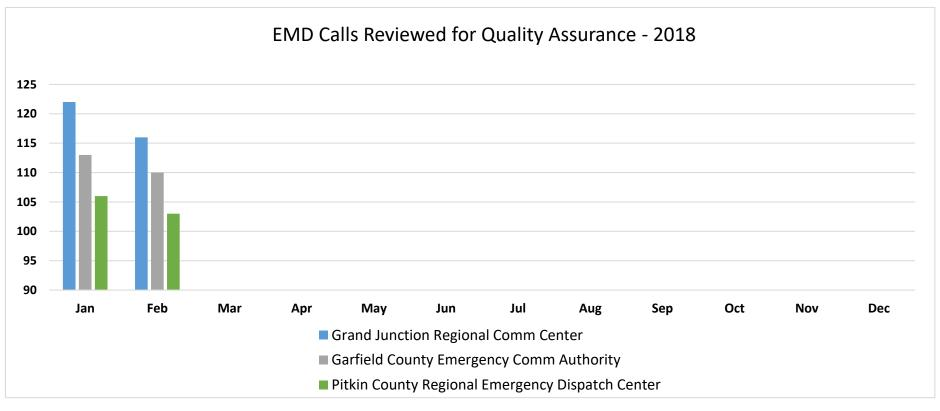
Workstation Queries Input: 12403

Workstation Output (Responses Received):27916

Log-Ins: 1300

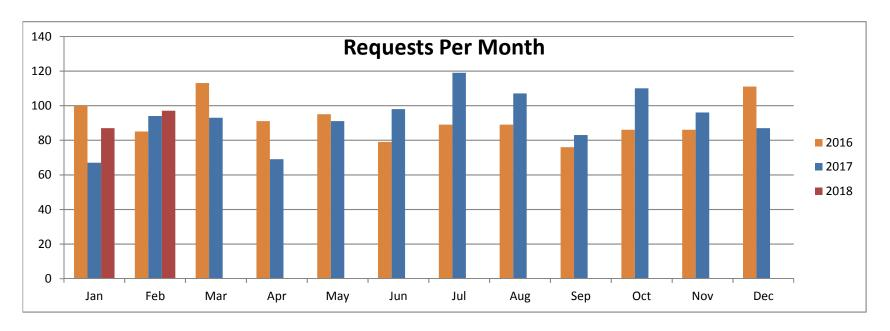






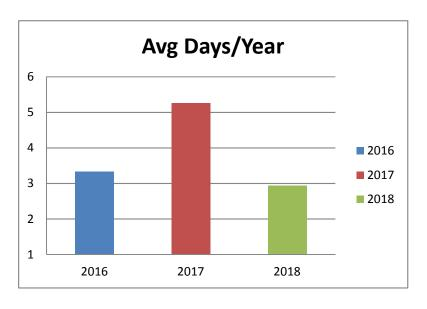
GRAND JUNCTION REGIONAL COMMUNICATION CENTER

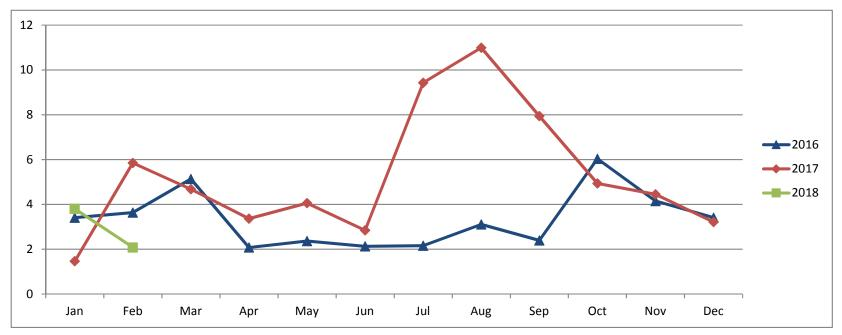
	Year Increase/Decre						
	2016	2017	2018	YTD 15-16	YTD 16-17	YTD 17-18	
Jan	100	67	87	-20%	-33%	30%	
Feb	85	94	97	-16%	11%	3%	
Mar	113	93	0	-27%	-18%	-100%	
Apr	91	69	0	-22%	-24%	-100%	
May	95	91	0	12%	-4%	-100%	
Jun	79	98	0	-19%	24%	-100%	
Jul	89	119	0	14%	34%	-100%	
Aug	89	107	0	-33%	20%	-100%	
Sep	76	83	0	-33%	9%	-100%	
Oct	86	110	0	-23%	28%	-100%	
Nov	86	96	0	30%	12%	-100%	
Dec	111	87	0	46%	-22%	-100%	
	1100	1114	184	-13%	1%	-83%	



GRAND JUNCTION REGIONAL COMMUNICATION CENTER

Average Days to Complete							
				Increase/Decrease			
	2016	2017	2018	YTD 16-17	YTD 17-18		
Jan	3	1	4	-63%	-57%		
Feb	4	6	2	-58%	61%		
Mar	5	5		-3%	-9%		
Apr	2	3		-68%	62%		
May	2	4		-9%	71%		
Jun	2	3		-48%	34%		
Jul	2	9		-4%	337%		
Aug	3	11		31%	254%		
Sep	2	8		-67%	232%		
Oct	6	5		-45%	-18%		
Nov	4	4		-48%	7%		
Dec	3	3		1%	-5%		
Totals	3	5	3	-55%	-43%		





Professional Standards

Month / Year	February 2018	
4	Sworn Positions staffed	4
3	Civilian Positions staffed	3
9	Civilian Training Hours	0
ruitments (Depar	tment Wide)	
3	CVSA Criminal	0
0	CVSA Civilian	2
3	Applications in Process Sworn	2
	Applications in Process Civilian	0
Instructing		
	ruitments (Depar	Civilian Positions staffed Civilian Training Hours ruitments (Department Wide) CVSA Criminal CVSA Civilian Applications in Process Sworn Applications in Process Civilian

Staff Inspections - 0

Volunteer Hours

Administration106.5	Other35
Chaplain Program8	Patrol/Traffic 41.75
Fire33.5	Range 17
Investigations5	Records _8
Lab and Property39.25	
	TOTAL HOURS VOLUNTEERS:
	204

Special Projects (hours) –34.0

GRAND JUNCTION POLICE DEPARTMENT PROFESSIONAL STANDARDS

OCCURRENCE DETAIL REPORT Reporting period: 2/1/2018 - 2/28/2018

Outside Commendation

Outside commendation

2/17/2018 2018-00036 Citizen wrote in to thank officer for his help and advice today dealing with a civil issue with his business.

1 Outside commendation

END OF REPORT

Monday, March 19, 2018 Page 1 of 1

Colorado Mesa University Activity Report February 2018

A STATE OF THE STA	PD Feb 2017	CSO Feb 2017	Total Feb 2017	PD Feb 2018	CSO Feb 2018	Total Feb 2018	% Difference SAME MONTH LAST YR	YTD 2017	YTD 2018	% Change YTD
Campus Batral/Chasks/Others										
Campus Patrol/Checks/Other: Foot Patrol (min)	2255	1815	4070	4810	0	4810	18%	5810	6800	17%
Bicycle Patrol (min)	0	1912	0	0	0	0	N/A	2910	0	17% N/A
Academic Building Checks	45	65	110	156	0	156	17/A 42%	179	250	1N/A 40%
ŭ			26	36		36			46	
Library Checks Residence Hall Checks	10	16	70		0		38%	39 75		18%
	51	19		225	0	225	221%		237	216%
WCCC Checks	2	2	4	14	0	14	250%	12	20	67%
Campus and Other Meetings	24	5	29	42	0	42	45%	43	68	58%
Skills Instructor Hours	1	0	1	15.75	0	15.75	100%	1	31.75	3075%
Campus Activity	75	40	422	404	0	404	450/	226	400	4.00/
Dispatched Incidents	75	48	123	104	0	104	-15%	236	199	-16%
Reports	26	11	37	22	0	22	-41%	67	44	-34%
Felony Arrests	1	0	1	1	0	1	-50%	1	2	300%
Summons/Arrests	2	10	12	9	0	9	-25%	14	15	7%
Arrests Others	4	2	6	2	0	2	-67%	10	3	-70%
Warnings	23	0	23	11	0	11	-52%	49	28	-43%
Traffic Summons	4	0	4	0	0	0	-100%	8	3	-63%
Sex Assaults	1	0	1	0	0	0	-100%	1	1	0%
George Area Activity	Feb-17	Feb-18	Inc/Dec	%Change	YTD 17	YTD 18	% Change YTD			
Dispatched Incidents	108	104	-4	-4%	228	225	-1%			
Reports	19	21	2	11%	49	42	-14%			
Felony Arrests	0	1	1	N/A	2	2	0%			
Summons/Arrest	1	4	3	300%	4	7	75%			
Arrest Other	8	1	-7	-88%	15	3	-80%			
Warnings	25	16	-9	-36%	41	36	-12%			
Traffic Summons	3	3	0	0%	6	4	-33%			
Sex Assaults	0	1	1	N/A	0	1	N/A			
Parking Summons	7	2	-5	-71%	12	7	-42%			
Traffic Stops	14	10	-4	-29%	31	19	-39%			
Party Calls	10	4	-6	-60%	13	9	-31%			
r arty Gano	10	•	U	0070	10	J	0170			

Colorado Mesa University Activity Report February 2018

Special Events/Activity Log:

Students of Concern 60 mins

Meeting with AD Bryan Rooks – 90 mins

Monday morning debrief with VPSS – 180 mins

CLERY reporting review with ResLife – 60 mins

Meeting with Dr. Kraft at WCCC - 20 mins

VPSS Advisory Committee meeting – 90 mins

Students of Concern (SOC) meeting – 60 mins

Meeting with Pua and Donovan Tatum – 60 mins

Meeting with Pua and Cristian Gonzalez – 30 mins

Student Services Director's Meeting - 120 mins

Students of Concern (SOC) meeting - 60 mins

Meeting With Pua about Student Suicide – 30 mins

Students of Concern (SOC) meeting – 60 mins

Re-unification Meeting with School Dist 51 – 90 mins

ARC Interviews – 120 mins

Conference call with regroup messaging system – 30 mins

Safety presentation to music department w/ Pua – 60 mins

Major Case Considerations @ WCPOA – 540 mins

Oral Board Prep at WCPOA - 60 min

K9 Demo - 60 min

FYI 60- min

DVFR Meeting - 120 min

DVPA Meeting - 120 min

Admisions Meeting - 30 min

Library Safety Presentation - 60 min

Ofc Gonzalez Reid Interview Class - 4 days

Party Smart:

2/9/2018 - 1266 Texas Ave 2/10/2018 - 1266 Texas Ave

Crime Lab and Property

Month / Year February 2018

Staffing

Sworn positions budgeted	0	Civilian positions budgeted	9
Sworn positions staffed	0	Civilian Positions staffed	9
Sworn training hours	N/A	Civilian training hours	8

Activity

Property / Received	1558
Items Out	160
Firearms Seized	54
Cash Seized	\$2,430.91
Fingerprint Latent Comparisons	48
AFIS Comparisons	615
Latent Processed _	185
Drug Analysis	111
Lab Requests Received	205
Lab Requests Completed	192
Media (Discs) Copied	224
Media Enhancements / Exams	35
Cell Phone / Computer Exams	42

<u>Summary</u> (crime scenes activity, court appearances, complex cases, use of resources, problems or unusual events):

Christine Camp was selected to fill the Evidence Technician vacancy. She was promoted from Records.

The New World – FileOnQ interface was activated. It took two weeks to merge the records from FileOnQ to New World. We'll continue to monitor the interface for several weeks, to ensure there are not any problems, before we have officers stop printing Property Reports. With the interface, all property entered into the FileOnQ software will be automatically entered into the LERMS system.

DigitalOnQ was also activated. There are a handful of officers testing this system. DigitalOnQ will allow officers to upload digital evidence to a server and be able to review the evidence without evidence staff having to make copies.



February 2018 - Code Enforcement Monthly Summary Report

Total New Cases for the Month	64
Total Closed Cases for Month	49
Citations	
Warning Voluntary Compliance Request Notice of Violation Administrative Citation Summons	16 23 14 2 0
Total Active Cases	61
Year to Date Total New Cases Year to Date Total Closed Cases Current Year	121 110
Citations YTD	
Warning Voluntary Compliance Request Notice of Violation Administrative Citation Summons	32 45 30 4 0

Records Management

Month / Y	Year
-----------	------

February 2018

Staffing

Positions budgeted	8	Positions staffed	8
Training Hours	23.75	Non proficient staff	0

LERMS Record Merges

Total Merges	1,256
Case Narratives Merged	669
Arrest Narratives Merged	90
Traffic Accidents	155
Arrests	430
FIR Cards	79
Traffic Citations	208
TOTAL	2,887

Documents scanned 2,440

Warrants

Arrest Warrants	39
FTA / COC	156
TOTAL	195

Registered Sex Offenders

Annual Registrations	23
Quarterly Registrations	48
Total RSO Contacts	76

Customer Service Activity

Open Records Requests _____378

Summary

Amy - 1 Hour In-Service

Pam - 3 Hour In-Service

Cori - 3.25 Hours In-Service, 8 hours Leadership for Non-Managers

Kelly - .5 Hour In-Service, 6 hours Leadership for Non-Managers

Christine - 2 Hours Work/Life Balance

Victim Services Program

Month / Year	February 2018	
--------------	---------------	--

Staffing

Positions budgeted	1	Positions staffed	1
Number VAP volunteers	27	Training hours (on duty)	5.5
VAP calls taken by coordinator	0	VAP Training Hours	2
New victims served by coordinator through VRA mail notification, office visits, phone calls, (not counting victims from follow-up VAP contacts)	28	Meetings/Events Attended	6

Victim Advocate Activity

Number of first-response calls	20
Number of victims from call-outs	41
Total hours on active calls	37
TOTAL HR. VOLUNTEERED	1,315.5

Types of calls (first response only)

Domestic Violence	4
Unattended Deaths	8
Sexual Assaults	2
Assaults	1
Suicide	2
Robbery/Agg.Robbery	1
Homicide	
Felony menacing	
Sex assault on a child	
Traffic crash	
Kidnapping	
Vehicular homicide	
Child abuse	
Harassment	
Other: reckless endangerment,	2
sexual harrasment	
TOTAL	20
•	

Victim Services Program

Summary

Meetings/events:

- Four planning meetings for upcoming DV Prevention Academy in April
- Western Slope Volunteer Management Association (monthly mtg)
- Coordinator spoke about victim empathy at a Partners class for students with deferred sentences

Training:

- Coordinator attended first monthly class on "Resilience 2018: Skills & Support for Intervention & Helping Professionals"
- VAP monthly meeting included a refresher on hands-only CPR and use of AED, given by Dirk Clingman, Community Outreach Specialist with GJFD. He also introduced the completed "After the Fire" brochure which VAPs will utilize on fire scenes

Other:

- Volunteer placed 73 follow-up calls to victims of inactivated property crimes (talked directly with 27 victims; others were left voice messages).
- Two VAPs & Coordinator began data entry in our new VSTracking software