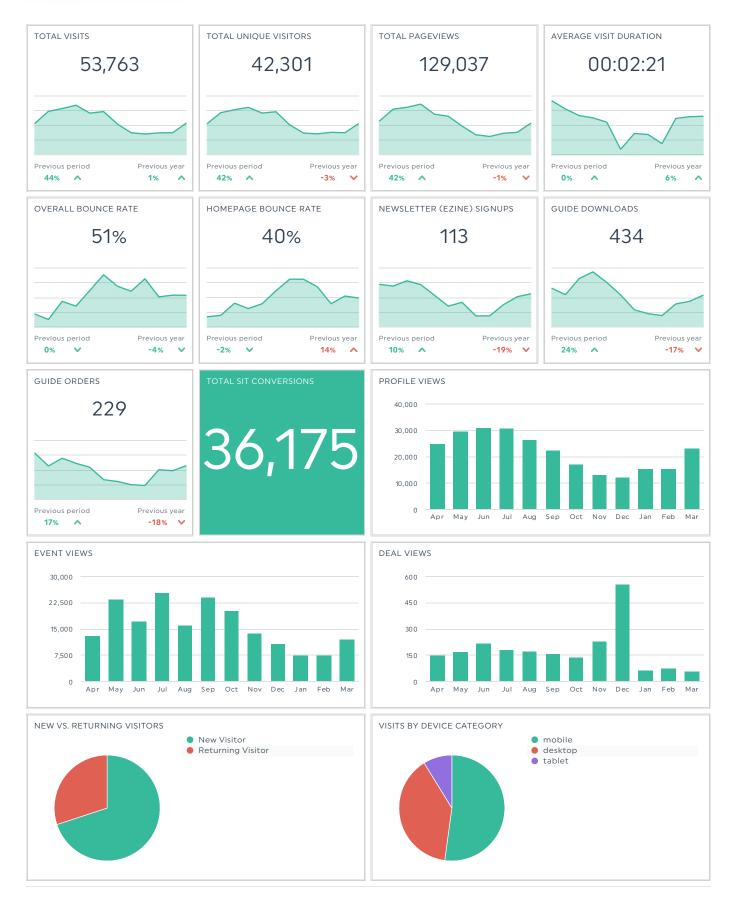
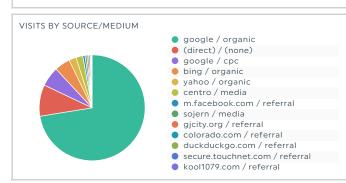


## **VISIT GRAND JUNCTION MONTHLY DASHBOARD**



TRAFFIC AND ENGAGEMENT BY MEDIUM (YEAR OVER YEAR)	Visits		Average Time On		Bounce Rate	
organic	41,643	+11%	00:02:26	-5%	49.26%	+6%
(none)	5,026	-5%	00:02:12	+4%	58.99%	-1%
срс	3,187	+221%	00:02:21	+9%	50.36%	+2%
referral	2,389	<b>-72</b> %	00:02:24	+151%	52.41%	-34%
media	1,418	+100%	00:00:23	+100%	90.83%	+100%
formattedbanner	55	+83%	00:02:04	+67%	43.64%	+19%
email	25	-76%	00:01:17	-68%	48.00%	+17%
social	10	=	00:00:16	+31%	80.00%	-11%
(not set)	4	+100%	00:01:14	+100%	50.00%	+100%
Press_Release	2	=	00:02:04	-26%	50.00%	+100%
sem	2	+100%	00:01:07	+100%	50.00%	+100%



VISITS BY STATE (YEAR OVER YEAR)	Visits		
Colorado	30,940	+2%	
Texas	3,420	-4%	
California	2,209	-18%	
Utah	2,111	-6%	
Illinois	934	-3%	
Arizona	803	-20%	
Florida	730	0%	
Minnesota	630	+38%	
New York	583	+11%	
Missouri	566	+37%	
Michigan	485	+14%	

ITS BY CITY (YEAR OVER YEAR)		Visits		
Grand Junction	11,465	+12%		
Denver	8,988	+1%		
Dallas	2,155	+7%		
Salt Lake City	752	-11%		
Fruita	676	+14%		
Aurora	657	-18%		
Colorado Springs	657	-32%		
Los Angeles	602	-27%		
Chicago	518	-1%		
Montrose	510	+25%		
Clifton	467	+41%		

MOST-VIEWED PAGES (MONTH OVER MONTH)	Pageviews	Bounce Rate	
www.visitgrandjunction.com/	10,341 +27%	40% -2%	
www.visitgrandjunction.com/events-calendar	8,771 +25%	46% -10%	
www.visitgrandjunction.com/things-to-do	6,429 +35%	36% +14%	
www.visitgrandjunction.com/hiking-trails	2,890 +55%	26% -17%	
www.visitgrandjunction.com/12-incredible-hikes-grand-junction	2,669 +77%	67% 0%	
www.visitgrandjunction.com/family-activities	2,657 +49%	40% +10%	
www.visitgrandjunction.com/all-restaurants	2,286 +21%	51% <b>0</b> %	
www.visitgrandjunction.com/attractions-culture	2,210 +24%	50% +9%	
www.visitgrandjunction.com/hotels-lodging	1,877 +47%	37% +10%	
www.visitgrandjunction.com/articles	1,537 +42%	72% +20%	
www.visitgrandjunction.com/10-things-you-can-only-experience-grand-junction	1,528 +27%	60% -8%	

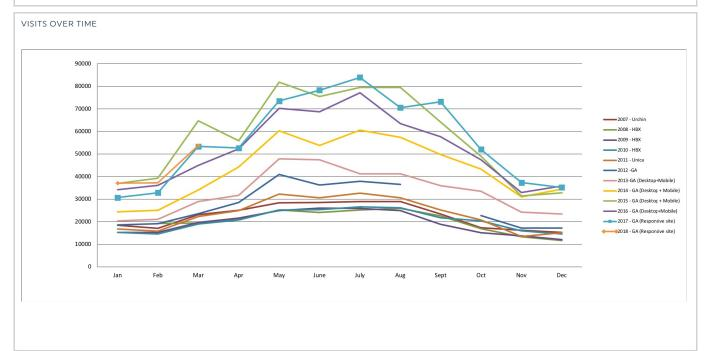
TOP LANDING PAGES BY VISITS (MONTH OVER MONTH)		its
www.visitgrandjunction.com/	8,136	+27%
www.visitgrandjunction.com/events-calendar	3,772	+23%
www.visitgrandjunction.com/things-to-do	2,948	+36%
www.visitgrandjunction.com/12-incredible-hikes-grand-junction	1,205	+99%
www.visitgrandjunction.com/hiking-trails	1,017	+68%
www.visitgrandjunction.com/family-activities	852	+48%
www.visitgrandjunction.com/areas/grand-mesa	851	+33%
www.visitgrandjunction.com/10-things-you-can-only-experience-grand-junction	735	+17%
www.visitgrandjunction.com/atv-and-road-trails	717	+235%
www.visitgrandjunction.com/all-restaurants	706	+14%
www.visitgrandjunction.com/exploring-grand-mesa-national-forest	631	+51%

CAMPAIGN TRAFFIC BY SOURCE/MEDIUM (MONTH OVER MONTH)	URCE/MEDIUM (MONTH OVER MONTH)  Visits Pageviews/Visit		Avg. Time	Bounce Rate				
google / cpc	3,140	+8%	3.0	+2%	00:02:23	+13%	50%	+0%
centro / media	1,092	+3,540%	1.1	-11%	00:00:12	+77%	93%	+22%
sojern / media	303	+100%	1.3	+100%	00:00:44	+100%	83%	+100%
colorado.com / formattedbanner	55	-29%	2.7	<b>-7</b> %	00:02:04	+22%	44%	-13%
trueview / cpc	47	+100%	1.1	+100%	00:00:20	+100%	83%	+100%
colorado.com / media	23	+100%	3.0	+100%	00:04:02	+100%	65%	+100%
welcome / email	13	-38%	2.6	-10%	00:01:30	-38%	54%	+41%
newsletter / email	11	+22%	1.6	+13%	00:01:00	+162%	45%	-18%
facebook / social	10	+100%	1.1	+100%	00:00:16	+100%	80%	+100%
msn_s / sem	2	+100%	2.5	+100%	00:01:07	+100%	50%	+100%
PR / Press_Release	2	+100%	1.0	+100%	00:02:04	+100%	50%	+100%

Ramada Grand Junction	•		Revenue	
	8	+700%	\$442.98	+823%
Fairfield Inn & Suites Grand Junction Downtown/Historic Main Street	5	-62%	\$620.00	-57%
Hampton Inn Grand Junction Downtown/Historic Main Street	2	+100%	\$190.00	+28%
La Quinta Inn & Suites Grand Junction	2	+100%	\$194.00	+128%
Travelodge Grand Junction	2	+100%	\$178.00	+100%
DoubleTree by Hilton Grand Junction	1	+100%	\$119.00	+100%
Grand Vista Hotel	1	-86%	\$52.00	-86%
Americas Best Value Inn	0	+100%	\$0.00	+100%
Candlewood Suites Grand Junction NW	0	+100%	\$0.00	+100%
Castle Creek Bed & Breakfast	0	+100%	\$0.00	+100%
Clarion Inn Grand Junction	0	+100%	\$0.00	+100%



ORGANIC SEARCH TERMS VIA GOOGLE SEARCH CONSOLE (MONTH OVER MONTH)		Clicks		Impressions		Avg. position	
canyon view park	52	+136%	585	+91%	3.4	-40%	
canyon view park grand junction	19	+280%	117	+44%	5.6	-5%	
grand junction visitors center	10	+25%	46	+2%	16.4	-23%	
canyon view park grand junction co	7	+40%	40	+67%	5.3	+21%	
grand junction visitor center	7	+600%	48	+92%	8.3	-36%	
canyonview park	3	+100%	18	+50%	6.9	-34%	
parks in grand junction co	3	+200%	49	+96%	1.0	=	
zephyr grand junction co	2	=	12	=	6.8	+95%	
campgrounds near me	1	+100%	5	+400%	1.0	=	
canyon view park grand junction colorado	1	-67%	27	+170%	3.6	-28%	
dog park near me	1	+100%	41	+95%	1.0	=	



## ENEWSLETTERS (SORTED BY TOTAL DELIVERED)

There is no data for this period