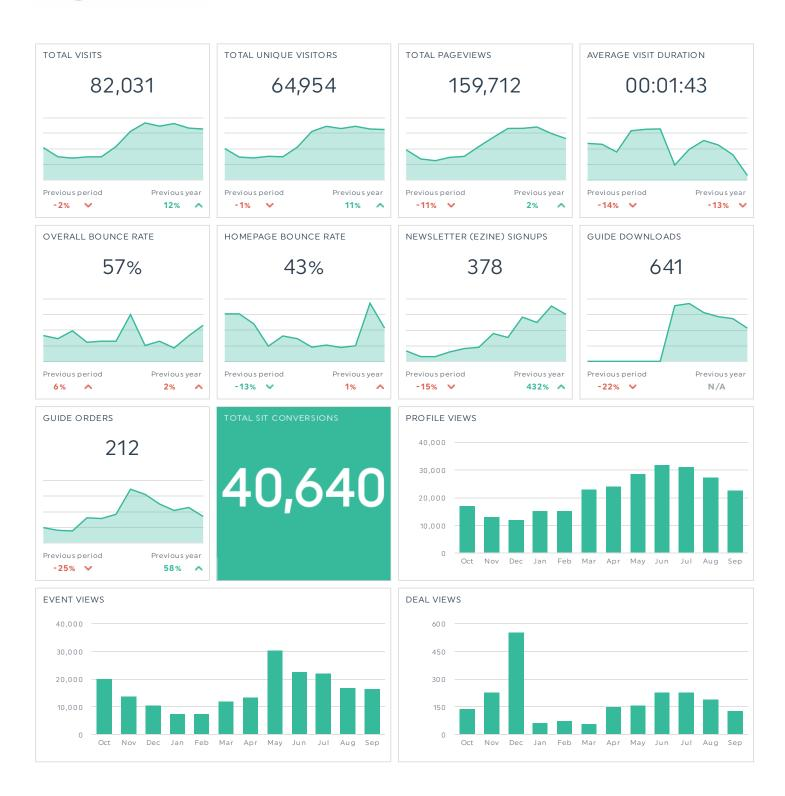
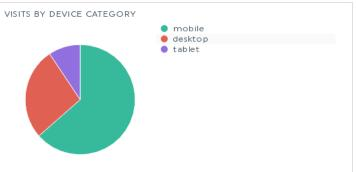


REPORT FOR: SEP 1, 2018 - SEP 30, 2018

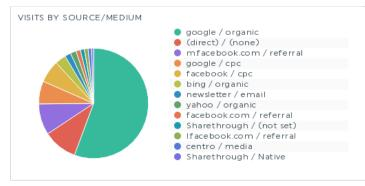
VISIT GRAND JUNCTION MONTHLY DASHBOARD







TRAFFIC AND ENGAGEMENT BY MEDIUM (YEAR OVER YEAR)	Visits		Average Ti	me O	Bounce	Rate	
organic	48,646 -69	6 V	00:02:07	-3% 🗸	50.46%	0 %	~
referral	10,862 +13	% ^	00:00:46	-20% 🗸	69.51%	-8%	~
срс	10,650 +54	14% A	00:01:31	-48% V	56.99%	+38%	\wedge
(none)	8,043 +8	% ^	00:01:19	-30% 🗸	66.28%	+7%	\wedge
email	1,513 +19)% ^	00:01:47	-5% 🗸	56.18%	-9%	~
(not set)	978 +10	00%^	00:00:04	+100%	96.32%	+100%	4
media	821 +10	00%^	00:00:33	+100%	84.04%	+100%	4
Native	489 +10	00%^	00:00:07	+100%	95.50%	+100%	4
banner	21 +10	00%^	00:00:52	+100%	61.90%	+100%	1
social	5 -92	2% 🗸	00:00:22	+227%	80.00%	-16 %	×
Press_Release	2 -90)% V	00:01:02	-87% V	0.00%	-100%	~



VISITS BY STATE (YEAR OVER YEAR)	Visits		
Colorado	45,911 -19		
Texas	6,575 +32	2% ^	
Utah	3,844 +30	5% ^	
California	3,805 +20	5% ^	
Illinois	1,597 +12	2% ^	
Florida	1,135 +7	5% ^	
Arizona	1,126 +19	. ^	
Missouri	856 +7	1% ^	
Nevada	729 +21	% ^	
New York	703 +19	% ^	
Minnesota	666 +30)% ^	

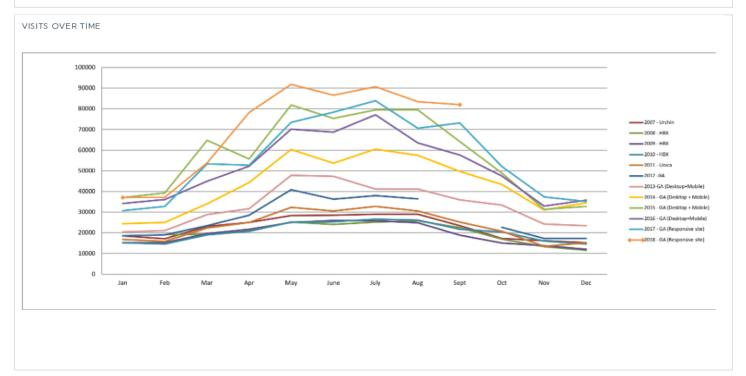
VISITS BY CITY (YEAR OVER YEAR)		
Denver	15,239 +	3% ^
Grand Junction	14,829 -	7% 🗸
Dallas	3,820 +	19% 🔨
Colorado Springs	1,404 +	30% ^
Salt Lake City	1,341 +	40% ^
Los Angeles	1,169 +	19% 🔨
Aurora	1,010 +	9% ^
Chicago	957 +	5% ^
Fruita	803 -	21% 🗸
Lakewood	651 +	3% ^
Clifton	641 +	35% ^

MOST-VIEWED PAGES (MONTH OVER MONTH)	Pageviews	Bounce Rate		
www.visitgrandjunction.com/	11,501 -25% 🗸	43% -13% V		
www.visitgrandjunction.com/six-ways-explore-western-colorados-breathtaking-fall-foliage-0	11,246 +100%	76% +100% ^		
www.visitgrandjunction.com/events-calendar	9,393 -6% 🗸	50% +12% ^		
www.visitgrandjunction.com/things-to-do	7,875 -17% 🗸	27% +4% ^		
www.visitgrandjunction.com/2018-fall-festivals-events-grand-junction	4,540 +7% ^	74% +1% ^		
www.visitgrandjunction.com/12-incredible-hikes-grand-junction	3,848 +39% ^	73% +9% ^		
www.visitgrandjunction.com/all-restaurants	2,417 -10% 🗸	40% -8% V		
www.visitgrandjunction.com/attractions-culture	2,326 -24% 🗸	55% -4% V		
www.visitgrandjunction.com/events/fruita-fall-festival	2,262 +575%	63% +11% ^		
www.visitgrandjunction.com/2018-summer-fall-event-lineup	1,945 -35% ∨	69% +11% ^		
www.visitgrandjunction.com/exploring-grand-mesa-national-forest	1,878 -20% 🗸	58% +4% ^		

TOP LANDING PAGES BY VISITS (MONTH OVER MONTH)	Visits
www.visitgrandjunction.com/six-ways-explore-western-colorados-breathtaking-fall-foliage-0	10,033 +100%
www.visitgrandjunction.com/	8,933 -27%
www.visitgrandjunction.com/events-calendar	4,400 -1%
www.visitgrandjunction.com/things-to-do	3,903 -16%
www.visitgrandjunction.com/2018-fall-festivals-events-grand-junction	3,670 +3%
www.visitgrandjunction.com/12-incredible-hikes-grand-junction	3,213 +82%
www.visitgrandjunction.com/events/fruita-fall-festival	1,649 +848%
www.visitgrandjunction.com/events/color-sunday-grand-mesa	1,527 +624%
www.visitgrandjunction.com/exploring-grand-mesa-national-forest	1,173 -14%
www.visitgrandjunction.com/events/colorado-pork-and-hops-challenge	1,000 -3%
www.visitgrandjunction.com/areas/grand-mesa	805 -32%

CAMPAIGN TRAFFIC BY SOURCE/MEDIUM (MONTH OVER MONTH)	Vis	its		Pagev	iews/Visit	Avg. Time o	on Site	Boun	ce Rate
google / cpc	5,377	-16 %	~	3.2	-5% 🗸	00:02:33	-8% 🗸	37%	+1% ^
facebook / cpc	5,244	-39%	~	1.3	+3% ^	00:00:28	+14% ^	77%	-3% ∨
newsletter / email	1,432	-12%	~	2.0	+1% ^	00:01:42	-9% V	58%	+10% ^
centro / media	787	-4%	~	1.2	+6% ^	00:00:30	+77% ^	84%	-6% V
Sharethrough / Native	489	+12%	^	1.1	+2% ^	00:00:07	+558%^	96%	-2% V
welcome / email	74	-22%	~	3.1	-11% 🗸	00:03:42	+3% ^	27%	-17 % V
trueview / cpc	23	-41%	~	1.7	+30% ^	00:00:30	+216% ^	78%	-5% V
elevation_outdoors / banner	21	+1009	% ^	2.0	+100%	00:00:52	+100%	62%	+100%
sojern / media	20	-13 %	~	1.2	-5% 🗸	00:00:24	-10% 🗸	80%	+2% ^
colorado.com / media	14	-82%	~	2.6	+59% ^	00:03:09	+109%	71%	+11% ^
Clippedin Events Newsletter / email	7	+1009	%^	3.0	+100%	00:00:51	+100%	29%	+100%

ORGANIC SEARCH TERMS VIA GOOGLE SEARCH CONSOLE (MONTH OVER MONTH)		licks	Impr	essions	Avg. position		
canyon view park	50	-9% V	437	-1% 💙	3.1	+16% ^	
canyon view park grand junction	32	+113% 🔨	210	+14%	4.6	+14% ^	
grand junction events	29	+100%	98	+100%	1.8	+100%	
events in grand junction	23	+100%	69	+100%	1.8	+100% ^	
zephyr grand junction	8	+60% ^	14	-30% 🗸	3.9	+10% ^	
grand junction visitor center	7	-63% V	108	-20 % 🗸	7.7	+16% ^	
grand valley grill	7	-22% V	13	-13 %	1.8	-57% V	
grand junction co upcoming events	6	+100%	38	+100%	1.8	+100%^	
canyon view park grand junction co	5	-72% V	31	-61% 🗸	12.9	+165% ^	
clothing stores in grand junction co	5	+100%	42	+68% ^	1.0	=	
things to do in grand junction this week	5	+100%	6	+100%	1.7	+100%	



ENEWSLETTERS (SORTED BY TOTAL DELIVERED)	Delivered	Opened	Open Rate	Clicks	CTR
May - Plan Your Family-Friendly Summer Escape	53,795	9,065	16.85%	1,424	15.71%
April - 5 Springtime Things to Do Only Grand Junction	51,639	11,195	21.68%	2,171	19.39%
September - Discover Grand Junction's Fall Events, Foliage, Activities & More	41,081	5,367	27.20%	1,198	44.47%
June - Explore Our 300 Lakes and 2 Rivers	40,960	9,014	22.01%	1,517	16.83%
August 14 - Discover Fall Festival Season in Grand Junction (Winner)	27,294	3,058	11.20%	740	24.20%
August 14 - Discover Fall Festival Season in Grand Junction (A)	13,913	2,066	14.85%	614	29.72%
August 14 - It's Festival Season! (B)	13,867	1,969	14.20%	543	27.58%
September - Explore Western Colorado's Breathtaking Fall Foliage	13,689	1,999	14.60%	435	21.76%
June - Paddlebo ard, Kayak & Raft This Summer	13,665	2,490	18.22%	414	16.63%

