

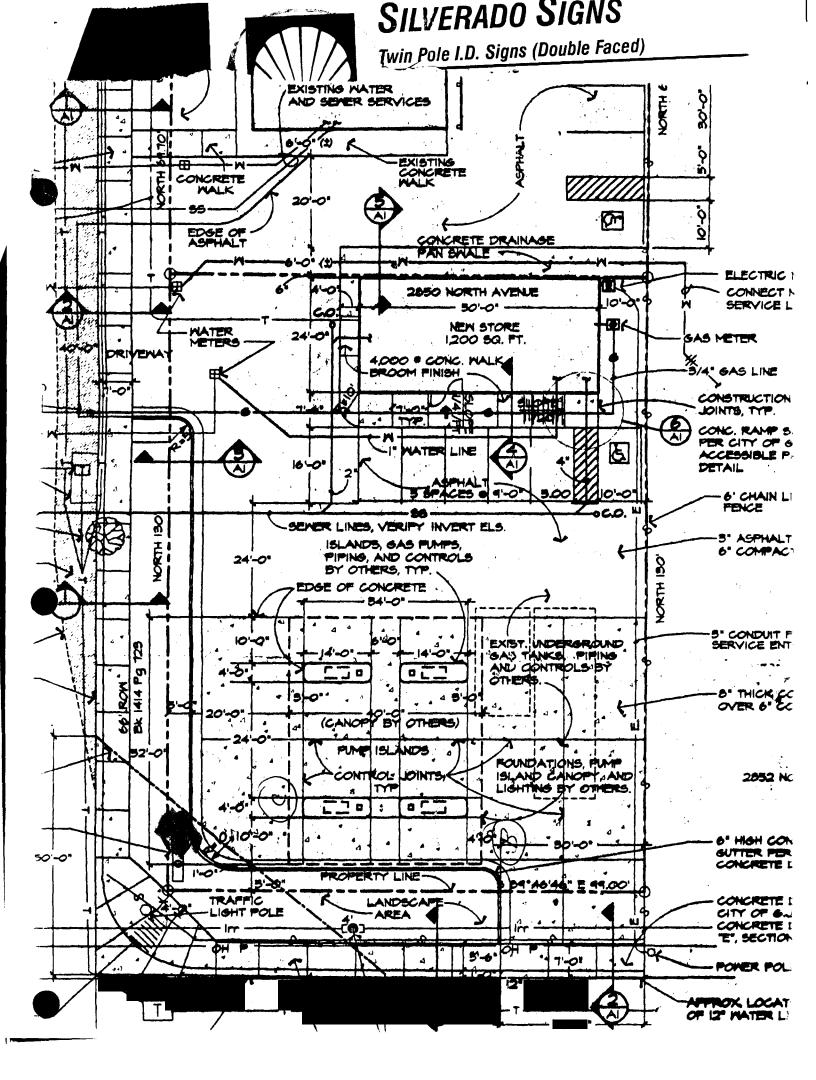
# Sign Clearance

| - |    |
|---|----|
| 1 | X  |
| \ | ベソ |

Community Development Department 250 North 5th Street Grand Junction, CO 81501 (970) 244-1430

| Clearance No.    | 58899           |
|------------------|-----------------|
| Date Submitted 1 | -24-91          |
| FEE\$ 25.00      |                 |
| Tax Schedule     | 2943-074-00-075 |
| 70ne (-1         |                 |

| N II II II II   | 14rktkaran Smi   | †  | 1 0   |  |  |
|---|--|--|---|--|--|
| BUSINESS NAME / forth AVE ) Hell  |  | CONTRACTOR Western Dean Sign Co  |   |  |  |
|   |  | LICENSE NO. 2960 490   |   |  |  |
| PROPERTY OWNER Redney R. Hubbartt   |  | ADDRESS 2945 Industrial BLUD   |   |  |  |
| OWNER ADDRESS 3784 G 7/10th Road  |  | TELEPHONE NO. 242-7543   |   |  |  |
|   | 526  |  |   |  |  |
| -   | Feet per Linear Foot of E  | 2  |   |  |  |
| · /   | 2 Square Feet per Linear Foot of Building Facade   |  |   |  |  |
| - ·   | 2 Traffic Lanes - 0.75 Square Feet x Street Frontage 4 or more Traffic Lanes - 1.5 Square Feet x Street Frontage |  |   |  |  |
|   | Feet per each Linear Fe  |  |   |  |  |
|   |  | > 300 Square Feet or $<$ 1:  | 5 Square Feet                                   |  |  |
| [ ] Externally Illuminated  | Internally Illumina  | ted [  | ] Non-Illuminated                               |  |  |
| 112,  |  |  |   |  |  |
| 1 - 5) Area of Proposed Sign Square   | Feet (SXS+2KS+1  | (8)  |   |  |  |
| (1,2,4) Building Facade Linear Feet   |  |  |   |  |  |
| (1 - 4) Street Frontage 196' Linear Feet  |  |  |   |  |  |
| (2,4,5) Height to Top of Sign 24' Feet Cl   | learance to Grade / i  | Feet   |   |  |  |
| (5) Distance from all Existing Off-Premise Sign   | ns within 600 Feet   | na Feet  |   |  |  |
| Existing Signage/Type:  |  | ● FOR OFFICE USE ONLY ●  |   |  |  |
| Existing Signage/Type:  | 3  | • FOR OFFICE   | USE ONLY ●                                      |  |  |
| Existing Signage/Type:  | Sq. Ft.  | • FOR OFFICE Signage Allowed on Par  |   |  |  |
| Existing Signage/Type:  | Sq. Ft.  |  |   |  |  |
| Existing Signage/Type:  |  | Signage Allowed on Par   | cel: NORTH AVE                                  |  |  |
| Existing Signage/Type:  Total Existing:   | Sq. Ft.  | Signage Allowed on ParaBuilding  | cel: NORTH AVE                                  |  |  |
| Total Existing:  COMMENTS: Install one (1) 2  | Sq. Ft. Sq. Ft. Sq. Ft.  | Signage Allowed on Para<br>Building<br>Free-Standing<br>Total Allowed:   | Cel: NORTH AVE                                  |  |  |
| Total Existing:  COMMENTS: Install one (1) 2  diagrams  NOTE: No sign may exceed 300 square feet. A proposed and existing signage including types, di and locations. A SEPARATE PERMIT FROM | Sq. Ft.  Sq. Ft.  Sq. Ft.  Pelæ Fræ 34  A separate sign clearar mensions, lettering, al  THE BUILDING DI         | Signage Allowed on Para<br>Building Free-Standing Total Allowed:  Andry Sign As  ace is required for each signaturing streets, alleys, ease                    | gn. Attach a sketch ements, property line       |  |  |
| Total Existing:  COMMENTS: Install one (1) 2  diagrams  NOTE: No sign may exceed 300 square feet. A proposed and existing signage including types, diand locations. A SEPARATE PERMIT FROM  | Sq. Ft.  Sq. Ft.  Sq. Ft.  Sq. Ft.  A separate sign clearar mensions, lettering, all THE BUILDING DI             | Signage Allowed on Para<br>Building Free-Standing Total Allowed:  Anding 5190 A3  ace is required for each signaturing streets, alleys, ease EPARTMENT IS REQU | gn. Attach a sketch ements, property line IRED. |  |  |
| Total Existing:  COMMENTS: Install one (1) 2  diagrams  NOTE: No sign may exceed 300 square feet. A proposed and existing signage including types, di and locations. A SEPARATE PERMIT FROM | Sq. Ft.  Sq. Ft.  Sq. Ft.  Sq. Ft.  A separate sign clearar mensions, lettering, all THE BUILDING DI             | Signage Allowed on Para<br>Building Free-Standing Total Allowed:  Andry Sign As  ace is required for each signaturing streets, alleys, ease                    | gn. Attach a sketch ements, property line       |  |  |



#### Aount I.D. Signs

SH1004CP SH1005CP SH1006CP SH1008CP

SH1144CP

## Horizontal Price Signs

8'x6' 4'x8' SH2036TP.3 SH2048TP.3

Order product/numeral font, change arm and storage cabinet for all price signs seperately

#### Reader Boards

3'x6' 4'x8' SH5036TP.0R SH5048TP.0R

These reader boards use New flat changeable letters

6" Letter Fonts SH8200LF.6B SH8200LF.8B 8" Letter Fonts Storage Cabinet SH8005SC. Change Arm SH8003CA

### Special Price Signs

SH2043TP.3 SH2054TP.3

Custom sizes available upon request

#### Monument Signs

Most signs can be arranged in monument format. Specify monument arrangement when placing order. Special decorative trim and some sign cabinet modifications maybe required.

#### Pole Sets

Family of Signs

SH8006TP

Set @ 26' Overall Height

Specify signs to be installed. Custom lengths available. Pole sets

Family of Signs

Set @ 32' Overall Height

**SH8008TP** 

include anchor

bolts.

Note:


#### Replacement Faces

'acement faces for all signs are available.

'rice List or Call 1-800-888-1327
















## New <u>Pay At Pump</u> Graphic for 6' and 8' Service Signs from Zimmerman Sign Company

- Shell Approved
- Let your customers know you offer the convenience of paying at the pump with the Island Card Reader.
- Signs fit standard 6' and 8' F.O.S. service signs.
- Replacement faces fit existing standard 6' and 8' service signs.

| 6 Foot Service Sign | 1' 8"       |         |
|---------------------|-------------|---------|
|                     | Part Number | Price   |
| Complete Sign       | SH3006TP.OP | 345.00  |
| Sign Face           | SH3006RF.OP | 78.00   |
|                     |             | 8'      |
| 8 Foot Service Sign | 2' Pay      | At Pump |

Part Number Price

Complete Sign SH3008TP.OP 464.00

Sign Face SH3008RF.OP 98.00

Call or fax us for more information: 1(800)888-1327 • 1(903)535-7400 FAX 1(903)535-7401



## Zimmerman Sign Company

9846 Hwy 31 East • Tyler, Texas 75705