

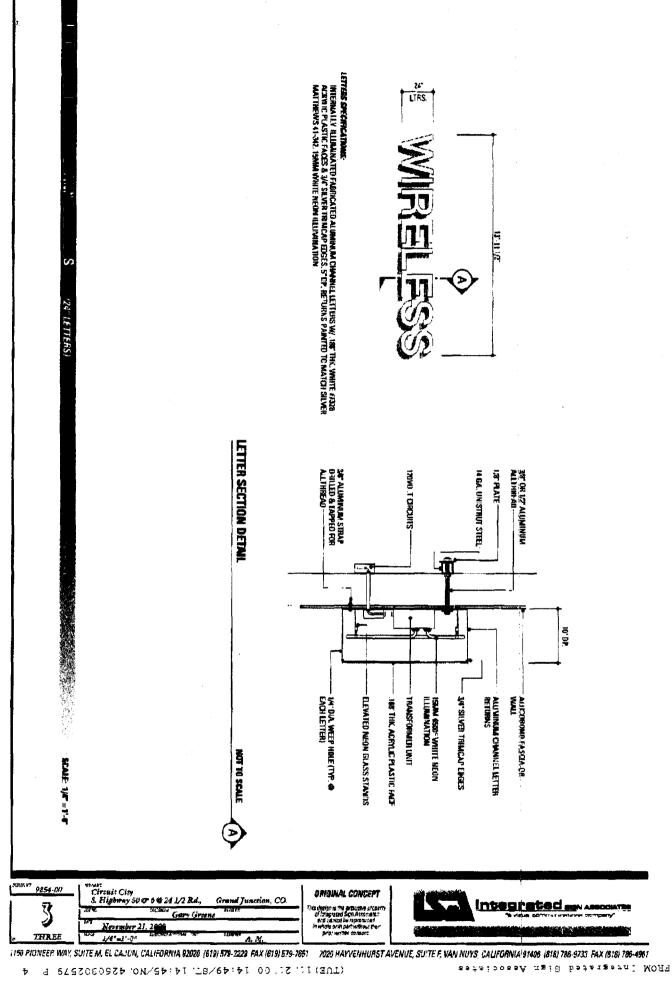
Sign Clearance



Community Development Department 250 North 5th Street Grand Junction CO 81501 (970) 244-1430

Clearance No.	77948	<u> </u>
Date Submitted	1250	
Fee \$ <u>25.00</u>		
Zone <u>(- 2 </u>		

BUSINESS NAME Creat City LICEN STREET ADDRESS 2451 Hay 6 +50 ADDR PROPERTY OWNER Red Miller TELEP	RACTOR <u>Wistown Newn Sign Con</u> SE NO. <u>J200334</u> ESS <u>3183 HAU AVA</u> 81504 PHONE NO. <u>523-4045</u> ACT PERSON John A			
1. FLUSH WALL 2 Square Feet per Linear Foot of Building Facade 2 Square Feet per Linear Foot of Building Facade 2 Square Feet per Linear Foot of Building Facade 2 Traffic Lanes - 0.75 Square Feet x Street Frontage 4 or more Traffic Lanes - 1.5 Square Feet x Street Frontage 0.5 Square Feet per each Linear Foot of Building Facade 0.5 Square Feet per each Linear Foot of Building Facade See #3 Spacing Requirements; Not > 300 Square Feet or < 15 Square Feet				
[] Externally Illuminated [] Internally Illuminated	[] Non-Illuminated			
(1-5) Area of Proposed Sign:				
EXISTING SIGNAGE/TYPE:	● FOR OFFICE USE ONLY ●			
(A) Pole sign 115,5 Sq. Ft.	Signage Allowed on Parcel:			
BCDEFIGHR FW 321,77 Sq. Ft.	Building 300 Sq. Ft.			
(F) Removed Apolyances Fw 34,66 Sq. Fr.	Free-Standing 493. Sq. Ft.			
Total Existing: Sq. Ft.	Total Allowed: 4935 Sq. Ft.			
COMMENTS: Removed Appliances Sign 3466 to install new Wireless" Sign of 28 Square feet				
NOTE: No sign may exceed 300 square feet. A separate sign clearance is required for each sign. Attach a sketch, to scale, of proposed and existing signage including types, dimensions and lettering. Attach a plot plan, to scale, showing: abutting streets, alleys, easements, driveways, encroachments, property lines, distances from existing buildings to proposed signs and required setbacks. A SEPARATE PERMIT FROM THE BUILDING DEPARTMENT IS ALSO REQUIRED.				
I hereby attest that the information on this form and the attached sketches are true and accurate.				
1-27-00	Drie 7) Domer 12-6-00			
	mity Development Approval Date			
(White: Community Development) (Canary: Applicant) (Pink:	Building Dept) (Goldenrod: Code Enforcement)			




1981-887 (818) 80416 MAY. SUITE M. EL CAJORIUL SOZOS (818) 80528 FIX (818) 80516 AVAINES CALIFORNIA SOZOS (818) 80528 FIX (818) 80516 AVAINES CALIFORNIA SOZOS (818) 80516 AVAINES CALIFORNIA SOZOS

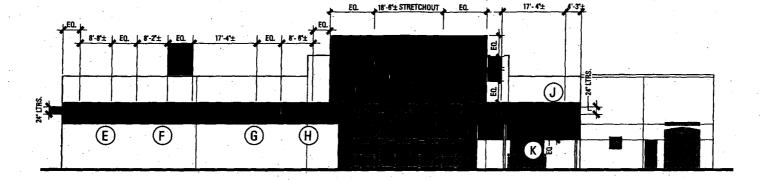
FROM Integrated Sign Associates

N. M. MARINE COMMINENT TO MARINE THE MARINE THE MARINE THE MARINE THE MARINE TO MARINE

W A WAR	SE PROMET FORMATO	.0/=.5/1	379:35
	0007	Merrander 21.	116
vosam 34	HANSON GRAND GRAND		arr
Some Junations CO.	'ta Wire wy	म् रिक्राच्या त्या था। स्थापन क्षाच्या	3

TITREE ((00 ¥\$86 investe





LETTERS("AUDIO", "VIDEO", "COMPUTERS", "MUSIC", "APPLIANCES"):

SELF-CONTAINED INTERNALLY ILLIMINATED FABRICATED ALUMINUM CHANNEL LETTERS W/. 185* THK. WHITE #7328 ACRYLIC PLASTIC FACES B. 344° SILVER TRINGAP EDGES. 19MM WHITE NEON ILLIMINATION. IT DP. RETURNS PAINTED TO MATCH SILVER MATTHEWS 41-342. LETTERS TO BE SURFACE MOUNTED TO ALUCOBOND PANELS (AS PER DETAIL).

LETTERS ("CIRCUIT CITY"):

SELF-CONTAINED FABRICATED OPEN ALUMINUM CHANNEL LETTERS W/ EXPOSED QUADRUPLE TUBE 15MM 6500" WHITE NEON ILLUMINATION. RETURNS & LETTER INTERIORS (FACE & RETURNS) PAINTED TO MATCH SILVER-MATTHEWS 41-342. LETTERS TO BE SURFACE MOUNTED TO ALUCOBOND PANELS.


SIGN PANE

S.F. NON-ILLUMINATED FABRICATED .090' ALUMINUM SIGN PANEL W/ 1 1/2' DP. RETURNS. FACE & RETURNS PAINTED TO MATCH DUPONT IMRON RED #4402. 3M SATIN ALUMINUM #7725-120 TINYL OVERLAY BORDER (\$78' WD.) & 3M #7725-10 WHITE VINYL OVERLAY COPY.

WEST ELEVATION

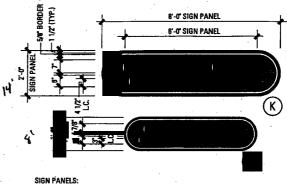
1/16" = 1'-0"





QUADRUPLE TUBE 15MM 6500° WHITE NEON ILLUMINATION. RETURNS & LETTER INTERIORS (FACE & RETURNS) PAINTED TO MATCH SILVER-MATTHEWS 41-342. LETTERS TO BE SURFACE MOUNTED TO ALUCDBOND PANELS (AS PER DETAIL).

3/8"- 1/2" ALUMINUM ALLTHREAD SELF-CONTAINED OPEN CHANNEL LETTER 14 GA. UNISTRUT STEEL -15MM NEON GLASS 1/8" PLATE-EDGE OF 8" SCJ X √200 HOUSING 14 GA STL STUD-RIGID CONDUIT IEDN GLASS STAND OF FLEXIBLE CONDUIT TRANSFORMER BDX **SCREW & ANCHOR** HI-VOLTAGE TRANSFORMER 4MM ALUCOBOND WALL J-BDX



S/F WALL SIGN PANELS

S/F NDN-ILLUMINATED FABRICATED .090" ALUMINUM SIGN PANEL W 1 1/2"
DP. RETURNS. FACE & RETURNS PAINTED TO MATCH DUPONT IMRON RED
#402. 3M SATIN ALUMINUM #7725-120 VINYL OVERLAY BORDER (\$78" WD.)
& 3M #7725-10 WHITE VINYL DVERLAY COPY (TYPICAL).

OPEN CHANNEL LETTER DETAIL

4MM ALUCDBDND

#10 STAINLESS

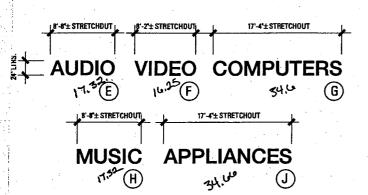
STEEL SCREWS

WALL

(TYP)

)PEN CHANNEL LETTERS ENLARGED LAYOUT

/16 =1'-0"



NEW SELF-CONTAINED INTERNALLY ILLUMINATED FABRICATED ALUMINUM CHANNEL LETTERS W/. 188" THK. WHITE. #7328 ACRYLIC PLASTIC FACES & 3/4" SILVER TRIMCAP EDGES. 15MM WHITE NEDN ILLUMINATION. 10' DP. RETURNS PAINTED TO MATCH SILVER MATTHEWS 41-342. LETTERS TO BE SURFACE MOUNTED TO ALUCOBOND PANELS (AS

ALUMINUM CHANNEL LETTERS ENLARGED LAYOUT

ALUMINUM CHANNEL LETTER DETAIL

SELF-CONTAINED ALUMINUM

15MM NEDN ILLUMINATION

FLEXIBLE WIRING CONDUIT 1/4" DIA. WEEP HOLE (TYP. EA. **ELEVATED NEDN GLASS STAND-OFF**

.188" THK. ACRYLIC PLASTIC SIGN

CHANNEL LETTER

TRANSFORMER B DX

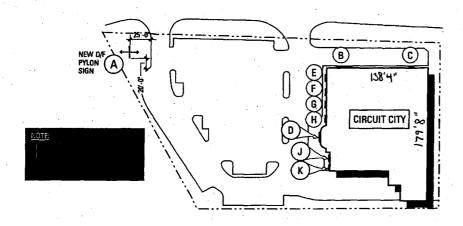
MASONRY WALL

.090" ALUMINUM PANEL W/ DIE-CUT VINYL COPY 050" FABRICATED ALUMINUM **BUILDING WALL**

SIGN PANEL DETAIL

NOT TO SCALE

FRONTAGE ROAD

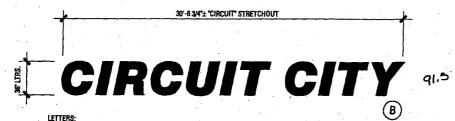


KEY	
A	NEW D/F INTERNALLY ILLUMINATED PYLON SIGN CABINE 8-3" X 14'-0" CABINET @ 40'-0" OVERALL HT. "CIRCUIT CITY
B	NEW SELF-CONTAINED INTERNALLY ILLUMINATED ALUM CHANNEL LETTERS. 36° LTRS. © 30° 6° 3/4°-0°± STRETCHOUT CITY.
<u> </u>	S/F NON-HLUMINATED FABRICATED ALUMINUM SIGN P/ 1'-5' X 6'-0' SIGN PANEL 'CIRCUIT CITY''CAR STEREO'
0	NEW SELF-CONTAINED INTERNALLY ILLUMINATED OPEN CHANNEL LETTERS. 36 LTRS. @ 16'-8'± STRETCHOUT "CIRCUIT CITY".
E	NEW SELF-CONTAINED INTERNALLY ILLUMINATED ALUW Channel Letters. 24' LTRs. X 8'-8'± "AUDIO" LTRs.
•	NEW SELF-CONTAINED INTERNALLY ILLUMINATED ALUW CHANNEL LETTERS. 24" LTRS. X 8'-2"± "VIOEO" LTRS.
(6)	NEW SELF-CONTAINED INTERNALLY ILLUMINATED ALUN CHANNEL LETTERS. 24" LTRS. X 17"-4"±"COMPUTERS" LTR
(#)	NEW SELF-CONTAINED INTERNALLY ILLUMINATED ALUN Channel Letters. 24" LTRS. X 8"-8"± "MUSIC" LTRS.
\odot	NEW SELF-CONTAINED INTERNALLY ILLUMINATED ALUM CHANNEL LETTERS. 24' X 17'-4'± "APPLIANCES" LTRS.
· (k)	S/F NON-ILLUMINATED FABRICATED ALUMINUM SIGN P. 2-0' X 8-0' SIGN PANEL "CIRCUIT CITY""CUSTOMER PIC

SITE PLAN NO SCALE



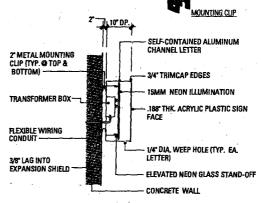
Jesusit City
Historical Copy A B 24 1/2 B 4 Community



SELE-CONTAINED INTERNALLY ILLUMINATED FABRICATED ALUMINUM CHANNEL LETTERS W/. 188 THK. RED #2793 ACRYLIC PLASTIC FACES. 8.34° SLVER TRIMCAS PEGES. 10° P. RETURNS PAINTED TO MATCH SILVER MATTHEWS 41-342-TSMM CLEAR RED NEON ILLUMINATION.

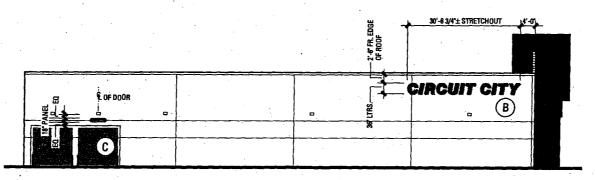
ALUMINUM CHANNEL LETTERS ENLARGED LAYOUT

3/16"=1"-0"



ALUMINUM CHANNEL LETTER DETAIL

1/2"=1'-0"




SIGN PANEL:

S/F NON-ILLUMINATED FABRICATED .090° ALUMINUM SIGN PANEL W 1 1/2° DP. RETURNS. FACE & RETURNS PAINTED TO MATCH DUPONT IMRON REO #4402. 3M SATIN ALUMINUM #7725-120 VINYL OVERLAY BORDER (5/8° WD.) & 3M #7725-10 WHITE VINYL DVERLAY COPY (TYPICAL).

NORTH ELEVATION

1/16" = 1'-0



14 14 3 = 115 50

NEW D/F PYLON SIGN

