

SIGN PERMIT





Community Development Department 250 North 5th Street Grand Junction, CO 81501 (970) 244-1430

Permit No.	
Date Submitted	11-13-02
FEE \$ 25.00	
	45-141-05-020
7000 Czl	

STREET ADDRESS 1059 North	LICE SOCIATES ADD	TRACTOR_ ENSE NO PRESS_ EPHONE NO		TH AUE.	
- -	uare Feet per Linear Foot	of Building F	acade		
Face Change Only (2,3 & 4):	ware Foot was Lincon Foot	e C Decildina I	la a a d'a		
	uare Feet per Linear Foot affic Lanes - 0.75 Square I	_			
• •	more Traffic Lanes - 1.5 S		*		
	Square Feet per each Linea	-	-		
[] Existing Externally or Internally Illuminat	ed - No Change in Electr	ical Service	[]N	on-Illuminated	
(1,2,4) Building Facade 100 Linear F (1-4) Street Frontage 100 Linear F	quare Feet Feet North Ave eet North Ave et Clearance to Grade	W3 FI	// T#. // T3		
(2,3,1) 1101gint to 10p of 51gin10	et eleurance te Grade				
Existing Signage/Type:			• FOR OFFICE	USE ONLY ●	7
	45 Sq. Ft.		• FOR OFFICE		
			• FOR OFFICE	use only • el: North Aue 200 sq. f	∃t.
Existing Signage/Type: F/S	45 Sq. Ft.	Signa _i Buildi	• FOR OFFICE	el: North Ave	1
Existing Signage/Type: F/S	45 Sq. Ft. 52, 5 Sq. Ft.	Signaş Buildi Free-S	FOR OFFICE ge Allowed on Parc	el: North AUE 200 Sq. I	Ft.
Existing Signage/Type: F/S F/W Total Existing:	45 Sq. Ft. 52. \$ Sq. Ft. Sq. Ft.	Signaş Buildi Free-S	FOR OFFICE ge Allowed on Parce ang	el: North AUE 200 Sq. I 150 Sq. I	Ft.
Existing Signage/Type: F/S F/W Total Existing: COMMENTS: NOTE: No sign may exceed 300 square in proposed and existing signage including type and locations. Roof signs shall be manufacted.	\$5 Sq. Ft. \$2. \$ Sq. Ft. Sq. Ft. 97. 5 Sq. Ft. feet. A separate sign poses, dimensions, lettering	Signay Buildi Free-S To	e Allowed on Parcing standing tal Allowed: uired for each signers, easor supports shall	el: North Ave. 200 Sq. I 150 Sq. I 200 Sq. I 200 Sq. I	Ft.



Sign Permit



Community Development Department 250 North 5th Street Grand Junction, CO 81501 (970) 244-1430

Permit No.		
Date Submitte	d <u>//-/3-02</u>	
FEE \$ 5.0	0	
Tax Schedule	2945-141-05-020	
Zone (-)		

BUSINESS NA	ME WHOLE LOTTA	LATTE	CONTRACTOR	SIGNS F	
	RESS 1059 Noa	TH AVE.	LICENSE NO.		
	WNER NORTH A	6	ADDRESS	950 NOR	7
OWNER ADD	.1	PETH AVE	TELEPHONE NO	256-	
[]1.	FLUSH WALL	2 Square Feet per Line	ar Foot of Building F	acade	
<u>Face Change C</u>	Only (2,3 & 4):				
[] 2.	ROOF	2 Square Feet per Line	ar Foot of Building F	acade	F
3 .	FREE-STANDING	2 Traffic Lanes - 0.75	Square Feet x Street I	Frontage	
		4 or more Traffic Lane	s - 1.5 Square Feet x	Street Frontage	
[] 4.	PROJECŢING	0.5 Square Feet per each	ch Linear Foot of Bui	lding Facade	•
Existing Ex	kternally or Internally Illui	minated - No Change in	n Electrical Service	[] N	on-Illuminated
` '	tht to Top of Sign 20	ear Feet Alearance to C	Grade Fee	● FOR OFFICE	USE ONLY ●
F/s	- JP-	45 S	q. Ft. Signag	e Allowed on Parc	
=/		52.5°			200 Sq. Ft.
- / W		ļ.		tanding	160 Sq. Ft.
Tota	al Existing:	97.5 s	q. Ft. To	al Allowed:	200 Sq. Ft.
COMMENTS	S•				
COMMENTAL	•				
			_		
	sign may exceed 300 squ	iare feet. A separate	sign permit is requ		gn. Attach a sketch of
	California di ancioni di contratti				
	existing signage including	g types, dimensions, l			
	existing signage including Roof signs shall be man	g types, dimensions, laufactured such that no	guy wires, braces	or supports shall	
		ing types, dimensions, landactured such that no $1/6/13/02$	guy wires, braces	or supports shall	be visible. ////4/02
	Roof signs shall be man	ing types, dimensions, landactured such that no $1/6/13/02$		or supports shall	be visible. ////4/02



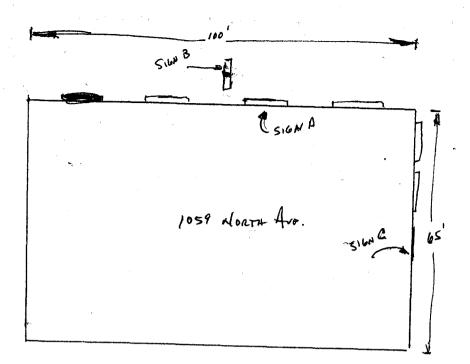
Sign Permit

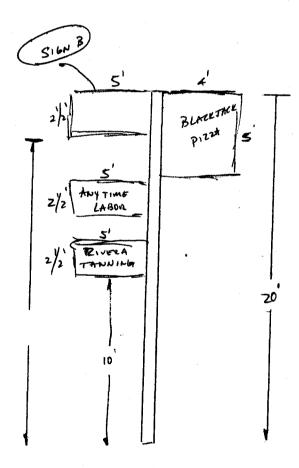



Community Development Department 250 North 5th Street Grand Junction, CO 81501 (970) 244-1430

Permit No.	
Date Submitted _	11-13-02
FEE \$ 5.00	
Tax Schedule 29	145-141-05-020
7000 (-1	

(9/ <i>0) 244</i> -14	30	Zone		
				-
BUSINESS NAME WHOLE LOT STREET ADDRESS 1059 NORTH AL PROPERTY OWNER NORTH AL OWNER ADDRESS 1059 NOR	H ALF I	LICENSE NO.	016NS + 1R CT 20209 58 0 NORTH > 256-1877	- Ave
1. FLUSH WALL	2 Square Feet per Linear F	oot of Building Facade	·	<i>A</i> . ,
Face Change Only (2,3 & 4):	-			
[] 2. ROOF	2 Square Feet per Linear F			
[] 3. FREE-STANDING	2 Traffic Lanes - 0.75 Squa		=	
I I A PROJECTING	4 or more Traffic Lanes - 1	-		•
[] 4. PROJECTING	0.5 Square Feet per each L	inear Poot of Building	racade	
[] Existing Externally or Internally Illu	uminated - No Change in Ele	ectrical Service	Non-Illum	ninated
(1,2,4) Building Facade <u>65</u> L (1-4) Street Frontage <u>135</u> Li	inear Feet 11 TH ST-	100 FT NOR	THE AUG	
(2,3,4) Height to Top of Sign/4'	Feet Clearance to Grad			
		e // Feet	OR OFFICE USE OF	NLY •
(2,3,4) Height to Top of Sign		e Feet		
(2,3,4) Height to Top of Sign	Feet Clearance to Grad	Feet Signage All	FOR OFFICE USE OF	h St
(2,3,4) Height to Top of Sign	Feet Clearance to Grad	Feet Signage All Building	owed on Parcel: 130	h St Sq. Ft.
(2,3,4) Height to Top of Sign	Feet Clearance to Grade Grade Feet Fe	Feet Signage All t. Building t. Free-Standi	owed on Parcel: 14	Sq. Ft.
Existing Signage/Type: 17+ Total Existing:	Feet Clearance to Grade G S Sq. F	Feet Signage All t. Building t. Free-Standi	owed on Parcel: 14	Sq. Ft.
Existing Signage/Type: (1) TH	Feet Clearance to Grade G S Sq. F	Feet Signage All t. Building t. Free-Standi	owed on Parcel: 14	Sq. Ft.
Existing Signage/Type: 17+ Total Existing:	Feet Clearance to Grade G S Sq. F	Feet Signage All t. Building t. Free-Standi	owed on Parcel: 14	Sq. Ft.
Existing Signage/Type: 17+ Total Existing:	Feet Clearance to Grade G S Sq. F	r permit is required ring, abutting street	owed on Parcel: 114 130 ng 101 llowed: 13	Sq. Ft. Sq. Ft. Sq. Ft. Sq. Ft. ach a sketch of property lines,
Existing Signage/Type: 17+ Existing Signage/Type: 17+ Total Existing: COMMENTS: NOTE: No sign may exceed 300 so proposed and existing signage including the signage includin	Feet Clearance to Grade G S Sq. F	r permit is required ring, abutting street	owed on Parcel: 114 130 ng 10/ llowed: /3 for each sign. Atts, alleys, easements, apports shall be visit	Sq. Ft. Sq. Ft. Sq. Ft. Sq. Ft. ach a sketch of property lines,







SILGN B

2/2

4

SIGN A

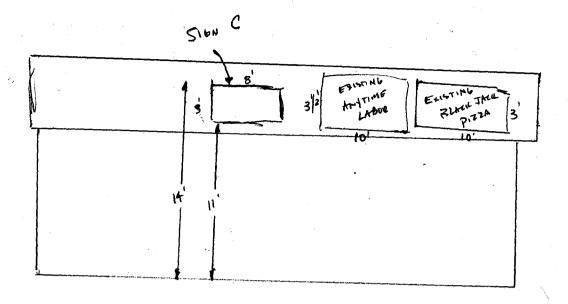
Whole Lotta Latté COFFEE SHOP

Par ing

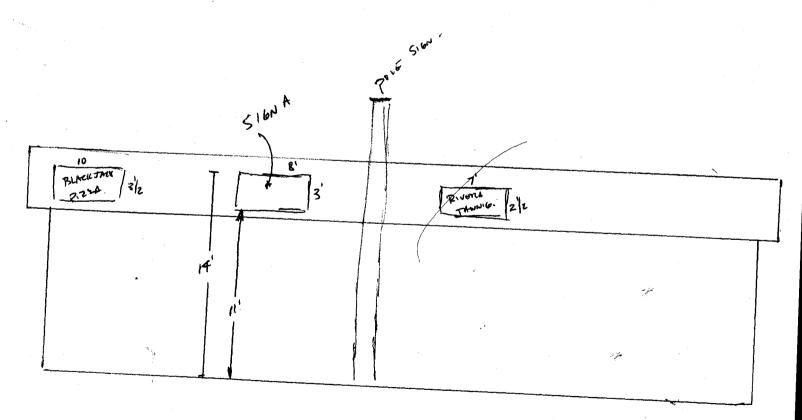
Rear

A

Whole Lotta Latte COFFEE SHOP



11 TH ST. ELEVATION 1059 NORTH AVE.



NORTH AVE ELEVATION KOSA NORTH AVE