¢,e	\wedge					
SIGN CLE		Clearance No. Date Submitted /0-28-02				
Community Developmen	t Department	Fee \$ 25.00				
250 North 5 th Street Grand Junction CO 815	501	Zone <u>C-2</u>				
(970) 244-1430						
TAX SCHEDULE <u>2945-091-7</u> BUSINESS NAME <u>SALLEY BET</u> STREET ADDRESS <u>2464</u> (HW PROPERTY OWNER <u>SALLEY BET</u> OWNER ADDRESS <u>SAME</u> [] 1. FLUSH WALL [] 2. ROOF [] 3. FREE-STANDING	4ury Surny LICENS 19 6 + 5D ADDRE 3A CENTEL TELEPH CONTA 2 Square Feet per Linear Foot of I 2 Square Feet per Linear Foot of I 2 Square Feet per Linear Foot of I 2 Traffic Lanes - 0.75 4 or more Traffic Lanes - 1.5	Building Facade t x Street Frontage are Feet x Street Frontage				
[]4. PROJECTING[]5. OFF-PREMISE	0.5 Square Feet per each Linear F See #3 Spacing Requirements; No	t > 300 Square Feet or < 15 Square Feet				
[] Externally Illuminated	[] Internally Illuminated	[] Non-Illuminated				
(1 - 5) Area of Proposed Sign: Image: Square Feet (1,2,4) Building Façade: Image: Feet (1 - 4) Street Frontage: Image: Feet (2 - 5) Height to Top of Sign: Feet (5) Distance from all Existing Off-Premise Signs within 600 Feet: Feet						
EXISTING SIGNAGE/TYPE: FUSH WAN (1) SHO		• FOR OFFICE USE ONLY • Signage Allowed on Parcel: A - Shop				
	Sq. Ft.	Building Sq. Ft.				
	Sq. Ft.	Free-Standing Sq. Ft.				
Total Ex	sisting: <u>21</u> Sq. Ft.	Total Allowed: 105 Sq. Ft.				
COMMENTS: Anly 42 \$ of Dignage Fill left for A-shops						
proposed and existing signage including typ	es, dimensions and lettering. Attach perty lines, distances from existing	required for each sign. Attach a sketch, to scale, of a plot plan, to scale, showing: abutting streets, alleys, buildings to proposed signs and required setbacks. \underline{A} DREQUIRED.				
I hereby attest that the information on this form and the attached sketches are true and accurate.						

I hereby attest that the information on this f	form and the attached s	sketches are true and accurate.	1 1
in vh			
I had Man	10/29/112	1 Land Shillion	10/29/07
		<u> </u>	10 ATOL
Applicant's Signature	Date /	Community Development Approval	Date
Appheune o orginature	/		
	/		

(White: Community Development)

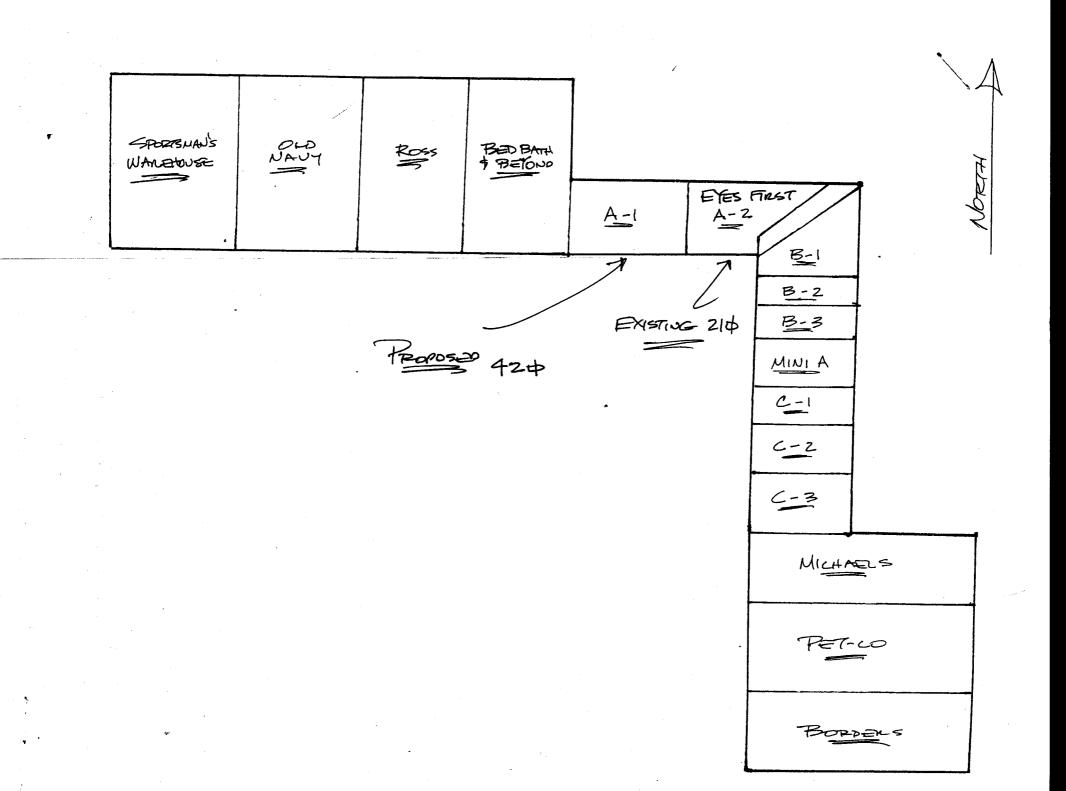
.


.

(Canary: Applicant)

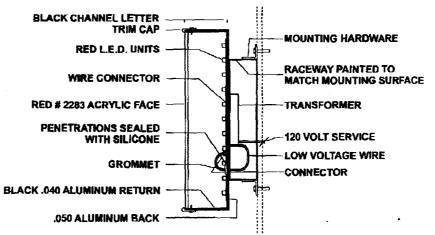
(Pink: Building Dept)

(Goldenrod: Code Enforcement)





TYPICAL L.E.D. RACEWAY MOUNT CHANNEL LETTER SECTION DETAIL



STORE 2950 GRAND JUNCTION. CO

PROJECT	CITY	SALESREP.	SCALE	CUSTOMER APPROVAL	THIS DRAWING IS THE PROPERTY OF. Action Plus Sign Comdany	ACTION
ADDRESS	STATE	DATE	DRAWN BY	DATE	6935 14614 Steet Apple Valley, MN 55124 612.891.4444 • 612.891.4433 Fax	SIGN COMPANY