

# SIGN PERMIT



Community Development Department 250 North 5th Street Grand Junction, CO 81501 (970) 244-1430

Permit No.	
Date Submitted _	4-28-03
FEE \$ 5.00	
Tax Schedule 29	15-242-12-030
7000 T-1	

BUSINESS NAME Boise		CONTRACTOR 4	estern Meon	8:90 CC
STREET ADDRESS 615 S 157	4 51	LICENSE NO. 2	030815	
PROPERTY OWNER Bosse Pase	ade COLY	ADDRESS 3/	030815 183 Hall Ave	Grand Tot
OWNER ADDRESS PO ROX 50		TELEPHONE NO	523 4045	
83728				
[ ] 1. FLUSH WALL	2 Square Feet per Line	ar Foot of Building Fac	ade	
Face Change Only (2,3 & 4):	•			
[ ] 2. ROOF	2 Square Feet per Line	ar Foot of Building Fac	ade	
3. FREE-STANDING	2 Traffic Lanes - 0.75	Square Feet x Street Fre	ontage	
	4 or more Traffic Lane	es - 1.5 Square Feet x St	reet Frontage	
[ ] 4. PROJECTING	0.5 Square Feet per ea	ch Linear Foot of Build	ng Facade	
[ ] Existing Externally or Internally Illu	uminated - No Change in	n Electrical Service	Non-Illum	inated
(1 - 4) Area of Proposed Sign 32 (1,2,4) Building Facade 202 Li (1 - 4) Street Frontage 202 Li (2,3,4) Height to Top of Sign 8	inear Feet	Grade <u> </u>		
Existing Signage/Type:			FOR OFFICE USE ON	VLY •
Banner	S	q. Ft. Signage	Allowed on Parcel: 5	15th St
FW metal Sign	g S	q. Ft. Building	340	4 30 <b>8</b> q. Ft.
	S	q. Ft. Free-Star	nding /5	Sq. Ft.
Total Existing:	S	q. Ft. Total	Allowed:	4 300 Ft.
COMMENTS: ReMove of South Pole  NOTE: No sign may exceed 300 so	quare feet. A separate	sign permit is requir	red for each sign. Atta	ach a sketch of
proposed and existing signage includi and locations. Roof signs shall be ma				
Kay Ide Depare	<u>4/28/03</u> Date C	Community Developm	' CADA .	4/28/03
Koy Jus Dulane Applicant's Signature	Date C	community Developn	ient Approval	Date
(White: Community Development)		Applicant)		Enforcement)



# SIGN PERMIT

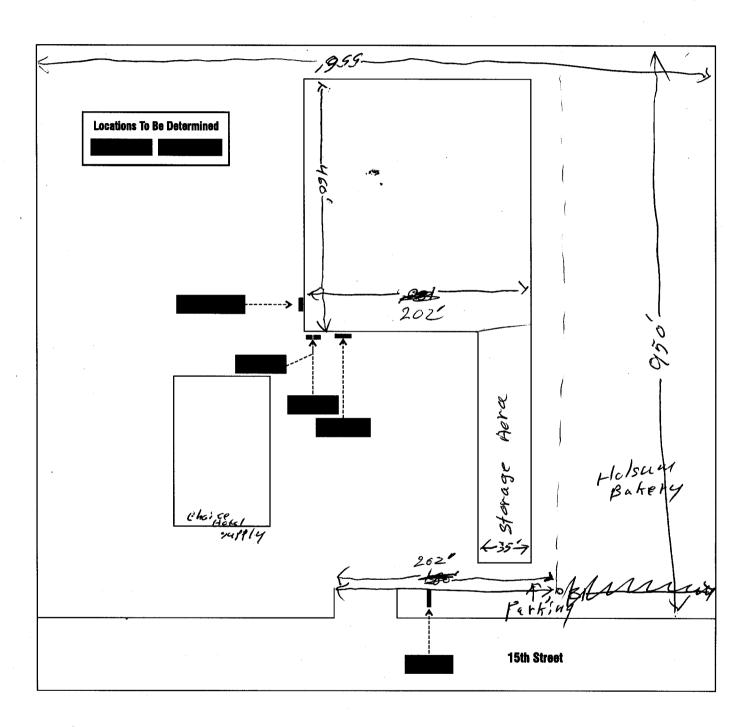
Community Development Department 250 North 5th Street Grand Junction, CO 81501 (970) 244-1430

Permit No.	
Date Submitted	4-28-03
FEE \$ 25.0	0
Tax Schedule 27	45-242-12-030
Zone <u><b>T-2</b></u>	

BUSINESS NAME BOFS e		CONTRACTOR Western neon sign Co		
TREET ADDRESS (15 8 15 Th st	<u>:</u>	LICENSE NO. 2030815		
OPERTY OWNER Boise Cascale Corp		LICENSE NO. 2030815  ADDRESS 3/83 Hall 4 ve Gland Jet  TELEPHONE NO. 042		
OWNER ADDRESS <u>PO Box 50 Bo</u> 83728	ise Idaho	TELEPHONE NO. 513 40	45	
[ ] 1. FLUSH WALL 2	Square Feet per Linear F	oot of Building Facade		
Face Change Only (2,3 & 4):	•			
[ ] <b>2</b> . <b>ROOF</b> 2	2 Square Feet per Linear Foot of Building Facade			
[ ] <b>3. FREE-STANDING</b> 2	2 Traffic Lanes - 0.75 Square Feet x Street Frontage			
4	4 or more Traffic Lanes - 1.5 Square Feet x Street Frontage			
[ ] <b>4. PROJECTING</b> 0.	5 Square Feet per each L	inear Foot of Building Facade		
	•			
] Existing Externally or Internally Illumin	nated - No Change in El	ectrical Service	Non-Illuminated	
	Feet Clearance to Grad	e <u>5</u> Feet		
· · · · · · · · · · · · · · · · · · ·		• FOR OFFIC	CE USE ONLY	
2,3,4) Height to Top of Sign <b>8'</b> Existing Signage/Type:  5 Sign		● FOR OFFIC	arcel: 5 15th St	
2,3,4) Height to Top of Sign <b>8'</b>	Feet Clearance to Grad	t. Signage Allowed on Pa		
2,3,4) Height to Top of Sign <b>8'</b> Existing Signage/Type:  5 Sign	Feet Clearance to Grad	t. Signage Allowed on Pa	arcel: 5 15th St	
2,3,4) Height to Top of Sign <b>8'</b> Existing Signage/Type:  5 Sign	Feet Clearance to Grad  32 Sq. F  32 Sq. F	t. Signage Allowed on Patt. Building t. Free-Standing	15th 5th 5th 5th 5th 300sq. Ft.	
Existing Signage/Type:  **Existing Signage/Type:**  **Total Existing:**  **Existing Signage/Type:**  **Existing Si	Feet Clearance to Grad  32 Sq. F  32 Sq. F  Sq. F	t. Signage Allowed on Patt. Building t. Free-Standing	15th 5th 5th 5th 5th 300sq. Ft.	
2,3,4) Height to Top of Sign 8'  Existing Signage/Type:  5 Sign  Banner 4'x8'	Feet Clearance to Grad  32 Sq. F  32 Sq. F  Sq. F	t. Signage Allowed on Patt. Building t. Free-Standing	15th 5th 5th 5th 5th 300sq. Ft.	
Existing Signage/Type:  **Existing Signage/Type:**  **Total Existing:**  **Existing Signage/Type:**  **Existing Si	Feet Clearance to Grad  32 Sq. F  32 Sq. F  Sq. F	t. Signage Allowed on Patt. Building t. Free-Standing	15th 5th 5th 5th 5th 300sq. Ft.	
Existing Signage/Type:  **Existing Signage/Type:**  **Exis	Sq. F  32 Sq. F  32 Sq. F  34 Sq. F  44 Sq. F	t. Signage Allowed on Patt. Building t. Free-Standing t. Total Allowed:	151 Sq. Ft.  404 300sq. Ft.  151 Sq. Ft.	
Existing Signage/Type:  Existing Signage/Type:  Existing Signage/Type:  Existing Signage/Type:  From Sign  Banner 4'x8'  Total Existing:  COMMENTS:  NOTE: No sign may exceed 300 square	Feet Clearance to Grad  32 Sq. F  32 Sq. F  Sq. F  64 Sq. F	t. Signage Allowed on Patt. Building t. Free-Standing t. Total Allowed:	sign. Attach a sketch of	
Existing Signage/Type:  S. Sign  Banner 4'X8'  Total Existing:  NOTE: No sign may exceed 300 square proposed and existing signage including to	Sq. F  32 Sq. F  32 Sq. F  32 Sq. F  Sq. F  84 Sq. F  64 Sq. F	t. Signage Allowed on Patt. Building tt. Free-Standing tt. Total Allowed:	sign. Attach a sketch of easements, property lines	
Existing Signage/Type:  Existing Signage/Type:  Existing Signage/Type:  Existing Signage/Type:  Existing Signage/Type:  Existing Signage/Type:  For Sign  Banner  H'X8'  Total Existing:  NOTE: No sign may exceed 300 square proposed and existing signage including the and locations. Roof signs shall be manufactory.	Sq. F  32 Sq. F  32 Sq. F  32 Sq. F  34 Sq. F  Sq. F  Sq. F  44 Sq. F  e feet. A separate sign sign sign sign sign sign sign sign	b. Signage Allowed on Part.  Building  Total Allowed:  Total Allowed:  Total streets, alleys, on parting, abutting streets, alleys, on parting streets, alleys, alleys, alleys, alleys, alleys, al	sign. Attach a sketch of assements, property lines all be visible.	
Existing Signage/Type:  **Existing Signage/Type:**  **Total Existing:**  **Existing Signage/Type:**  **Existing Si	Sq. F  32 Sq. F  32 Sq. F  32 Sq. F  34 Sq. F  Sq. F  Sq. F  44 Sq. F  e feet. A separate sign sign sign sign sign sign sign sign	t. Signage Allowed on Patt. Building tt. Free-Standing tt. Total Allowed:	sign. Attach a sketch of assements, property lines, all be visible.	







**EXTERIOR SITE PLAN** 



615 South 15th Street Grand Junction, Colorado E2000197







**Existing - Remove existing structure** 

**Proposed Signage** B-32-EFS-DF

\*P-1


STANDARD BOISE COLORS



615 South 15th Street Grand Junction, Colorado E2000197







### **Existing - Remove existing structure**


STANDARD BOISE COLORS

ROSE GREEN
PANT - PAGS AND GREEN
VINY - PAGS AND GREEN
BOISE ORANGE
PAINT - PAGS - TAK ORANGE
VINYL - WGA LIGHT ORANGE

## Proposed Signage

B-32-EFS-DF \*P-1


8'-0 " -



B-32-EFS 32 S.F. (4' x 8'@8' O.A.H.) Install New Standard D/F Sign Structure. \*P-1








**Existing - No change to existing banner** \*E-2








Existing - No change to existing sign \*E-3







Existing - No change to existing sign \*E-4



615 South 15th Street Grand Junction, Colorado E2000197





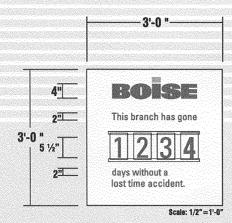


#### **Existing**



## **Proposed Signage**

Custom Flat Panel Wall Sign \*P-5



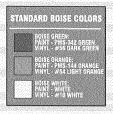
Custom Safety Days Wall Sign 9 S.F. (36" x 36")
Install new custom layout wall sign.
Sign utilizes zip change track & letters.
\*P-5




615 South 15th Street Grand Junction, Colorado E2000197



INSTALL LOCATION PHOTOS UNAVAILABLE. EXACT INSTALL LOCATIONS ARE T.B.D. BY BOISE. BOISE ARE TO INSTALL SIGNS.





B-18-EIWS-F(D) 2.25 S.F. (18" x 18")

(3) Three signs required. Boise To Install Signs.

\*P-6

\*P-7

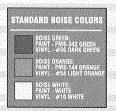
\*P-8

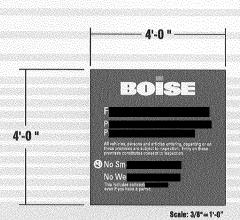


615 South 15th Street Grand Junction, Colorado E2000197



INSTALL LOCATION PHOTOS UNAVAILABLE. EXACT INSTALL LOCATION IS T.B.D. BY BOISE. BOISE ARE TO INSTALL SIGN.





B-48-EDWS-W 16 S.F. (48" X 48")
Exact install location to be determined by Boise.
Boise to install sign.
\*P-9