

Sign Clearance

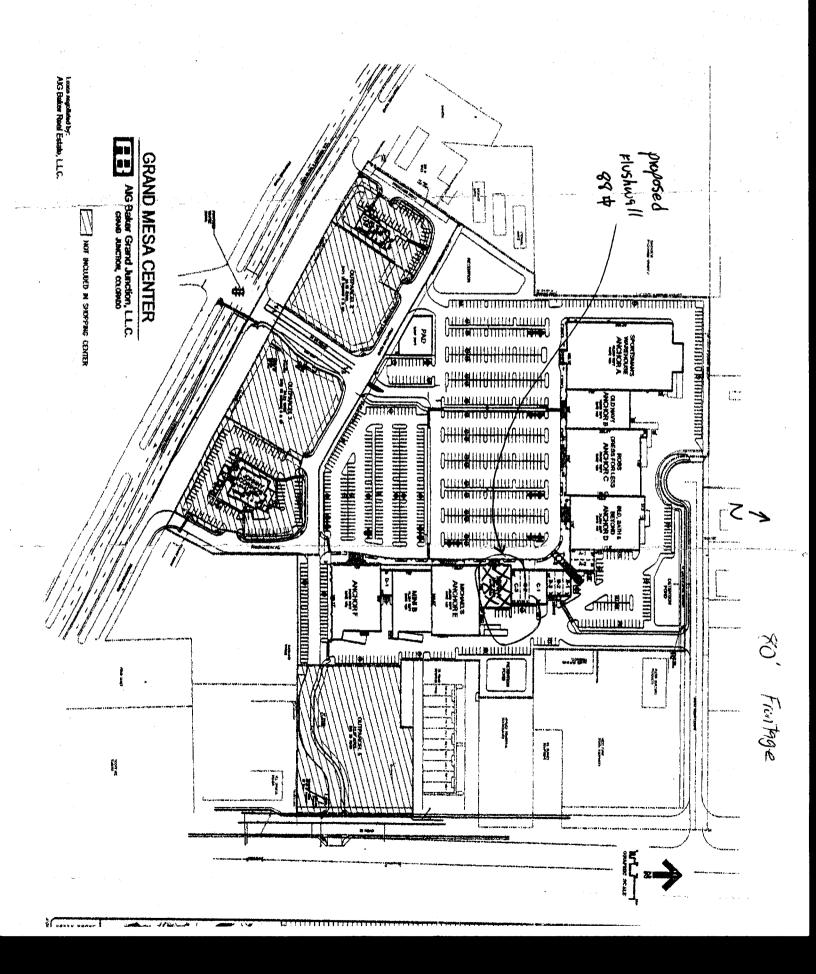
Clearance No. $\frac{1000}{1000}$ Date Submitted $\frac{12/31}{02}$ Fee \$ $\frac{25.00}{2000}$ Zone $\frac{25.00}{2000}$

Community Development Department 250 North 5th Street Grand Junction CO 81501 (970) 244-1430

TAX SCHEDULE 2945-091-21-001 BUSINESS NAME VITAMIN COTTAGE STREET ADDRESS 2464 Hwy 6 550 # 12 PROPERTY OWNER Kemper Sley OWNER ADDRESS	CONTRACTOR Buds Signs LICENSE NO. 2020157 ADDRESS 1055 ute TELEPHONE NO. 245-7700 CONTACT PERSON Enic
1. FLUSH WALL 2 Square Feet per Linear Foot of Building Facade 2 Square Feet per Linear Foot of Building Facade 2 Square Feet per Linear Foot of Building Facade 2 Traffic Lanes - 0.75 Square Feet x Street Frontage 4 or more Traffic Lanes - 1.5 Square Feet x Street Frontage 0.5 Square Feet per each Linear Foot of Building Facade 0.5 Square Feet per each Linear Foot of Building Facade See #3 Spacing Requirements; Not > 300 Square Feet or < 15 Square Feet	
[] Externally Illuminated [] Non-Illuminated (1 - 5) Area of Proposed Sign: 89 Square Feet (1,2,4) Building Façade: Linear Feet (1 - 4) Street Frontage: Linear Feet (2 - 5) Height to Top of Sign: 15 Feet	
EXISTING SIGNAGE/TYPE: Total Existing:	Sq. Ft. Sq. Ft. Building 140 Sq. Ft. Sq. Ft. Free-Standing Sq. Ft. Sq. Ft. Total Allowed: 140 Sq. Ft.
comments: Mini A allowed 140 pt of 7W signage	
NOTE: No sign may exceed 300 square feet. A separate sign clearance is required for each sign. Attach a sketch, to scale, of proposed and existing signage including types, dimensions and lettering. Attach a plot plan, to scale, showing: abutting streets, alleys, easements, driveways, encroachments, property lines, distances from existing buildings to proposed signs and required setbacks. A SEPARATE PERMIT FROM THE BUILDING DEPARTMENT IS ALSO REQUIRED. I hereby attest that the information on this form and the attached sketches are true and accurate.	
Applicant's Signature Date (White: Community Development) (Canary: Application of the Community Development)	Community Development Approval Date (Pink: Building Dept) (Goldenrod: Code Enforcement)

EXHIBIT A

DIAGRAM OF THE SHOPPING CENTER AND LOCATION OF THE PREMISES



AMERICAN SIGNS (303)932-8477

SPECIFICATIONS

Custom manufacture 24 GA paint grip sheet metalletters

Neon: Single stroke 15 mm red in letters

Faces: 3/16" orange plex in letters

Sidewalls: Dark Bronze

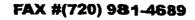
Trimcap: 1" gold jewelite


Letters are to be installed on raceway painted to match building facia

22'

J. VITAMIN COTTAGE 2" NATURAL GROCERS 18"

88 square feet





88 square feet FAX #(720) 981-4689