

(White: Community Development)

## $S_{\text{IGN}}$ $P_{\text{ERMIT}}$





Community Development Department 250 North 5th Street Grand Junction, CO 81501 (970) 244-1430

| Permit No.                   |
|------------------------------|
| Date Submitted 8/31/04       |
| FEE \$ <u>25.00</u>          |
| Tax Schedule 2945-143-17-015 |
| 7.0ne B-2                    |

(Pink: Code Enforcement)

| BUSINESS NAME Vatura A STREET ADDRESS 536 Mail PROPERTY OWNER OWNER ADDRESS   | n Suite D   | CONTRACTOR Bud's Signs LICENSE NO. 204062 ADDRESS 1055 Ute TELEPHONE NO. 245-7700          |
|---|---|--|
| [] 1. FLUSH WALL  | 2 Square Feet per Linear F  | oot of Building Facade   |
| Face Change Only (2,3 & 4):  [ ] 2. ROOF  [ ] 3. FREE-STANDING  A PROJECTING  [ ] Existing Externally or Internally III                                     | 0.5 Square Feet per each L  | nre Feet x Street Frontage  .5 Square Feet x Street Frontage inear Foot of Building Facade |
| (1 - 4)       Area of Proposed Sign       4.6         (1,2,4)       Building Facade       25       1         (1 - 4)       Street Frontage       25       L | Square Feet Linear Feet inear Feet  |  |
| (2,3,4) Height to Top of Sign <u>9'-6</u>   | Feet Clearance to Grade   |  |
| Existing Signage/Type:  |   | ● FOR OFFICE USE ONLY ●  |
|   | Feet Clearance to Grade  24 Sq. Fe  6 Sq. Fe  Sq. Fe                                      | FOR OFFICE USE ONLY ●  Signage Allowed on Parcel:  Building Sq. Ft.                        |
| Existing Signage/Type:  Flush Wall  | 24 Sq. F  | Signage Allowed on Parcel:  Building Sq. Ft.  Free Standing Sq. Ft.                        |
| Existing Signage/Type:    Flush Wall  | 24 Sq. Fi  30 Sq. Fi  30 Sq. Fi  quare feet. A separate signing types, dimensions, letter | Signage Allowed on Parcel:  Building Sq. Ft.  Free Standing Sq. Ft.                        |

(Canary: Applicant)



## $S_{\text{IGN}} \, P_{\text{ERMIT}}$



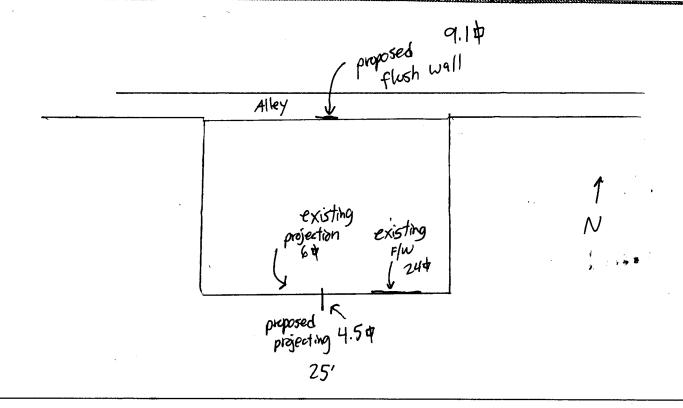
Community Development Department 250 North 5th Street Grand Junction, CO 81501 (970) 244-1430

| Permit N | o              |    |     | 4         |
|----------|----------------|----|-----|-----------|
| Date Su  | bmitted _      | 8  | 31  | 04        |
| FEE \$_  | 5.00           | •  |     |           |
| Tax Sche | dule <u>29</u> | 45 | -10 | 43-17-015 |
| Zone     | 13-            | 2  |     |           |


| (970) 244-1430   |   | Zone  |                         |  |  |
|--|---|---|-------------------------|--|--|
| BUSINESS NAME Natural Att<br>STREET ADDRESS 530 Main<br>PROPERTY OWNER<br>OWNER ADDRESS  | Suite D L   | CONTRACTOR BUS Signs LICENSE NO. 2040162 ADDRESS 1055 UTC TELEPHONE NO. 245-7700    |                         |  |  |
| Face Change Only (2,3 & 4):  [ ] 2. ROOF [ ] 3. FREE-STANDING  | 2 Square Feet per Linear Fo<br>2 Square Feet per Linear Fo<br>2 Traffic Lanes - 0.75 Square | oot of Building Facade<br>re Feet x Street Frontage                                 |                         |  |  |
|  | 0.5 Square Feet per each Li   | 5 Square Feet x Street Frontage near Foot of Building Facade   Ctrical Service Non- | []luminated             |  |  |
| (1-4) Area of Proposed Sign 9.1 (1,2,4) Building Facade 25 Line (1-4) Street Frontage 25 Line (2,3,4) Height to Top of Sign 15 | ear Feet<br>ar Feet   |   |                         |  |  |
| Existing Signage/Type:   |   |   | ● FOR OFFICE USE ONLY ● |  |  |
| Flush Wall   | 24 Sq. Ft.  | <u> </u>  |                         |  |  |
| projecting   | 6 Sq. Ft.   | Building  | 50 Sq. Ft.              |  |  |
| projecting (A)  Total Existing:  | 9.5 Sq. Ft.   | Free-Standing  Total Allowed:   | 50 Sq. Ft.              |  |  |
| COMMENTS:  |   |   |                         |  |  |
| NOTE: No sign may exceed 300 squa proposed and existing signage including and locations. Roof signs shall be manual.           | types, dimensions, lettering  | ng, abutting streets, alleys, easeme  | nts, property lines,    |  |  |
| Applicant's Signature  | Date Commi  | unity Development Approval  | Date                    |  |  |
| (White: Community Development)   | (Canary: Applie   | cant) (Pink: C  | ode Enforcement)        |  |  |



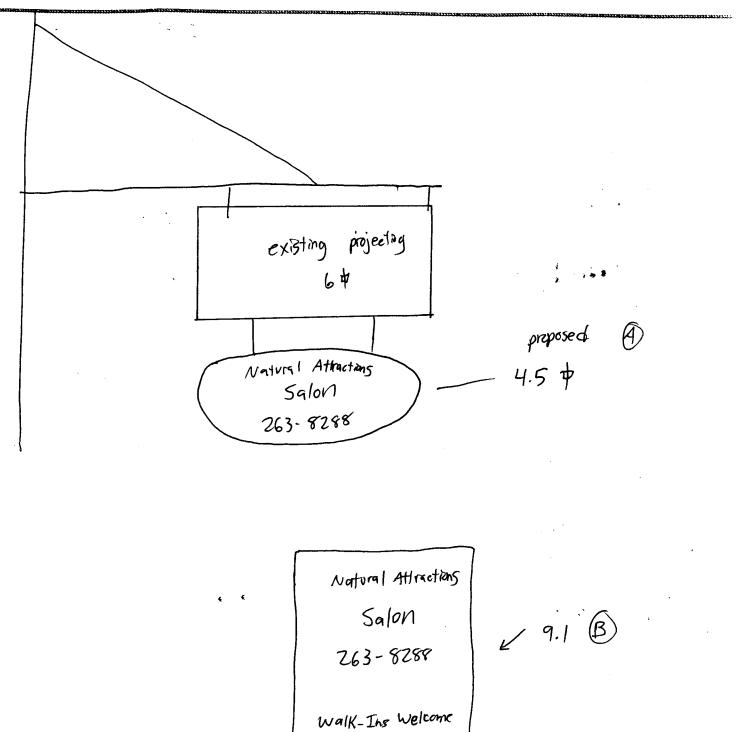
## We Do Signs RIGHT!



Main



## We Do Signs RIGHT!



1055 Ute Avenue - Grand Junction, Colorado 81501 - 970-245-7700