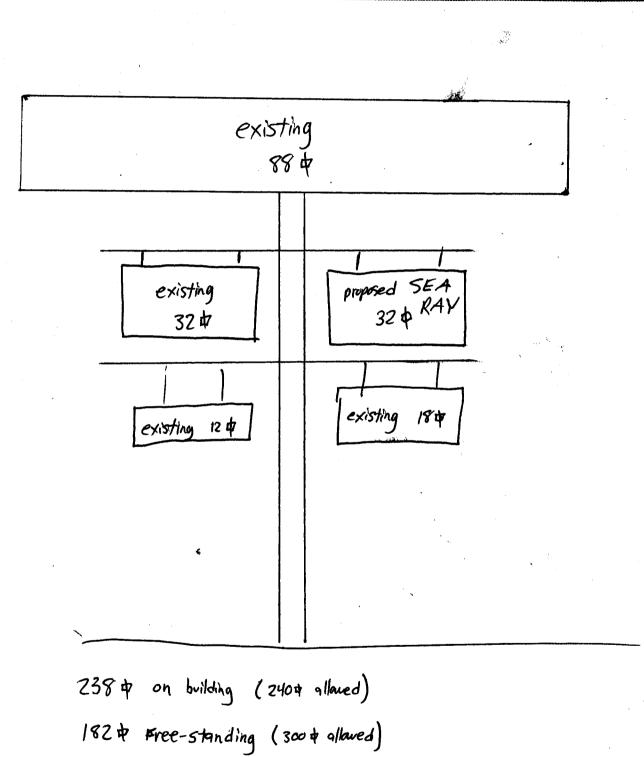
	on CO 81501	Caller R.	0	Clearance No. Date Submitted $/-$ Fee \$ $\pounds 5 00$ Zone $/-2$	28 - 04	<u></u>
22 - 001TAX SCHEDULE2945 - 094 - 00 - 159BUSINESS NAMESundanceSTREET ADDRESS2490PROPERTY OWNER000000000000000000000000000000000			CONTRACTOR <u>Bud's Signs</u> LICENSE NO. <u>2030/06</u> ADDRESS <u>1055 Je</u> TELEPHONE NO. <u>245-7700</u> CONTACT PERSON <u>Eric</u>			
<ul> <li>[] 1. FLUSH WALL</li> <li>[] 2. ROOF</li> <li>[] 3. FREE-STANDING</li> <li>[] 4. PROJECTING</li> <li>[] 5. OFF-PREMISE</li> </ul>	2 Square F 2 Traffic I 4 or more 0.5 Square	Feet per Line Lanes - 0.75 Traffic Lane e Feet per ea	ar Foot of E Square Feet es - 1.5 Squa ch Linear Fo	Building Facade Building Facade x Street Frontage are Feet x Street Frontage oot of Building Facade > 300 Square Feet or < 1	5 Square Feet	
(1,2,4)Building Façade:(1 - 4)Street Frontage:	gn: <u>32</u> Square <u>120</u> Linear Feet <u>312</u> Linear Feet			· · · · ·	-Illuminated	
(2 - 5) Height to Top of Sign	n: <u>15</u> Feet	Clear	ance to Gra	de: <u>11</u> Feet		
(5) Distance from all Existence	n:/ 5 Feet isting Off-Premise Sigr	ns within 600	• Feet:	Feet		•
(5) Distance from all Ex EXISTING SIGNAGE/TYPE: Free-standing		150	Sq. Ft.	Feet " • FOR OFFIC Signage Allowed on Par	cel:	
(5) Distance from all Existence		150 54	• Feet:	Feet	cel: 240	• _ Sq. _ Sq.
(5) Distance from all Ex EXISTING SIGNAGE/TYPE: Free-standing Flush Wall (awning)		150 54 184 269	Sq. Ft. Sq. Ft.	Feet " • FOR OFFIC Signage Allowed on Par Building	cel: 240	_ Sq.
<ul> <li>(5) Distance from all Existing SIGNAGE/TYPE:</li> <li>Free-standing</li> <li>Flush Wall (awning)</li> <li>Flush Wall (mural)</li> </ul> COMMENTS: adding NOTE: No sign may exceed 3 proposed and existing signage imposed and existing simposed and existing signage imposed an	isting Off-Premise Sign  Total Existing: <u>H' × 8' Sign</u> <u>Anage alliu</u> 300 square feet. A sep cluding types, dimensic	ns within $600$ 150 $54$ $184$ $388$ $58$ $200$ $184$ $388$ $54$ $54$ $54$ $54$ $54$ $54$ $54$ $54$	Sq. Ft. Sq. Ft. Sq. Ft. Sq. Ft. Sq. Ft. Pristing	Feet <i>"• FOR OFFIC</i> Signage Allowed on Par Building Free-Standing Total Allowed: <i>free-standing</i> tequired for each sign. Atta a plot plan, to scale, showin	cel: <u>240</u> <u>4/L8</u> <u>4/L8</u> 5.jgh. ach a sketch, t g: abutting stre	_ Sq. _ Sq. _ Sq. _ Sq. 
<ul> <li>(5) Distance from all Existing SIGNAGE/TYPE:</li> <li>EXISTING SIGNAGE/TYPE:</li> <li>Free-standing</li> <li>Flush Wall (awning)</li> <li>Flush Wall (mural)</li> <li>COMMENTS: adding</li> <li>More Standing</li> <li>NOTE: No sign may exceed 3</li> </ul>	isting Off-Premise Sign Total Existing: <u>4' × 8' Sign</u> <i>And Linu</i> 300 square feet. A sep cluding types, dimension ments, property lines,	ns within 600 150 $54$ $184$ $388$ $200$ $388$ $200$ $20$	Sq. Ft. Sq. Ft. Sq. Ft. Sq. Ft. Sq. Ft. Pristing learance is f ing. Attach om existing	Feet <i>" For offic</i> Signage Allowed on Par Building Free-Standing Total Allowed: <u>Free-Standing</u> total Allowed: Total Allowed: Total Allowed: <i>Total Allowed</i> : <i>Total Allowed</i> : <i>Tota</i>	cel: <u>240</u> <u>4/L8</u> <u>4/L8</u> 5.jgh. ach a sketch, t g: abutting stre	_ Sq. _ Sq. _ Sq. _ Sq. _ o scale rets, al
<ul> <li>(5) Distance from all Existing SIGNAGE/TYPE:</li> <li>Free-standing</li> <li>Flush Wall (awning)</li> <li>Flush Wall (mural)</li> </ul> COMMENTS: adding COMMENTS: adding NOTE: No sign may exceed 3 proposed and existing signage in easements, driveways, encroach	isting Off-Premise Sign Total Existing:	ns within $600$ 150 $54$ $184$ $388$ $200$ $388$ $200$ $54$ $388$ $54$ $54$ $54$ $54$ $54$ $54$ $54$ $54$	Sq. Ft. Sq. Ft. Sq. Ft. Sq. Ft. Sq. Ft. Pristing learance is f ing. Attach om existing T IS ALSO etches are u	Feet <i>"• FOR OFFIC</i> Signage Allowed on Par Building Free-Standing Total Allowed: <i>Free-Standing</i> required for each sign. Atta a plot plan, to scale, showin buildings to proposed signs a <b>REQUIRED</b> .	cel: <u>240</u> <u>4/28</u> <u>4/28</u> <u>5.94</u> . ach a sketch, the g: abutting strees and required set <u>1-3</u>	_ Sq. _ Sq. _ Sq. _ Sq. 

r



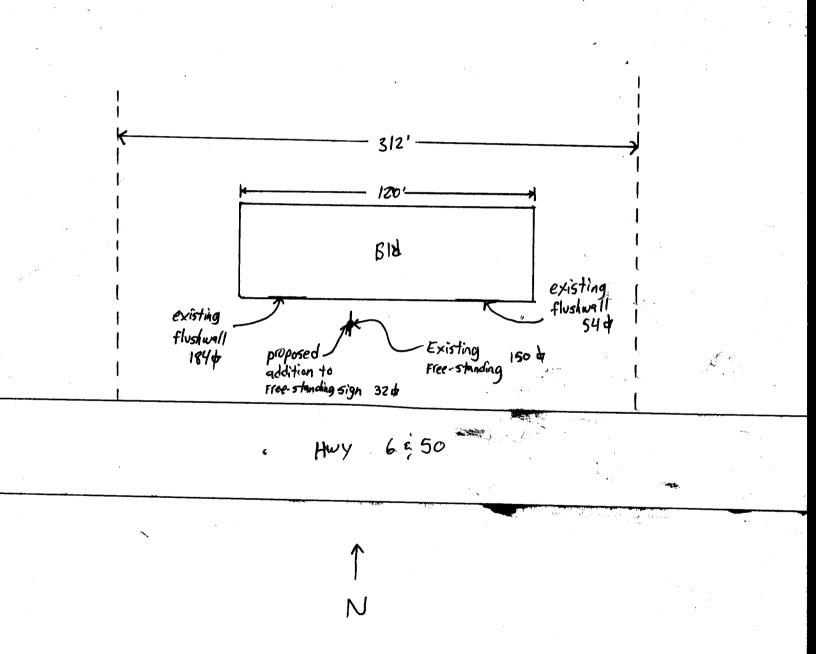
We Do Signs <u>RIGHT!</u>



1055 Ute Avenue · Grand Junction, Colorado 81501 · 970-245-7700

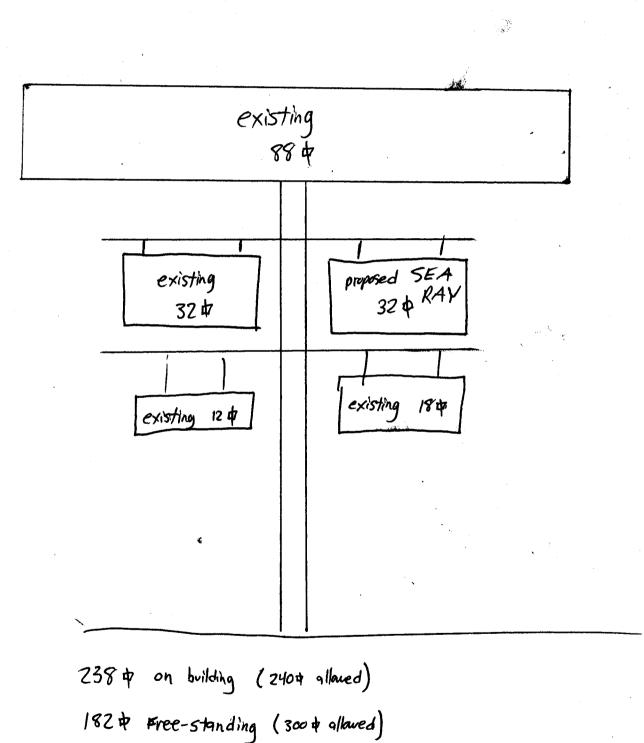


## We Do Signs <u>RIGHT!</u>





## We Do Signs <u>RIGHT</u>!



1055 Ute Avenue · Grand Junction, Colorado 81501 · 970-245-7700