

S_{IGN} Permit





Community Development Department 250 North 5th Street

Permit No	
Date Submitte	
FEE \$	5.00
Tax Schedule	2945-153-05-002
7 0-	

	(970) 244-14	30	Zone <u>C-l</u>				
BUSINESS NAME _		Co	ONTRACTOR Platinum	n Sign			
PROPERTY OWNER Albertsons			CONTRACTOR Platinum Sign LICENSE NO. 2040850 ADDRESS 2916 I-708				
OWNER ADDRESS	Sanc	TE	ELEPHONE NO. 248-147	7 Mile			
Face Change Only (2	USH WALL 2,3 & 4):	2 Square Feet per Linear Foo	ot of Building Facade				
[] 2. RO	OF	2 Square Feet per Linear Foo	ot of Building Facade				
[] 3. FR	EE-STANDING	2 Traffic Lanes - 0.75 Squar	•				
			5 Square Feet x Street Frontage				
[] 4. PR	OJECTING	0.5 Square Feet per each Lin	near Foot of Building Facade				
	ntage Lir		Feet Feet FOR OFFICE	CE USE ONLY ●			
I Pylonia Signage, I A		38.6 Sq. Ft.	Signage Allowed on Pa	arcel:			
FW		28.2 Sq. rt.					
		38.5 Sq. Ft.	Building	143 Sq. Ft.			
			Building Free-Standing	14/3 Sq. Ft. Sq. Ft.			
	ing:	Sq. Ft.					
Total Exist COMMENTS: New let	Taking dou ters and	Sq. Ft. Sq. Ft. Sq. Ft. on existing le	Free-Standing Total Allowed:	Sq. Ft. 143 Sq. Ft. placing with 143 pt/lush wan			

(White: Community Development)

(Canary: Applicant)

(Pink: Code Enforcement)



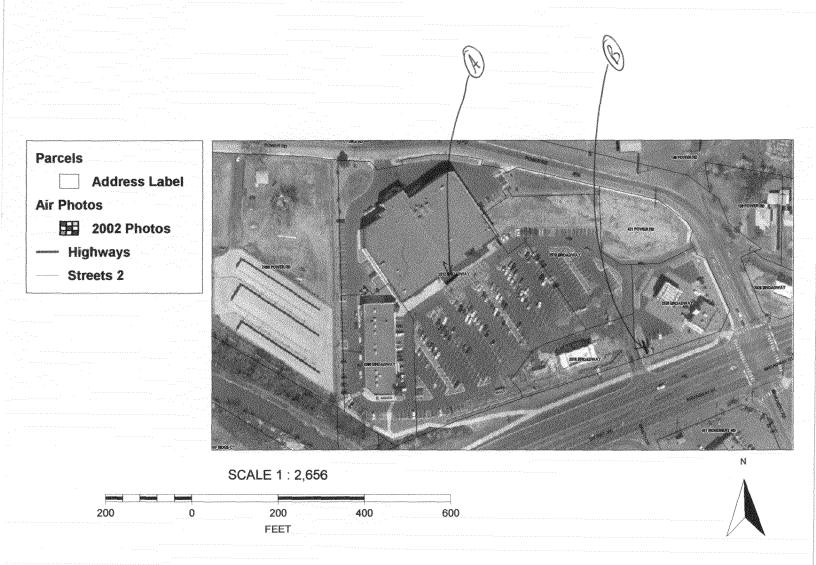
Sign Permit

Community Development Department 250 North 5th Street Grand Junction, CO 81501 (970) 244-1430

Permit No.
Date Submitted
FEE \$
Tax Schedule <u>2945-153-05-002</u>
7 C-1

BUSINESS NAME Albertsons	CONTRACTOR Platinum Sign Co						
STREET ADDRESS 25/2 Broadway			LICENSE NO. <u>2040 850</u>				
PROPERTY OWNER Albertsons	ADDRESS 2116 I-70B						
OWNER ADDRESS Swe		TELEI	PHONE NO. 248-96	77 Min	e		
[] 1. FLUSH WALL	2 Square Feet per L	inear Foot of	Building Facade		,		
Face Change Only (2,3 & 4):							
[] 2. ROOF	2 Square Feet per Linear Foot of Building Facade						
↓ 3. FREE-STANDING	2 Traffic Lanes - 0.75 Square Feet x Street Frontage						
	4 or more Traffic Lanes - 1.5 Square Feet x Street Frontage						
[] 4. PROJECTING	0.5 Square Feet per	each Linear	Foot of Building Facade				
Existing Externally or Internally II	luminated - No Chang	e in Electrica	al Service []	Non-Illuminat	ed		
(1,2,4) Building Facade	inear Feet	o Grade	Feet FOR OFFICE	CE USE ONLY	•		
Existing Signage/Type:			Signage Allowed on Parcel:				
	73.60	Sq. Ft.	Signage Allowed on Pa	rcel:			
FW FW	73.UD 38.5	Sq. Ft.	Signage Allowed on Pa	143	Sq. Ft.		
FW					Sq. Ft.		
FW		Sq. Ft.	Building		an		
FW FW Total Existing:		Sq. Ft. Sq. Ft.	Building Free-Standing	143	Sq. Ft.		
FW FW Total Existing: COMMENTS: Existing 3	quare feet. A separating types, dimensions anufactured such that	Sq. Ft. Sq. Ft. Sq. Ft. Are pure the sign permits, lettering, a no guy wire	Building Free-Standing Total Allowed: Hing New Cace anit is required for each abutting streets, alleys, each, braces or supports shallowed:	sign. Attach assements, propall be visible.	Sq. Ft. Sq. Ft. xisking a sketch coerty lines		
Total Existing: COMMENTS: Existing s cabinet NOTE: No sign may exceed 300 s proposed and existing signage include	guare feet. A separaing types, dimensions	Sq. Ft. Sq. Ft. Sq. Ft. Are pure the sign permits, lettering, a no guy wire	Building Free-Standing Total Allowed: Hing New Cace anit is required for each abutting streets, alleys, e	sign. Attach assements, propall be visible.	Sq. Ft.		

City of Grand Junction GIS City Map ©








WHITE OUTLINE AROUND LOGO

3630-53 CARDINAL RED VINYL "SAVON" COPY WITHEQ. WHITE WEEDED BORDER

10'-0 "

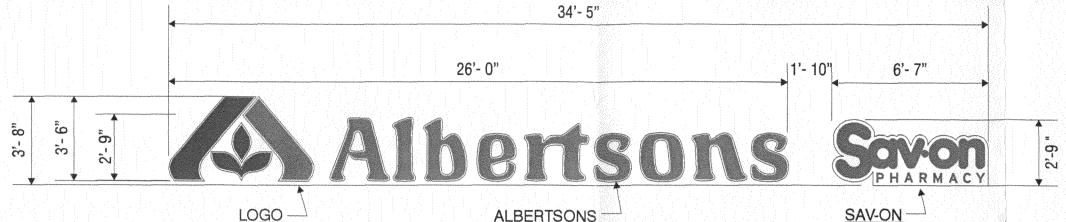
SIGN DETAIL
SCALE 3/4"=1'-0"



Albertsons Panel 120" x 30.5" VO of 116" x 28.3 3/16" white Plex

MAIN ENTRANCE DISPLAY





AREA: 15.20 SQ.FT. 5.1 AMPS @ 120 V.

ALBERTSONS AREA: 43.28 SQ.FT. 10.8 AMPS @120 V.

AREA: 15.14 SQ.FT. 2.5 AMPS @120 V.

TOTAL AREA = 73.62 SQ.FT. TOTAL ELECT. LOAD=18.4 AMPS

Sign Detail. Scale: 1/4" = 1'- 0" "ALBERTSONS" LETTERS & LOGO - WHITE FORMED PLEX FACES WITH 2-TONE BLUE VINYL **OVERLAY WITH WHITE OUTLINE & WHITE 8" DEEP** RETURNS, INTERNAL WHITE NEON ILLUMINATION WITH SELF CONTAINED TRANSFORMERS.

SAV-ON - WHITE ACRYLIC FACE WITH FORMED "SAV-ON" COPY WITH 3630-53 CARDINAL RED VINYL OVERLAY 3630-53 CARDINAL RED VINYL "PHARMACY" COPY, (FLAT NOT FORMED COPY) WHITE 8" DEEP RETURNS WITH INTERNAL FLUORESCENT ILLUMINATION.

CHANNEL LETTERS NON-ILLUM SIGNAGE ☐ REV. CHANNEL LETTERS DUEL POLE SIGN SINGLE POLE SIGN CHANGEABLE READER BOARD/ ELE, DISPLAYS NEW CONSTRUCTION REMODELING TENENT CHANGES LANDLORD IMPROVEMENTS CORPERATE CHANGES AMENDMENTS TO EXCISING SIGNAGE DESCRIPTION REVISIONS NO DATE BY S 0200 SIGN SERVICE, Albertsons 2512 Broadway GRAND JUNCTION, CO CONSOLIDATED DRAWING NO.

SCALE: INSPECTED BY:: As listed

ROD WHITMAN


PAT HAMELL


SALES DEPT .:

DRAWN BY .:

APPROVED BY .:

STORE #897





Albertsons Panel 120" x 30.5" VO of 116" x 28.5 3/16" white Plex

MAIN ENTRANCE DISPLAY SCALE: N.T.S.

NEON DISPLAYS CHANNEL LETTERS NON-ILLUM SIGNAGE ☐ REV. CHANNEL LETTER DUEL POLE SIGN ☐ SINGLE POLE SIGN MONUMENT SIGN DIRECTIONAL CHANGEABLE READER BOARD/ ELE. DISPLAYS PROJECT TYPE NEW CONSTRUCTION REMODELING TENENT CHANGES LANDLORD IMPROVEMENTS CORPERATE CHANGES AMENDMENTS TO EXCISING SIGNAGE DESCRIPTION NO DATE BY SIGN SERVICE, INC. 22 | 402.345.1308 | 402.345.1331 for Albertsons CONSOLIDATED DRAWING NO. DISK #: DATE: 10.05.2004 SALES DEPT.: ROD WHITMAN DRAWN BY.: PAT HAMELL SCALE: REVISED BY: Sean Cornett 07.26.04 As listed

STORE #897

APPROVED BY .: