


## SIGN CLEARANCE


Community Development Department 250 North 5<sup>th</sup> Street Grand Junction CO 81501 (970) 244-1430


Clearance No.	
Date Submitted 10-1-07	
Fee \$ 25,00	
Zone <u><i>R-0</i></u>	

TAX SCHEDULE 2945- 19 BUSINESS NAME GOLON G STREET ADDRESS 754 GOLON PROPERTY OWNER GOLON OWNER ADDRESS 754 GO	millagher Attorney LICENSE I and Ave ADDRESS Gullagher TELEPHO	TOR Platinum Sign Co NO. 7070868 2916 F 70 B NENO. 248-9677 985-0274 PERSON Mike
[ ] 1. FLUSH WALL       2 Square Feet per Linear Foot of Building Facade         [ ] 2. ROOF       2 Square Feet per Linear Foot of Building Facade         [ ✓] 3. FREE-STANDING       2 Traffic Lanes - 0.75 Square Feet x Street Frontage         4 or more Traffic Lanes - 1.5 Square Feet x Street Frontage       0.5 Square Feet per each Linear Foot of Building Facade         [ ] 4. PROJECTING       0.5 Square Feet per each Linear Foot of Building Facade         [ ] 5. OFF-PREMISE       See #3 Spacing Requirements; Not > 300 Square Feet or < 15 Square Feet		
[ ] Externally Illuminated	[人] Internally Illuminated	[ ] Non-Illuminated
(1-5) Area of Proposed Sign: 23.75 Square Feet (1,2,4) Building Façade: Linear Feet Building Façade Direction: North South East West (1-4) Street Frontage: 50 Linear Feet Name of Street: 6 Feet Clearance to Grade: / Feet (2-5) Height to Top of Sign: 6 Feet Clearance to Grade: / Feet (5) Distance from all Existing Off-Premise Signs within 600 Feet: Feet		
EXISTING SIGNAGE/TYPE & SQU	JARE FOOTAGE:	FOR OFFICE USE ONLY
None	Sq. Ft.	Signage Allowed on Parcel for ROW:
None	Sq. Ft.	Signage Allowed on Parcel for ROW:  Building Sq. Ft.
None	-	
	Sq. Ft.	Building Sq. Ft.
То	Sq. Ft. Sq. Ft. sq. Ft. Sq. Ft. Sq. Ft.	Building Sq. Ft.  Free-Standing Sq. Ft.  Total Allowed: Sq. Ft.
COMMENTS: Sign Shall property line, Total  NOTE: No sign may exceed 300 squa and existing signage including types, d driveways, encroachments, property li	Sq. Ft.  Sq. Ft.  Sq. Ft.  Le located at least  sign area shall not  are feet. A separate sign clearance is requiremensions and lettering. Attach a plot pl	Building Sq. Ft.  Free-Standing 100 Sq. Ft.  Total Allowed: 25 Sq. Ft.  10 feet belief the front  Greek 25 sq ft per street frontize  ired for each sign. Attach a sketch, to scale, of proposed an, to scale, showing: abutting streets, alleys, easements, proposed signs and required setbacks. A SEPARATE
COMMENTS: Sign Shall property line, Total  NOTE: No sign may exceed 300 squa and existing signage including types, d driveways, encroachments, property lipermit from the Building in the state of the signature of the state of the signature of th	Sq. Ft.  Sq. Ft.  Sq. Ft.  tal Existing: Sq. Ft.  Le located at least  Sign area shall not  are feet. A separate sign clearance is requiremensions and lettering. Attach a plot pl  nes, distances from existing buildings to	Building Sq. Ft.  Free-Standing 100 Sq. Ft.  Total Allowed: 25 Sq. Ft.  10 feet belief the front  Accel 25 sq ft per street frontege  ared for each sign. Attach a sketch, to scale, of proposed an, to scale, showing: abutting streets, alleys, easements, proposed signs and required setbacks. A SEPARATE  D.
COMMENTS: Sign Shall property line, Total  NOTE: No sign may exceed 300 squa and existing signage including types, d driveways, encroachments, property lipermit from the Building in the state of the signature of the state of the signature of th	Sq. Ft.  Sq. Ft.  Le located at least  Sign area shall not  are feet. A separate sign clearance is requimensions and lettering. Attach a plot pl nes, distances from existing buildings to  DEPARTMENT IS ALSO REQUIRED  this form and the attached sketches are tr	Building Sq. Ft.  Free-Standing 100 Sq. Ft.  Total Allowed: 25 Sq. Ft.  10 feet behind the front  affect 25 sq ft per street frontege  ared for each sign. Attach a sketch, to scale, of proposed an, to scale, showing: abutting streets, alleys, easements, proposed signs and required setbacks. A SEPARATE  1. In a second secon
COMMENTS: Sign Shall property line, Total  NOTE: No sign may exceed 300 squa and existing signage including types, d driveways, encroachments, property lipermit from the Building in the suitable of the same and th	Sq. Ft.  Sq. Ft.  Le located at least  Sign area shall not  are feet. A separate sign clearance is requimensions and lettering. Attach a plot pl nes, distances from existing buildings to  DEPARTMENT IS ALSO REQUIRED  this form and the attached sketches are tr	Building Sq. Ft.  Free-Standing 100 Sq. Ft.  Total Allowed: 25 Sq. Ft.  10 feet belief the front  Accel 25 sq ft per street frontege  ared for each sign. Attach a sketch, to scale, of proposed an, to scale, showing: abutting streets, alleys, easements, proposed signs and required setbacks. A SEPARATE  D.

## City of Grand Junction GIS City Map ©








A

Gordon Gallgher 754 Grand Ave 2945-141-38-010





2916 Hwy 6:24 Grand Junetion, 60

mark the second to be

neon

ui t

ruck letterin

easymalaugus

