

SIGN CLEARANCE

Community Development Department 250 North 5th Street Grand Junction CO 81501 (970) 244-1430

Clearance No.	
Date Submitted	1-22-07
Fee \$ <u>25.00</u>	
Zone <u><i>C-2</i></u>	

TAX SCHEDULE 3945-103-37-012 BUSINESS NAME Games to p # 2820 STREET ADDRESS 2530 Rimcock Aut, # 800 PROPERTY OWNER Walnach Realistati Telephone no. 523-4045 OWNER ADDRESS 2001 SE 16th CONTACT PERSON John [7] 1. FLUSH WALL [1] 2. ROOF [2] Square Feet per Linear Foot of Building Facade [3] 3. FREE-STANDING [4] 4. PROJECTING CONTRACTOR Western Pear Sign Co. Inc. ADDRESS 3183 Hall Aut, G-J, Co. 8150 TELEPHONE no. 523-4045 CONTACT PERSON John CONTACT PERSON John Tohn CONTACT PERSON John CONTACT P				
1	equirements; Not > 300 Square Feet or < 15 Square Feet			
[] Externally Illuminated [X] Internally Illu	luminated Existing [] Non-Illuminated			
(1-5) Area of Proposed Sign: 32, Square Feet (1,2,4) Building Façade: 200 Linear Feet Building Façade Direction: North South East West (1-4) Street Frontage: 200 Linear Feet Name of Street: Rimous (2-5) Height to Top of Sign: 15 Feet Clearance to Grade: 13 Feet (5) Distance from all Existing Off-Premise Signs within 600 Feet: 14 Feet				
EXISTING SIGNAGE/TYPE & SQUARE FOOTAGE:	FOR OFFICE USE ONLY			
11	Sq. Ft. Signage Allowed on Parcel for ROW:			
	Sq. Ft. Building 350 Sq. Ft.			
	Sq. Ft. Free-Standing Sq. Ft.			
Total Existing:	Sq. Ft. Total Allowed: 350 Sq. Ft.			
COMMENTS: Install one new Gamestop " channel Letter sign as per LAYOUT to the back wall of the building				
LAYOUT to the back wall of the				
NOTE: No sign may exceed 300 square feet. A separate sign clause and existing signage including types, dimensions and lettering. A driveways, encroachments, property lines, distances from existing PERMIT FROM THE BUILDING DEPARTMENT IS ALSO	clearance is required for each sign. Attach a sketch, to scale, of proposed Attach a plot plan, to scale, showing: abutting streets, alleys, easements, ing buildings to proposed signs and required setbacks. A SEPARATE SO REQUIRED.			
NOTE: No sign may exceed 300 square feet. A separate sign classical and existing signage including types, dimensions and lettering. A driveways, encroachments, property lines, distances from existing PERMIT FROM THE BUILDING DEPARTMENT IS ALSO I hereby attest that the information on this form and the attached	clearance is required for each sign. Attach a sketch, to scale, of proposed Attach a plot plan, to scale, showing: abutting streets, alleys, easements, ing buildings to proposed signs and required setbacks. A SEPARATE SO REQUIRED.			
NOTE: No sign may exceed 300 square feet. A separate sign classical and existing signage including types, dimensions and lettering. A driveways, encroachments, property lines, distances from existing PERMIT FROM THE BUILDING DEPARTMENT IS ALSO	clearance is required for each sign. Attach a sketch, to scale, of proposed Attach a plot plan, to scale, showing: abutting streets, alleys, easements, ing buildings to proposed signs and required setbacks. A SEPARATE SO REQUIRED.			

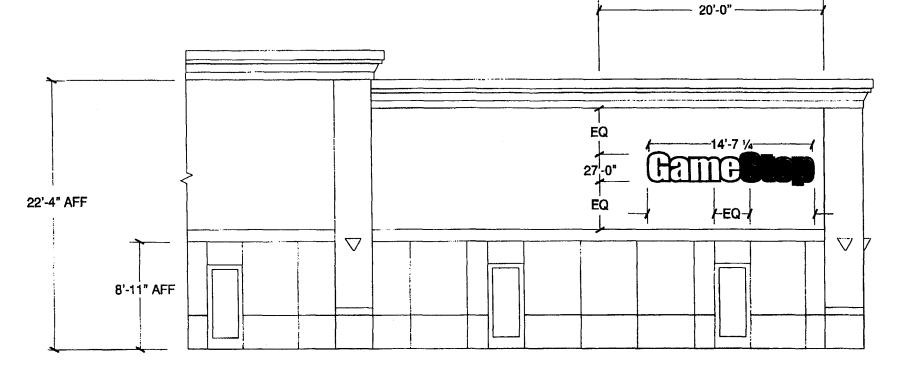
PAGE 1 OF 2

Toldings

JAME Size Sign by


BALL

"----



FRONT (SOUTH) ELEVATION SCALE: 1/8" = 1'

***ALL MEASUREMENTS MUST BE FIELD VERIFIED BEFORE PRODUCTION



SALES: TOM RICE


DWG # 406046-00


REVISION:


PM FILE: GameSpecsR.cdr

LUCATION: #2820 GRAND JUNCTION, CO


HOLLY YOUNG 06.14.04
































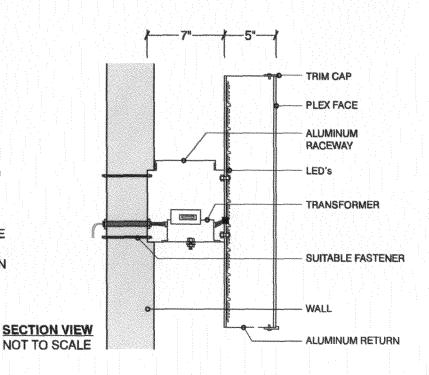
CHANNEL LETTER DETAIL

SCALE: 1/2"=1'-0"

32.85 SQ. FT.

ONE SET OF INTERNALLY ILLUMINATED CHANNEL LETTERS

- "GAME" 2447 WHITE PLEX FACES
- "GAME" WILL HAVE WHITE LED'S
- "STOP" 2793 RED PLEX FACES
- * "STOP" WILL HAVE RED LED'S
- * 1" BLACK TRIM CAP
- .040 ALUMINUM RETURNS PRE-FINISHED MATTE BLACK OUTSIDE WHITE INSIDE
- BACKS ARE .063 ALUMINUM
- COMPACT 60 POWER SUPPLIES
- .063 ALUMINUM BORDER PAINTED MATTE BLACK
- LETTERS MOUNTED TO STOREFRONT ON A 7" x 7" RACEWAY - PAINTED TO MATCH STOREFRONT RACEWAY TO CONTAIN TRANSFORMER
- **UL LISTED / EXTERIOR**





2 OF 2



SALES: TOM RICE
ACC. M.: ALAN EIKER

)E

DWG # 701006-00

LOCATION:



ART: JOHN STROUD / 1-2-07

REVISION:

STORE #2820 - GRAND JUNCTION, CO



STOREFRONT ELEVATION NOT TO SCALE

ONE OF SET OF 27" INTERNALLY ILLUMINATED CHANNEL LETTERS

1 OF 2



SALES: TOM RICE	DWG # 701006-00	LC
ACC. M.: ALAN EIKER	REVISION:	
ART JOHN STROUD / 1-2-07		

LOCATION: Game

STORE #2820 - GRAND JUNCTION, CO