ę 1			2			
Fublic Works and Planning Department 250 North 5 <sup>th</sup> Street, Grand Junction CO 81501 Tel: (970) 244-1430 FAX (970) 256-4031	Sign Per For Signs that DO NOT a Building Perm	Require	Date Submitted <u>6 11 05</u> Fee \$ $25,0^{\circ}$ Zone <u>B - </u>			
TAX SCHEDULE NO. 2945 - 143-20-00/ BUSINESS NAME WachovinCONTRACTOR Platiaum SignBUSINESS NAME WachovinLICENSE NO. 2086868STREET ADDRESS Sol MainADDRESS 2916 I-70BPROPERTY OWNER Fair Building LCCTELEPHONE 248-9677OWNER ADDRESS SomeSome						
[>] 1. FLUSH WALL 2 Square Feet per Linear Foot of Building Façade   [] 2. ROOF 2 Square Feet per Linear Foot of Building Facade   [] 3. PROJECTING 0.5 Square Feet per each Linear Foot of Building Facade   [] 4. FREE-STANDING 2 Traffic Lanes - 0.75 Square Feet x Street Frontage   4 or more Traffic Lanes - 1.5 Square Feet x Street Frontage						
[] Existing Externally or Internally Illuminated – No Change in Electrical Service X1 Non-Illuminated   (1-4) Area of Proposed Sign: 26.5   (1-3) Building Façade: 75   Linear Feet Building Facade Direction: North   (4) Street Frontage: 75   (2-4) Height to Top of Sign: Feet   Clearance to Grade: Feet						
EXISTING SIGNAGE TYPE & SQUARE	FOOTAGE:	F	OR OFFICE USE ONLY			
Flushwalt	O Sq. Ft.	Signage All	owed on Parcel:			
	Sq. Ft.		Building <u>50</u> Sq. Ft.			
	Sq. Ft.	Free	e-Standing <u>56.</u> Sq. Ft.			
Total Existi	ing: Sq. Ft.	Tota	al Allowed: Sq. Ft.			
COMMENTS: Taking down existing signs and installing this one						

**NOTE:** No sign may exceed 300 square feet. A separate sign permit is required for each sign. Attach a sketch, to scale, of proposed and existing signage including types, dimensions and lettering. Attach a plot plan, to scale, showing: abutting streets, alleys, easements, driveways, encroachments, property lines, distances from existing buildings to proposed signs and required setbacks. Roof signs shall be manufactured such that no guy wires, braces or supports shall be visible.

I hereby attest that the information on this form and the attached sketches are true and accurate.

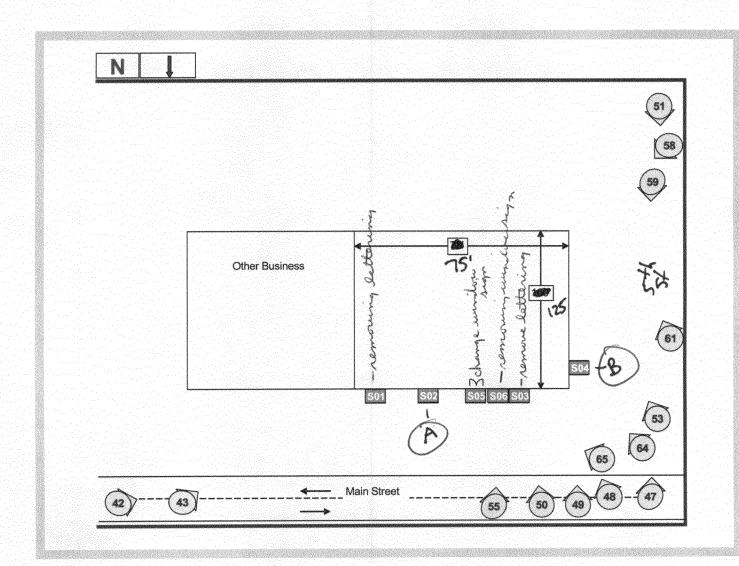
Muldell	6-11-08	Andi R. L.	alilos
Applicant's Signature	Date	Planning Apprøval	Date

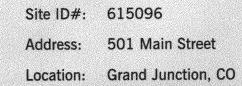
(White: Planning)

(Yellow: Neighborhood Services)

(Pink: Applicant)

## Site Plan






8

WACHOVIA SECURITIES




## **Inventory & Recommendation Detail**



AIVOE

neirmnes

	Sign	Сору		
	A.G. Ec	and the second se		
and the balance of the balance of the balance balance by the balance of	xisting S	the column in the second second in the		
and the second	ensiona		Contraction of the second s	
Height	Width		Depth	
1'61/2"	12'		1/4"	
Letter Height/M	Contractor and	OAH above Grade		
E=1' / Metal		9'		
Sign Material		Mount		
Metal		Pin		
Face Type		Face Material		
Flat		Metal		
Retainer Size		Divider Size		
N/A		N/A		
V.O. Height		V.O. Width		
1' 6 1/2"		12'		
Surface Color		Surface Material		
SW4008		Metal		
Available Height		Available Width		
1' 6"		24'		
Double Face		Illuminated		
No		No		



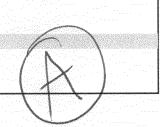
RECOMMENDED ACTION Remove and Replace


RECOMMENDED SIGN TYPE Custom Letter Set

SIGN TYPE DESCRIPTION Custom Letter Set

SIGNAGE COPY Wachovia Securities

WALL REPAIR ACTION Patch and Paint







## Sign Drawing

## Custom Reverse Channel Non-Illuminated Lettersets (silver)

Non-illuminated, reverse channel aluminum letters and logo. Faces and returns painted to match PMS #877C Satin Aluminum. Pulse line to be 3M #180C-221 Gray Metallic vinyl. Stud mount letterset with 1/4" stand-offs.

