

$S_{\text{IGN}}\,C_{\text{LEARANCE}}$

Community Development Department 250 North 5th Street Grand Junction CO 81501 (970) 244-1430

Clearance No				
Date Submitted	3	27	80	
Fee \$ 5,00	/			
Zone C-1				

BUSINESS NAME THRIFTY CAR RENTAL LICENSE STREET ADDRESS 750 14 HORIZON DR ADDRESS PROPERTY OWNER WESTERN HOTELS TELEPHO	CTOR ANGEL SIGN CO NO. 20 800 77 S 590 N. WESTGATE DR. ONE NO. 244-8934 T PERSON DARREN			
[] 1. FLUSH WALL 2 Square Feet per Linear Foot of Building Facade [] 2. ROOF 2 Square Feet per Linear Foot of Building Facade ★ 3. FREE-STANDING 2 Traffic Lanes - 0.75 Square Feet x Street Frontage 4 or more Traffic Lanes - 1.5 Square Feet x Street Frontage 0.5 Square Feet per each Linear Foot of Building Facade [] 4. PROJECTING 0.5 Square Feet per each Linear Foot of Building Facade [] 5. OFF-PREMISE See #3 Spacing Requirements; Not > 300 Square Feet or < 15 Square Feet				
[] Externally Illuminated Internally Illuminated	[] Non-Illuminated			
(1 - 5) Area of Proposed Sign: Square Feet (1,2,4) Building Façade: Linear Feet Building Façade Direction: North South East West (1 - 4) Street Frontage: Linear Feet Name of Street: Particle				
EXISTING SIGNAGE/TYPE & SQUARE FOOTAGE:	FOR OFFICE USE ONLY			
FWSH WALL 24 Sq. Ft.	Signage Allowed on Parcel for ROW:			
FLUSH WALL 24 Sq. Ft.	Building 160 Sq. Ft.			
Sq. Ft.	Free-Standing 900 Sq. Ft.			
Total Existing: 48 Sq. Ft.	Total Allowed: 900 Sq. Ft.			
COMMENTS: NEW FREE STANDING PYLON SIGN - INSTALLED - 48 IN SAME LOCATION AS EXISTING PYLON SIGN 1038 NOTE: No sign may exceed 300 square feet. A separate sign clearance is required for each sign. Attach a sketch, to scale, of proposed and existing signage including types, dimensions and lettering. Attach a plot plan, to scale, showing: abutting streets, alleys, easements, driveways, encroachments, property lines, distances from existing buildings to proposed signs and required setbacks. A SEPARATE PERMIT FROM THE BUILDING DEPARTMENT IS ALSO REQUIRED. Thereby attest that the information on this form and the attached sketches are true and accurate. Applicant's Signature Date Community Development Approval Date				
	(Goldenrod: Code Enforcement)			

AIRPORT AUTO RENTAL CENTER

10 0

DOLLAR .

Joseph Jo


ANGEL Sign Co.


Date

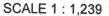
created to assist you in visualizing our _____al. The original ideas and prices are the processing the company of the company


Co.

City of Grand Junction GIS City Map ©













Car Rental

* EXISTING
FREE STANDING
SIGN

TO BE REMOVED



ANGEL Supress (970)244-8954 pm (970)243-3859 590 North Westgate Dr. Unit C Grand Junction, Co 81505

Authorized Signature

Date

This drawing was created to assist you in visualizing our proposal. The original ideas and prices are the property of Angel Sigu Co.

Permission to distribute, copy or revise this drawing and/or prices may be obtained only through a written agreement with Angel Sign Co.



COPY OF OLD PERMIT SIGN CLEARANCE

Community Development Department 250 North 5th Street Grand Junction CO 81501 (970) 244-1430

		a
Clearance No		
Date Submitted_	8-11-05	William Marie
Fee \$ 5.00		
Zone <u><i>O-/</i></u>	Commission of the Commission o	

TAX SCHEDULE	CONTRAC	TOR AUGEL SIGN CO.
BUSINESS NAME THEIFT	TY CAR RENTAL LICENSEN	10. 2050060
STREET ADDRESS 750 /4		SIO N. WIETBATE DR
PROPERTY OWNER WEST		ENO. 244 8934
OWNER ADDRESS 750 1/2	LEPHOT	PERSON DARREN
OWNER ADDRESS 120 7	STATUTE CONTACT	PERSON DATECT
[] 1. FLUSH WALL [] 2. ROOF [] 3. FREE-STANDING [] 4. PROJECTING [] 5. OFF-PREMISE	2 Square Feet per Linear Foot of F 2 Square Feet per Linear Foot of F 2 Traffic Lanes - 0.75 Square Feet 4 or more Traffic Lanes - 1.5 Square Feet per each Linear Fo See #3 Spacing Requirements; No	Building Facade x Street Frontage re Feet x Street Frontage
[] Externally Illuminated	[Internally Illuminated	[] Non-Illuminated
(1 - 4) Street Frontage:	Square Feet Discreption Linear Feet Linear Feet Name of Street: Feet Clearance to Grade G Off-Premise Signs within 600 Feet:	H(1/2/1) ()(1) e:
EXISTING SIGNAGE/TYPE & SQ	DUARE FOOTAGE:	FOR OFFICE USE ONLY
FIRSHILL	NO 15 SO B	Signage Allowed on Parcel for POW.
Free Shadmy		Signage Allowed on Parcel for ROW:
Free Standing		Signage Allowed on Parcel for ROW: BuildingSq. Ft.
Free Shadmy		
Free Standing	98 Sq. Ft.	Building Sq. Ft.
Free Standing T	Sq. Ft Sq. Ft. Sq. Ft. Sq. Ft. Sq. Ft. Sq. Ft.	Building Sq. Ft. Free-Standing Sq. Ft.
Free Standing T	98 Sq. Ft. Sq. Ft. Sq. Ft. Sq. Ft. Sq. Ft. Sq. Ft.	Building Sq. Ft. Free-Standing Sq. Ft.
Free Standing TOMMENTS: NEW 2 Only 150 P 0 NOTE: No sign may exceed 300 squand existing signage including types, driveways, encroachments, property	Sq. Ft. A Sq. Ft. Sq. Ft. Sq. Ft. Sq. Ft. A sq. A sq. Ft. A s	Building Sq. Ft. Free-Standing Sq. Ft. Total Allowed: Sq. Ft. Additional Sq. Ft. Sq. Ft.
TOMMENTS: NEW 3 COMMENTS: NEW 3 ONLY 150 # 01 NOTE: No sign may exceed 300 squand existing signage including types, driveways, encroachments, property PERMIT FROM THE BUILDING	Sq. Ft.	Building Sq. Ft. Free-Standing Sq. Ft. Total Allowed: Sq. Ft. Sq. Ft. Sq. Ft. Sq. Ft. Sq. Ft. Allowed: Sq. Ft. Sq. Ft. Sq. Ft. Sq. Ft. Sq. Ft. Sq. Ft. Allowed: Sq. Ft.
TOMMENTS: NEW 3 COMMENTS: NEW 3 ONLY 150 # 01 NOTE: No sign may exceed 300 squand existing signage including types, driveways, encroachments, property PERMIT FROM THE BUILDING	Sq. Ft. Alguare feet. Sq. Ft. Sq. Ft. Sq. Ft. Alguare feet. A separate sign clearance is required impensions and lettering. Attach a plot plate lines, distances from existing buildings to part of the separate sign clearance is required.	Building Sq. Ft. Free-Standing Sq. Ft. Total Allowed: Sq. Ft. Sq. Ft. Sq. Ft. Sq. Ft. Sq. Ft. Allowed: Sq. Ft. Sq. Ft. Sq. Ft. Sq. Ft. Sq. Ft. Sq. Ft. Allowed: Sq. Ft.
TOMMENTS: NEW 3 COMMENTS: NEW 3 ONLY 150 # 01 NOTE: No sign may exceed 300 squand existing signage including types, driveways, encroachments, property PERMIT FROM THE BUILDING	Sq. Ft.	Building Sq. Ft. Free-Standing Sq. Ft. Total Allowed: Sq. Ft. Sq. Ft. Sq. Ft. Sq. Ft. Sq. Ft. Allowed: Sq. Ft. Sq. Ft. Sq. Ft. Sq. Ft. Sq. Ft. Sq. Ft. Allowed: Sq. Ft.
TOMMENTS: NEW 3 COMMENTS: NEW 3 ONLY 150 # 01 NOTE: No sign may exceed 300 squand existing signage including types, driveways, encroachments, property PERMIT FROM THE BUILDING	Sq. Ft. Sq.	Building Sq. Ft. Free-Standing Sq. Ft. Total Allowed: Sq. Ft. Sq. Ft. Sq. Ft. Sq. Ft. Sq. Ft. Allowed: Sq. Ft. Sq. Ft. Sq. Ft. Sq. Ft. Sq. Ft. Sq. Ft. Allowed: Sq. Ft.