

Public Works and Planning Department 250 North 5<sup>th</sup> Street, Grand Junction CO 81501 Tel: (970) 244-1430 FAX (970) 256-4031

## Sign Permit

For Signs that DO NOT Require a Building Permit

Date S	Submitted 4/1/08
Zone _	C-1 + C-2

TAX SCHEDULE NO. Alone 2945-152-37-005  BUSINESS NAME DOUGY + ree  STREET ADDRESS 25351 Promitock AU  PROPERTY OWNER Grand Junction Development  OWNER ADDRESS	CONTRACTOR Patinum Signal LICENSE NO. ZOBO868  CADDRESS 2914 I 703  TELEPHONE 248969  CONTACT PERSON DECON		
<ol> <li>FLUSH WALL</li> <li>Square Feet per Linear Foot of Building Façade</li> <li>Square Feet per Linear Foot of Building Facade</li> <li>Square Feet per Linear Foot of Building Facade</li> <li>Square Feet per each Linear Foot of Building Facade</li> <li>FREE-STANDING</li> <li>Traffic Lanes - 0.75 Square Feet x Street Frontage</li> <li>or more Traffic Lanes - 1.5 Square Feet x Street Frontage</li> </ol>			
Existing Externally or Internally Illuminated – No Change in Electrical Service [ ] Non-Illuminated			
(1-4) Area of Proposed Sign: 146.0 Square Feet (1-3) Building Façade: 127 Linear Feet (4) Street Frontage: 88 Linear Feet (2-4) Height to Top of Sign: Feet  Square Feet Building Facade Direction: North South East West Name of Street: 2000 Feet Clearance to Grade: 157 Feet			
EXISTING SIGNAGE TYPE & SQUARE FOOTAGE:	FOR OFFICE USE ONLY		
New Building	Sq. Ft. Signage Allowed on Parcel:		
	Sq. Ft. 2×122 Building 244 Sq. Ft.		
	Sq. Ft. Free-Standing 66 Sq. Ft.		
Total Existing:	Sq. Ft. Total Allowed: <u>244</u> Sq. Ft.		
COMMENTS:			
NOTE: No sign may exceed 300 square feet. A separate sign	in permit is required for each sign. Attach a sketch, to scale, of		

**NOTE:** No sign may exceed 300 square feet. A separate sign permit is required for each sign. Attach a sketch, to scale, of proposed and existing signage including types, dimensions and lettering. Attach a plot plan, to scale, showing: abutting streets, alleys, easements, driveways, encroachments, property lines, distances from existing buildings to proposed signs and required setbacks. Roof signs shall be manufactured such that no guy wires, braces or supports shall be visible.

I hereby attest that the information on this form and the attached sketches are true and accurate.

Applicant's Signature

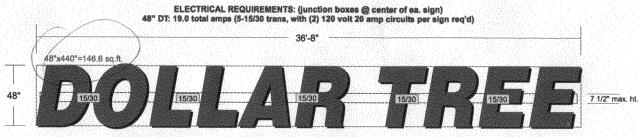
ate ′ Planning Appr

Date

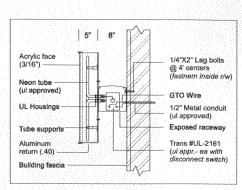
(White: Planning)

(Yellow: Neighborhood Services)

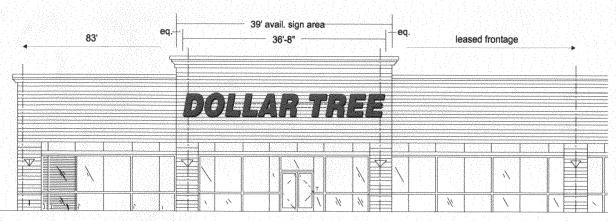
(Pink: Applicant)



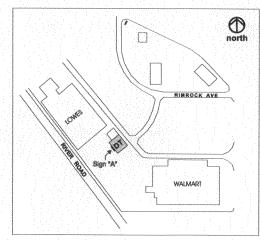
Sign A Neon Illuminated Pan Channel Letters on Exposed Raceway / Scale 1/4"=1'-0"



P/C Letter Detail (on Exposed R/W) / nts



Building Elevation (front) / Scale 3/32"=1'-0"



Site Plan / nts



5201 Pentecost Dr. Modesto, Ca. 95356 1-800-481-SIGN FAX (209) 543-1326

DESIGN MANUFACTURING INSTALLATION MAINTENANCE

JOB #: 10608 CLIENT: DOLLAR TREE

CONTACT: DATE: 12-12-07 PROJECT LOCATION: 2535 RIMROCK AVE GRAND JUNCTION, CO 81505 JOB INFO SALESPERSON: MIKE NOORDEWIER DRAWN BY: BAM/SS/SAB PAGE 1 OF 2

CLIENT APPROVAL DATE

LANDLORD APPROVAL DATE

REVISIONS: | SCALE: 2-14-08 barn | NOTED

2-14-08 bam NOTED
2-18-08 bam DOLLAR TREE-grand jnctn-rmrck

Sign A Neon Illuminated Pan Channel Letters on Exposed Raceway

Green #5121 acrylic letter faces, ul approved green neon illumination 5° deep BLACK (aluminum) returns with BLACK 1" trimcap

Exposed Raceway: sht/mtl construction paint to match S-W #6046 "Swing Brown" (note: all mounting bolts to be located inside of r/w - no external fastners)

## SPECIFICATIONS COMMENTS

Code allows the sign area to be 00% of the facade not including the glazed position: 000 sq.ft.

Sign A: 137 sq.ft. 48" Dollar Tree Sign B: 28 sq.ft. reface d/f pylon

2531 Rimrock Are