

## Sign <del>Permit</del>

For Signs that DO NOT Require

a Building Permit

SIGN A
Date Submitted 5-20-08
Fee \$ _ 25
Zone <u>C-/</u>

(Pink: Applicant)

Public Works and Planning Department 250 North 5<sup>th</sup> Street, Grand Junction CO 81501 Tel: (970) 244-1430 FAX (970) 256-4031

(White: Planning)

(SANE POLE) Sq. Ft. Free-Standing 492 Sq. Ft.	TAX SCHEDULE NO. 101-362-34-018 BUSINESS NAME GRAND JCT. BMW STREET ADDRESS 2747 CROSSROADS PROPERTY OWNER BR-5L LLC OWNER ADDRESS SAME  [] 1. FLUSH WALL [] 2. ROOF [] 3. PROJECTING O. Square Feet per Linear Foot of Building Facade [] 3. PROJECTING O. Square Feet per each Linear Foot of Building Facade O. S Square Feet per each Linear Foot of Building Facade O. S Square Feet per each Linear Foot of Building Facade O. S Square Feet per each Linear Foot of Building Facade O. S Square Feet per each Linear Foot of Building Facade O. S Square Feet per each Linear Foot of Building Facade O. S Square Feet per each Linear Foot of Building Facade O. S Square Feet per each Linear Foot of Building Facade O. S Square Feet per each Linear Foot of Building Facade O. S Square Feet per each Linear Foot of Building Facade O. S Square Feet per Encare Foot of Building Facade O. S Square Feet per Encare Foot of Building Facade O. S Square Feet per Encare Foot of Building Facade O. S Square Feet per Encare Foot of Building Facade O. S Square Feet per Encare Foot of Building Facade O. S Square Feet per Encare Foot of Building Facade O. S Square Feet per Encare Foot of Building Facade O. S Square Feet per Encare Foot of Building Facade O. S Square Feet per Encare Foot of Building Facade O. S Square Feet per Encare Foot of Building Facade O. S Square Feet per Encare Foot of Building Facade O. S Square Feet per Encare Foot of Building Facade					
Signage Allowed on Parcel:    Substitute   Sq. Ft.   Signage Allowed on Parcel:	<ul> <li>(1-4) Area of Proposed Sign: 72</li> <li>(1-3) Building Façade: 75</li> <li>(4) Street Frontage: 328</li> </ul>	Square Feet Linear Feet Linear Feet	Building Name of	Facade Direction: North( Street: エーアの	South East West	
<b>NOTE:</b> No sign may exceed 300 square feet. A separate sign permit is required for each sign. Attach a sketch, to scale, proposed and existing signage including types, dimensions and lettering. Attach a plot plan, to scale, showing: abutting stree alleys, easements, driveways, encroachments, property lines, distances from existing buildings to proposed signs and require setbacks. Roof signs shall be manufactured such that no guy wires, braces or supports shall be visible.	FLUSH WALL (3) FREESTANOING (1) (SAME POLE)	167 s 182 s	Sq. Ft.	Signage Allowed on Par Building Free-Standing	rcel: <u>350</u> Sq. Ft. <u>492</u> Sq. Ft.	
proposed and existing signage including types, dimensions and lettering. Attach a plot plan, to scale, showing: abutting stree alleys, easements, driveways, encroachments, property lines, distances from existing buildings to proposed signs and require setbacks. Roof signs shall be manufactured such that no guy wires, braces or supports shall be visible.						
Applicant's Signature Date Planning Approval Date	proposed and existing signage including talleys, easements, driveways, encroachn setbacks. Roof signs shall be manufactured the information on this setbacks.	types, dimensions and lenents, property lines, dispersed such that no guy white form and the attache	ettering. Atta stances from vires, braces ed sketches a	ch a plot plan, to scale, shexisting buildings to proports or supports shall be visible true and accurate.  A. Mandap	nowing: abutting streets, posed signs and required	

(Yellow: Neighborhood Services)



Public Works and Planning Department 250 North 5<sup>th</sup> Street, Grand Junction CO 81501 Tel: (970) 244-1430 FAX (970) 256-4031

(White: Planning)

### Sign Permit

For Signs that DO NOT Require

a Building Permit

Date Submitted 5-20-08
Fee \$ 500
Zone <u>C</u>

(Pink: Applicant)

			<del></del>	
TAX SCHEDULE NO. 2701-367 BUSINESS NAME GRAND JCT. STREET ADDRESS 2147 CRE PROPERTY OWNER BR-SL L OWNER ADDRESS SAME	BMW L DSSROADS A LC T	ICENSE I DDRESS ELEPHO	TOR BUDS SIGNS NO. 2080/60 1040 PITKIN NE 245-1700 PERSON BUD PRE	
			121.0011	
[ ] 2. ROOF 2 Squa [ ] 3. PROJECTING 0.5 Squ [ ] 4. FREE-STANDING 2 Traffi	re Feet per Linear Foot re Feet per Linear Foot uare Feet per each Line c Lanes - 0.75 Square F ore Traffic Lanes - 1.5 S	of Buildir ar Foot of Feet x Str	g Facade Building Facade eet Frontage	
Existing Externally or Internally Illu	minated – No Change	in Electr	ical Service [ ] N	Non-Illuminated
(1-4) Area of Proposed Sign: /7 (1-3) Building Façade: /75 (4) Street Frontage: 328 (2-4) Height to Top of Sign: 20	Square Feet Linear Feet Linear Feet Feet	Building Name of Clearance	Facade Direction: North So Street: <u>I-70</u> se to Grade:/1/-6 "	uth East West Feet
EXISTING SIGNAGE TYPE & SQUARE	FOOTAGE:		FOR OFFICE US	SE ONLY
FLUSHWAU (3) FREESTANOING (1)	167 sq. 254 sq.		Signage Allowed on Parcel	: 3 <i>50</i> Sq. Ft.
	Sq.	Ft.	Free-Standing	492_ Sq. Ft.
Total Exist	ing: <u>42/</u> Sq.	Ft.	Total Allowed:	
			·	7 /
COMMENTS:				, ,
COMMENTS:				
NOTE: No sign may exceed 300 square for proposed and existing signage including type alleys, easements, driveways, encroachments setbacks. Roof signs shall be manufactured the information on this	pes, dimensions and lette ents, property lines, dista ed such that no guy wire	ering. Atta inces from es, braces	ach a plot plan, to scale, show existing buildings to propose or supports shall be visible.	ing: abutting streets,
NOTE: No sign may exceed 300 square for proposed and existing signage including type alleys, easements, driveways, encroachments setbacks. Roof signs shall be manufactured.	pes, dimensions and lette ents, property lines, dista ed such that no guy wire	ering. Atta inces from es, braces	ach a plot plan, to scale, show existing buildings to propose or supports shall be visible.	ing: abutting streets,

(Yellow: Neighborhood Services)



#### Sign Permit

For Signs that DO NOT Require a Building Permit

Date Submitted 5-20-08
Fee \$ 500
Zone <u>C-/</u>

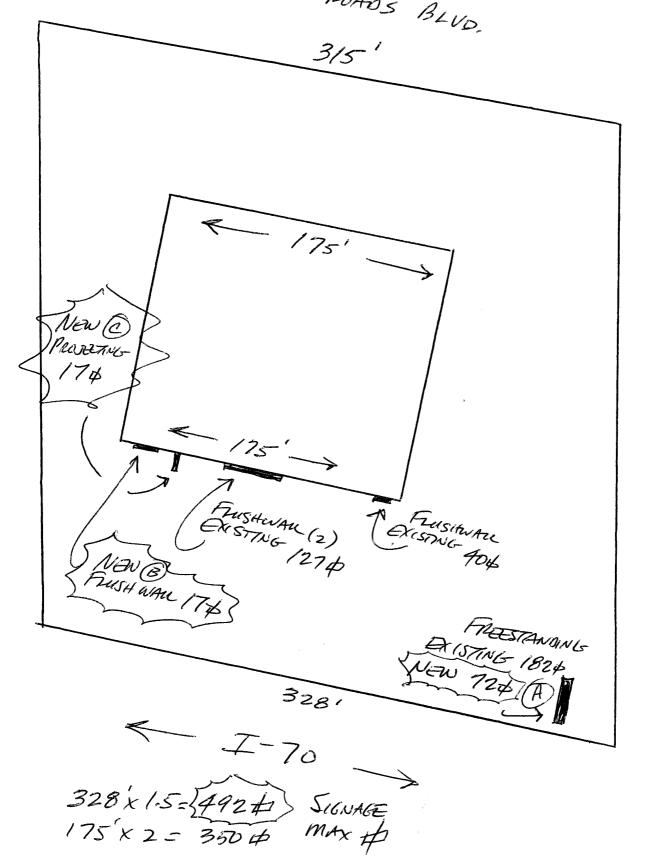
Public Works and Planning Department 250 North 5<sup>th</sup> Street, Grand Junction CO 81501 Tel: (970) 244-1430 FAX (970) 256-4031

TAX SCHEDULE NO. <u>2701-362-34-018</u>	CONTRACTOR BUDS SIGNS			
BUSINESS NAME GRAND JCT. BMW	LICENSE NO. 2080/60			
STREET ADDRESS 2747 CROSSROADS	ADDRESS 1040 PITICIN			
PROPERTY OWNER <u>BR-SL LLC</u>	TELEPHONE 245-7700			
OWNER ADDRESS SAWE	CONTACT PERSON BUD'S SIGNS			
[ ] 1. FLUSH WALL 2 Square Feet per Linear F				
2 Square Feet per Linear F 3. PROJECTING 2 Square Feet per Linear F 0.5 Square Feet per each I	Linear Foot of Building Facade			
[ ] 4. FREE-STANDING 2 Traffic Lanes - 0.75 Squa				
4 or more Traffic Lanes - 1	.5 Square Feet x Street Frontage			
Existing Externally or Internally Illuminated – No Cha	nge in Electrical Service [ ] Non-Illuminated			
(1-4) Area of Proposed Sign: // Square Feet				
(1-3) Building Façade: Linear Feet	Building Facade Direction: North South East West			
(4) Street Frontage: 328 Linear Feet	Name of Street: $\overline{\mathcal{I}}$			
(2-4) Height to Top of Sign: Zo Feet	Clearance to Grade:Feet			
EXISTING SIGNAGE TYPE & SQUARE FOOTAGE:	FOR OFFICE USE ONLY			
HusterAu (4) 184	Sq. Ft. Signage Allowed on Parcel:			
FREESTANDING (1) 254	Sq. Ft. Building <u>350</u> Sq. Ft.			
	Sq. Ft. Free-Standing 492 Sq. Ft.			
Total Existing: <u>438</u>	Sq. Ft. Total Allowed: 492 Sq. Ft.			
COMMENTS	54			
COMMENTS:				
	n permit is required for each sign. Attach a sketch, to scale, of			
	d lettering. Attach a plot plan, to scale, showing: abutting streets,			
setbacks. Roof signs shall be manufactured such that no guy	distances from existing buildings to proposed signs and required wires, braces or supports shall be visible.			
I be a selection of the second state of the se				
I hereby attest that the information on this form and the attached sketches are true and accurate.				
	$/// \Omega$			
1 hy 1 1 5- 20 DD	Vot Alexalon = eladas			

(White: Planning) (Yellow: Neighborhood Services) (Pink: Applicant)

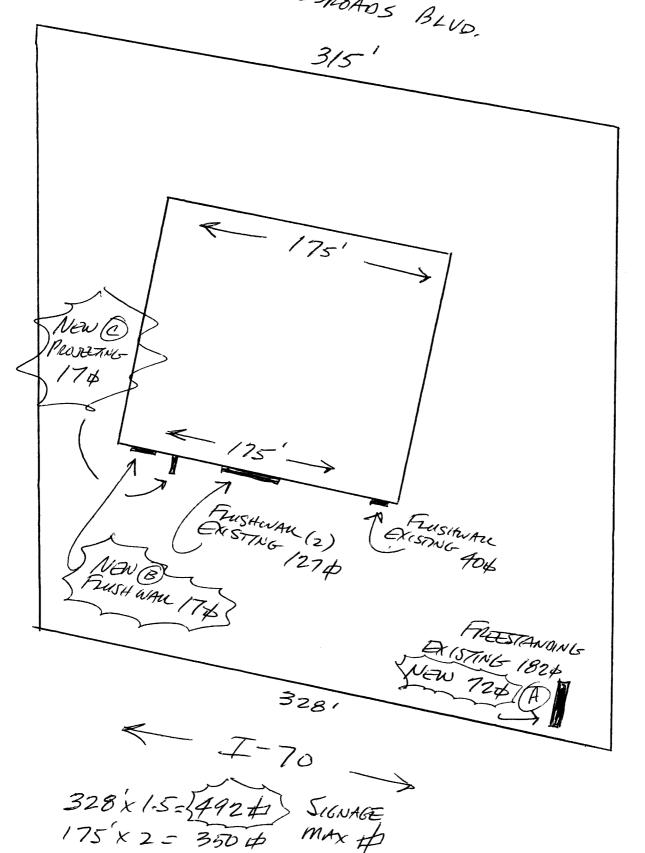
315x,75= 236# SIGNAGE 175x2= 350 # SMAX #

CROSSROADS BLVD.



315x,75= 236# SIGNAGE 175x2= 350 # SMAX #

CROSSROADS BLVD.



15 +060 (WIDE)

# 

6×121 EXISTING 124

EXISTING

1104

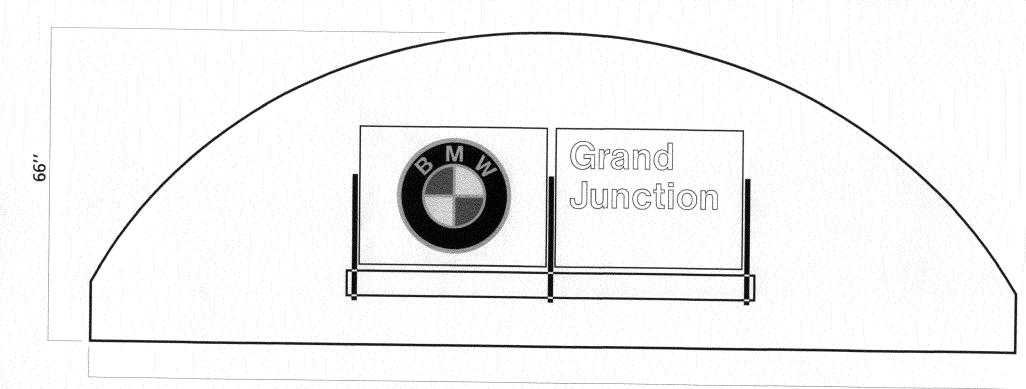
# BUCE! AMERICAN MOTORCYCLES

BWW/
MOTORCYCLES

6×12' ( NEW 72\$ [

SIGN A


1,2



196"

FLUSH WALL SIGN MC-WMS2 17 Sq. Ft.





PROJECTING SIGN PLM-MC2 17 sQ. fT.