,	A			
	Date Submitted 6/3/09			
Grand Junction Sign Per	Fee \$ _25			
Public Works and Planning Department a Building Perr	Frequire Zono R-C			
250 North 5th Street Grand Junction CO 91501	ermit Required			
intering 1.	man profilied			
TAX SCHEDULE NO. 2945-141-39-012 CON	ITRACTOR The Elfn Stallery			
BUSINESS NAME D.C. Stop Smoking LICE	ENSE NO. 2198506			
STREET ADDRESS <u>B444 Grand</u> ADD PROPERTY OWNER John M67, bbn, Andre Jahnke TEL	PRESS 1048 Smdartendent 14-109 EPHONE 241-6400			
	ITACT PERSON_Jany			
[] 1. FLUSH WALL 2 Square Feet per Linear Foot of	Building Facade			
[] 2. ROOF 2 Square Feet per Linear Foot of	Building Facade			
[] 3. PROJECTING0.5 Square Feet per each Linear[1] 4. FREE-STANDING2 Traffic Lanes - 0.75 Square Feet	et x Street Frontage			
4 or more Traffic Lanes - 1.5 Squ	are Feet x Street Frontage			
Existing Externally or Internally Illuminated – No Change in	Electrical Service 🔀 Non-Illuminated			
(1-4) Area of Proposed Sign: Square Feet				
(1-3) Building Façade: Linear Feet Building Facade Direction: North South East West				
	ame of Street:			
	ame of Street:			
	ame of Street:			
(2-4) Height to Top of Sign: 79.5 Peet Cl	ame of Street:FeetFeetFOR OFFICE USE ONLY			
(2-4) Height to Top of Sign: 79.5 Peet Cl EXISTING SIGNAGE TYPE & SQUARE FOOTAGE:	ame of Street:			
(2-4) Height to Top of Sign: <u>79.5</u> PEEt Cl EXISTING SIGNAGE TYPE & SQUARE FOOTAGE: <u>Free-alandring</u> <u>6.8</u> Sq. Ft.	ame of Street:			
(2-4) Height to Top of Sign: 79.5 PEEt CI EXISTING SIGNAGE TYPE & SQUARE FOOTAGE: 5.8 Sq. Ft. Free-standing 6.8 Sq. Ft. Sq. Ft. Sq. Ft.	ame of Street:			
(2-4) Height to Top of Sign: <u>79.5</u> PEEt Cl EXISTING SIGNAGE TYPE & SQUARE FOOTAGE: <u>Fret-standing</u> <u>6.8</u> Sq. Ft. Sq. Ft. Total Existing: <u>6.8</u> Sq. Ft.	ame of Street:			
(2-4) Height to Top of Sign: 79.5 PEEt CI EXISTING SIGNAGE TYPE & SQUARE FOOTAGE: 5.8 Sq. Ft. Free-standing 6.8 Sq. Ft. Sq. Ft. Sq. Ft.	ame of Street:			

NOTE: No sign may exceed 300 square feet. A separate sign permit is required for each sign. Attach a sketch, to scale, of proposed and existing signage including types, dimensions and lettering. Attach a plot plan, to scale, showing: abutting streets, alleys, easements, driveways, encroachments, property lines, distances from existing buildings to proposed signs and required setbacks. Roof signs shall be manufactured such that no guy wires, braces or supports shall be visible.

I hereby attest that the information on this form and the attached sketches are true and accurate.

2		\wedge (h)	/
Jamy & Bowles	6-3-09	Patlings	6/3/09
Applicarit's Signature	Date	Planning Approval	Date

(White: Planning)

(Yellow: Neighborhood Services)

(Pink: Applicant)

rand Junction Sian Peri	Date Submitted 0/3/07
rand junction Sign Por	
	Fee \$ <u>5</u>
For Signs that DO NOT-R	Require Zono R-O
ublic Works and Planning Department 50 North 5 th Street, Grand Junction CO 81501	
el: (970) 244-1430 FAX (970) 256-4031 Building fermit &	equined
	MAR 1 CONR
TAX SCHEDULE NO. 2045-14-39-012 CONTR	RACTOR The Segn Sallery
BUSINESS NAME <u>Avana Jennen</u> LICENS STREET ADDRESS <u>844 Shana</u> ADDRE	ES 1048 Independent A-10
PROPERTY OWNER John MGribburg Andre Jahnke TELEP	HONE 241-6400
OWNER ADDRESS CONTA	ACT PERSON
] 1. FLUSH WALL2 Square Feet per Linear Foot of Bui] 2. ROOF2 Square Feet per Linear Foot of Bui	
3. PROJECTING 0.5 Square Feet per each Linear Foo	ot of Building Facade
 4. FREE-STANDING 2 Traffic Lanes - 0.75 Square Feet x 4 or more Traffic Lanes - 1.5 Square 	
] Existing Externally or Internally Illuminated – No Change in Ele	ectrical Service [X] Non-Illuminated
1-4) Area of Proposed Sign: 5.8 Square Feet	
1-3) Building Façade: <u>42</u> Linear Feet Buildi	ing Facade Direction: North South East West
	e of Street:
2-4) Height to Top of Sign:Feet Clear	
EXISTING SIGNAGE TYPE & SQUARE FOOTAGE:	FOR OFFICE USE ONLY
Freenstanding 6.8 Sq. Ft.	Signage Allowed on Parcel:
proposed free randing 6.B Sq. Ft.	Building Sq. Ft.
Sq. Ft.	Free-Standing Sq. Ft.
Total Existing: <u>13.6</u> Sq. Ft.	ů .
i otal Existing: <u>75.0</u> Sq. Ft.	Total Allowed: Sq. Ft.
COMMENTS: doling a manufactor e	firting free-standing

NOTE: No sign may exceed 300 square feet. A separate sign permit is required for each sign. Attach a sketch, to scale, of proposed and existing signage including types, dimensions and lettering. Attach a plot plan, to scale, showing: abutting streets, alleys, easements, driveways, encroachments, property lines, distances from existing buildings to proposed signs and required setbacks. Roof signs shall be manufactured such that no guy wires, braces or supports shall be visible.

I hereby attest that the information on this form and the attached sketches are true and accurate. 1


Farry & Bowler	6-3-09	fat Dunks (Ju	6/3/09
Applicant's Signature	Date	Planning Ap	proval	Date


(White: Planning)

(Yellow: Neighborhood Services)

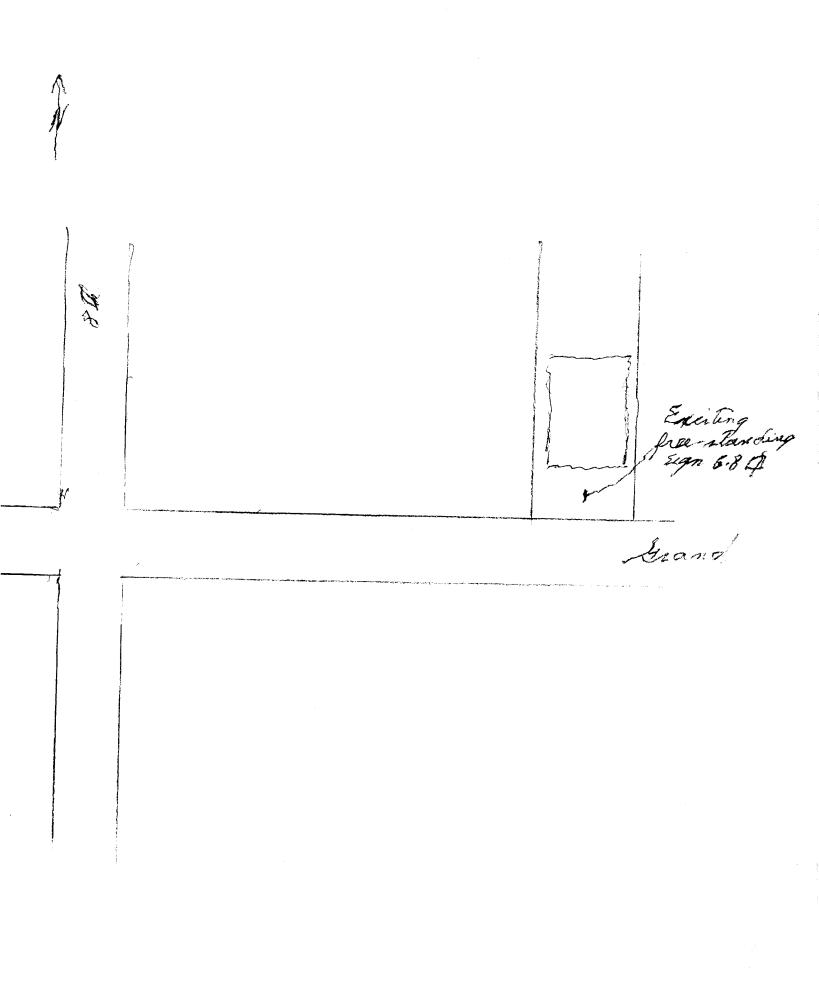
(Pink: Applicant)

At 3 841 Second






844 Grand




City of Grand Junction GIS City Map ©

844 Grand







Essiting free-standing