

S_{IGN} C_{LEARANCE}

Community Development Department 250 North 5th Street Grand Junction CO 81501 (970) 244-1430

Classes No	
Clearance No	
Date Submitted	7/09
Fee \$ 25 00	
Zone C-2	

TAX SCHEDULE 2945-054-10-002 CONTRACTOR Western Noon Sign Co. Inc. BUSINESS NAME Americas Best Contacts of Existence No. 2090474 STREET ADDRESS 2546 Rimfock Av. 410 ADDRESS 3183 HAU Av. GJ. 81504 PROPERTY OWNER MASE U.C. TELEPHONE NO. 523-4045 OWNER ADDRESS 611 24 Road CONTACT PERSON John				
1. FLUSH WALL 2 Square Feet per Linear Foot of Building Facade 2 Square Feet per Linear Foot of Building Facade 2 Square Feet per Linear Foot of Building Facade 2 Traffic Lanes - 0.75 Square Feet x Street Frontage 4 or more Traffic Lanes - 1.5 Square Feet x Street Frontage 0.5 Square Feet per each Linear Foot of Building Facade 0.5 Square Feet per each Linear Foot of Building Facade 0.5 Square Feet per each Linear Foot of Square Feet per each Linear Foot per each Lin				
[] Externally Illuminated	[X] Internally Illuminated	[] Non-Illuminated		
(1-5) Area of Proposed Sign:				
(5) Distance from all Existing Off-Pro	emise Signs within 600 Feet:	7 Feet		
EXISTING SIGNAGE/TYPE & SQUARE		FOR OFFICE USE ONLY		
	FOOTAGE:Sq. Ft.	FOR OFFICE USE ONLY Signage Allowed on Parcel for ROW: Rimreck		
	FOOTAGE:Sq. FtSq. Ft.	FOR OFFICE USE ONLY Signage Allowed on Parcel for ROW: Rimreck 1.75 × 180 Building 3/5 Sq. Ft.		
EXISTING SIGNAGE/TYPE & SQUARE	SFOOTAGE:Sq. FtSq. FtSq. Ft.	FOR OFFICE USE ONLY Signage Allowed on Parcel for ROW: Rimreck 1.75 x / 80 Building 3/5 Sq. Ft. Free-Standing Sq. Ft.		
	SFOOTAGE:Sq. FtSq. FtSq. FtSq. Ft.	FOR OFFICE USE ONLY Signage Allowed on Parcel for ROW: Rimreck 1.75 × 180 Building 3/5 Sq. Ft.		
Total Existing Signage including types, dimens	Sq. Ft. Sq. Ft. Sq. Ft. Sq. Ft. Sq. Ft. Sq. Ft. isting: Sq. Ft. isting: Annul Lanul Lan	FOR OFFICE USE ONLY Signage Allowed on Parcel for ROW: Rimreck 1.75 × /80 Building 3/5 Sq. Ft. Free-Standing Sq. Ft. Total Allowed: 315 Sq. Ft. Linear ft. of blog foreads ed for each sign. Attach a sketch, to scale, of proposed a, to scale, showing: abutting streets, alleys, easements, proposed signs and required setbacks. A SEPARATE		



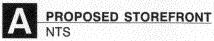
SIGN CLEARANCE

Community Development Department 250 North 5th Street Grand Junction CO 81501 (970) 244-1430

Clearance No.	
Date Submitted 197/09 Fee \$ 500	
Fee \$ _5	
Zone <u>C-2</u>	

·	· L			
TAX SCHEDULE 2945-054-10-002 CONTRACTOR Western New Sign Co. Inc BUSINESS NAME Americas Bust contacts of License no. 2090474 STREET ADDRESS 2846 Rimspeck Ave. 410 ADDRESS 3183 HALL Am GJ. 81504 PROPERTY OWNER MASS UC TELEPHONE NO. 523-4045 OWNER ADDRESS 611 2474 and CONTACT PERSON John				
[] 1. FLUSH WALL X2 Square Feet per Linear Foot of Building Facade [] 2. ROOF 2 Square Feet per Linear Foot of Building Facade [] 3. FREE-STANDING 2 Traffic Lanes - 0.75 Square Feet x Street Frontage 4 or more Traffic Lanes - 1.5 Square Feet x Street Frontage 0.5 Square Feet per each Linear Foot of Building Facade [] 4. PROJECTING 0.5 Square Feet per each Linear Foot of Building Facade [] 5. OFF-PREMISE See #3 Spacing Requirements; Not > 300 Square Feet or < 15 Square Feet				
[] Externally Illuminated	[戊] Internally Illuminated	[] Non-Illuminated		
(1-5) Area of Proposed Sign: 70 Square Feet (1,2,4) Building Façade: 4 Street Frontage: Linear Feet Building Façade Direction: North South East West (1-4) Street Frontage: Linear Feet Name of Street: Huy b + 50 (2-5) Height to Top of Sign: 19 + Feet Clearance to Grade: 15 6 Feet (5) Distance from all Existing Off-Premise Signs within 600 Feet: Feet				
EXISTING SIGNAGE/TYPE & SQ	UARE FOOTAGE:	FOR OFFICE USE ONLY Signage Allowed on Parcel for ROW:		
	Sq. Ft.	1.75 x 180 Building 315 Sq. Ft.		
	Sq. Ft.	Free-Standing Sq. Ft.		
Т	otal Existing: Sq. Ft.	Total Allowed: 3/5 Sq. Ft.		
comments: Install one same size of sign to the back wall of the building 1.75 tallowed per linear ft. of bells bacade				
NOTE: No sign may exceed 300 square feet. A separate sign clearance is required for each sign. Attach a sketch, to scale, of proposed and existing signage including types, dimensions and lettering. Attach a plot plan, to scale, showing: abutting streets, alleys, easements, driveways, encroachments, property lines, distances from existing buildings to proposed signs and required setbacks. A SEPARATE PERMIT FROM THE BUILDING DEPARTMENT IS ALSO REQUIRED.				
I hereby attest that the information on this form and the attached sketches are true and accurate. Applicant's Signature Date 10-7-09				
Applicant's Signature		ty Development Approval Date		





2 OF 4

north american PM.:
signs ART:

SALES: TOM RICE

DWG # 907039-02

REF #

LOCATION:

PM.: ALAN EIKER


ART: RTW 07.20.09

REVISION: RTW 09.17.09

2546 RIMROCK AVE. GRAND JUNCTION, CO

COPYRIGHT NORTH AMERICAN SIGNS INC. - NOTE: ANY FIELD MEASUREMENTS THAT ARE DIFFERENT PLEASE NOTIFY NORTH AMERICAN SIGNS (800) 348-5000







ART:

3 OF 4

SALES: TOM RICE

DWG # 907039-02

LOCATION:

ALAN EIKER PM.: RTW 07.20.09 REVISION: RTW 09.17.09

2546 RIMROCK AVE. GRAND JUNCTION, CO

COPYRIGHT NORTH AMERICAN SIGNS INC. - NOTE: ANY FIELD MEASUREMENTS THAT ARE DIFFERENT PLEASE NOTIFY NORTH AMERICAN SIGNS (800) 348-5000

REF #



CHANNEL LETTER DETAIL
SCALE: 3/8" = 1'- 0"
71.04 SQ FT

QTY: 2

FACES

3/16" THICK607-1 BLUE ACRYLIC

RETURNS

5" DEEP .040" ALUMINUM. INSIDE TO BE WHITE. PRE-PAINTED BLACK. APOSTROPHE CONNECTOR PAINTED TO MATCH FASCIA. WEEP HOLES.

BACKS .050" WHITE ALUMINUM.

TRIMCAP
1" BLACK JEWELITE.

ILLUMINATION LETTERS: BLUE SLOAN LEDs. 12v POWER SUPPLIES. FLAG FOUR (1) INDIVIDUAL PIECES. MOUNTED TO ALUMINUM BACKER.

FACES

SQ: 3/16" THICK 607-1 BLUE ACRYLIG. STRIPES: 3/16" THICK 211-1 RED ACRYLIG.

BACKS .050" WHITE ALUMINUM.

TRIMCAP
1" BLACK JEWELITE.

RETURNS

5" DEEP x .040" ALUMINUM. INSIDE TO BE WHITE. PRE-PAINTED BLACK.

ILLUMINATION

SQ: BLUE SLOAN LEDS. STRIPES: RED SLOAN LEDS. 12v POWER SUPPLIES.

BACKER

.063" ALUMINUM PAINTED TO MATCH FASCIA.

CABINET

.063" x 1" BLACK ALUMINUM RETURNS WELDED TO FACE. PAINTED TO MATCH 607-1 BLUE. WEEP HOLES.

FACE

.090" ROUTED ALUMINUM. PAINTED TO MATCH 607-1 BLUE.

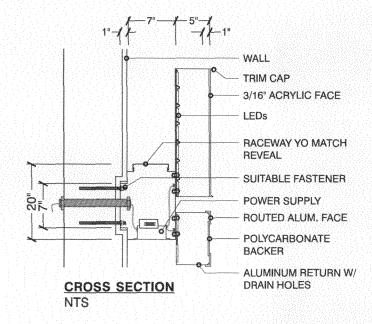
LETTERS

.150" WHITE POLYCARBONATE FLAT BACKER.

ILLUMINATION
WHITE SLOAN LEDs.

MOUNTING

LETTERS/FLAG & CABINET MOUNTED TO CUSTOM .063* RACEWAY PAINTED TO MATCH FASCIA. RACEWAY MOUNTED FLUSH INTO RECESSED AREA ON FASCIA. EXTERNAL DISCONNECT SWITCH. UL LISTED/EXTERIOR.





north american signs SALES: TOM RICE

PM.:

ALAN EIKER

ART: RTW 07.20.09

DWG # 907039-02

REF#

REVISION: RTW 09.17.09

LOCATION:

2546 RIMROCK AVE. GRAND JUNCTION, CO 4 OF 4

COPYRIGHT NORTH AMERICAN SIGNS INC. - NOTE: ANY FIELD MEASUREMENTS THAT ARE DIFFERENT PLEASE NOTIFY NORTH AMERICAN SIGNS (800) 348-5000

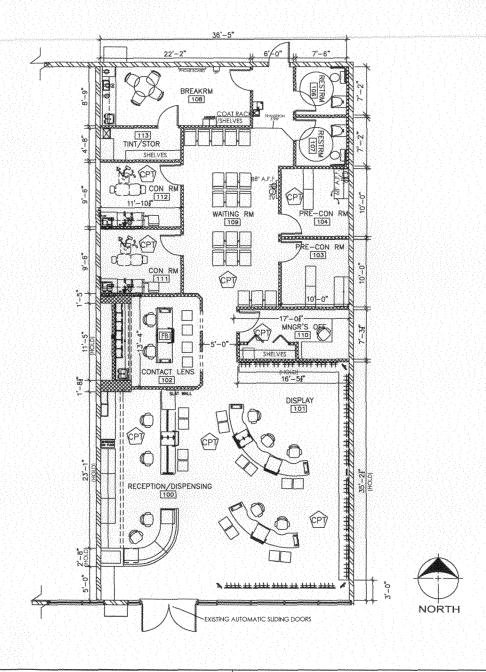
AMERICA'S BEST CONTACTS & EYEGLASSES

2546 RIMROCK AVE. GRAND JUNCTION, CO



TWO (2) SETS OF 24" FACE-LIT CHANNEL LETTERS & TWO (2) 16 1/8" CABINETS
READING "AMERICA'S BEST CONTACTS & EYEGLASSES".
REFER TO PGS 2 & 3 FOR PROPOSED SIGNAGE.
REFER TO PG 4 FOR SIGN DETAIL.





FLOOR PLAN NTS

PM:

ART:

1 OF 4

north american signs SALES: TOM RICE

ALAN EIKER

RTW 07.20.09

DWG # 907039-02

REF#

LOCATION:

REVISION: RTW 09.17.09

2546 RIMROCK AVE. GRAND JUNCTION, CO

COPYRIGHT NORTH AMERICAN SIGNS INC. - NOTE: ANY FIELD MEASUREMENTS THAT ARE DIFFERENT PLEASE NOTIFY NORTH AMERICAN SIGNS (800) 348-5000