


## Sign Clearance


For Signs that Require a Building Permit

Bldg Permit No	
Date Submitted _	
Fee \$25	~~
Zone C2	
	/

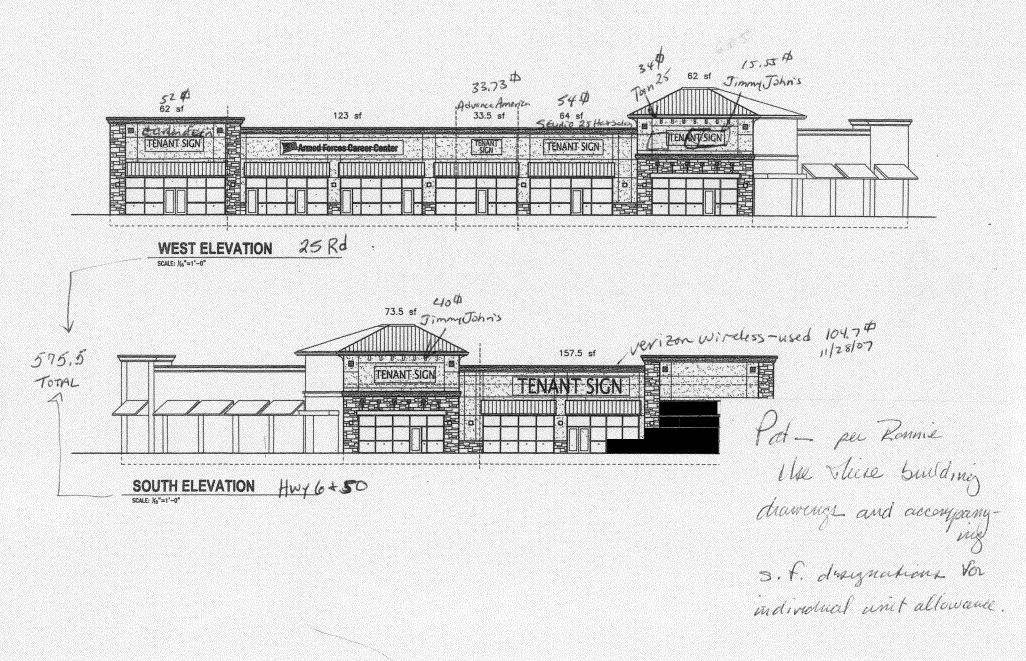
Public Works & Planning Department 250 North 5<sup>th</sup> Street, Grand Junction CO 81501 Tel: (970) 244-1430 FAX (970) 256-4031

TAX SCHEDULE NO. 2945-10 BUSINESS NAME LIBERTY OF STREET ADDRESS 2502 PROPERTY OWNER WITH COS OWNER ADDRESS	LICE TELL	TRACTOR Premier ENSE NO. 2008 44  PRESS 57/ M Com EPHONE NO. 242-76  TACT PERSON Martix	Signis Murciae De 146	
I. FLUSH WALL       2 Square Feet per Linear Foot of Building Facade         I. PROJECTING       2 Square Feet per Linear Foot of Building Facade         I. PROJECTING       2 Square Feet per Linear Foot of Building Facade         I. PROJECTING       2 Square Feet per Linear Foot of Building Facade         I. PROJECTING       0.5 Square Feet per each Linear Foot of Building Facade         I. PROJECTING       0.5 Square Feet per each Linear Foot of Building Facade         I. PROJECTING       0.5 Square Feet per each Linear Foot of Building Facade         I. PROJECTING       0.5 Square Feet per each Linear Foot of Building Facade         I. PROJECTING       0.5 Square Feet per each Linear Foot of Building Facade         I. PROJECTING       0.5 Square Feet per each Linear Foot of Building Facade         I. PROJECTING       0.5 Square Feet per each Linear Foot of Building Facade         I. PROJECTING       0.5 Square Feet per each Linear Foot of Building Facade         II PROJECTING       0.5 Square Feet per each Linear Foot of Building Facade         II PROJECTING       0.5 Square Feet per each Linear Foot of Building Facade         II PROJECTING       0.5 Square Feet per each Linear Foot of Building Facade         II PROJECTING       0.5 Square Feet per each Linear Foot of Building Facade         II PROJECTING       0.5 Square Feet per each Linear Foot of Building Facade         II PROJECTING				
[ ] Externally Illuminated	M Internally Illuminated	i [] No	n-Illuminated	
(1 - 5) Area of Proposed Sign: Square Feet (1,2,4) Building Façade: 125 Linear Feet Building Façade Direction: North South East West (1 - 4) Street Frontage: 364 Linear Feet Name of Street: 25 Park (2 - 5) Height to Top of Sign: 6 Feet Clearance to Grade: 12 Feet (5) Distance to Nearest Existing Off-Premise Sign: Feet				
EXISTING SIGNAGE TYPE & SQU	ARE FOOTAGE:	FOR OFF	TICE USE ONLY	
Jimmy JOHUS SIEN DIG	$\sqrt{555}$ sq.			
Tota	Sq.	Ft. 62 P Total Allower	Sq. Ft.	
COMMENTS: 1257Alli	in A New L	Sall Sign Fore	Liberty	
CNOT regulations. Please Contact CNOT for fruitful antonnation.  NOTE: No sign may exceed 300 square feet. A separate sign clearance is required for each sign. Attach a sketch, to scale, of proposed and existing signage including types, dimensions and lettering. Attach a plot plan, to scale, showing: abutting streets, alleys, easements, driveways, encroachments, property lines, distances from existing buildings to proposed signs and required setbacks. A SEPARATE PERMIT FROM THE BUILDING DEPARTMENT IS ALSO REQUIRED.				
I herebyattes that the information on this form and the attached sketches are true and accurate.				
		• • •	oldenrod: Applicant)	





## Building B



113.9 # total Verizon proposed