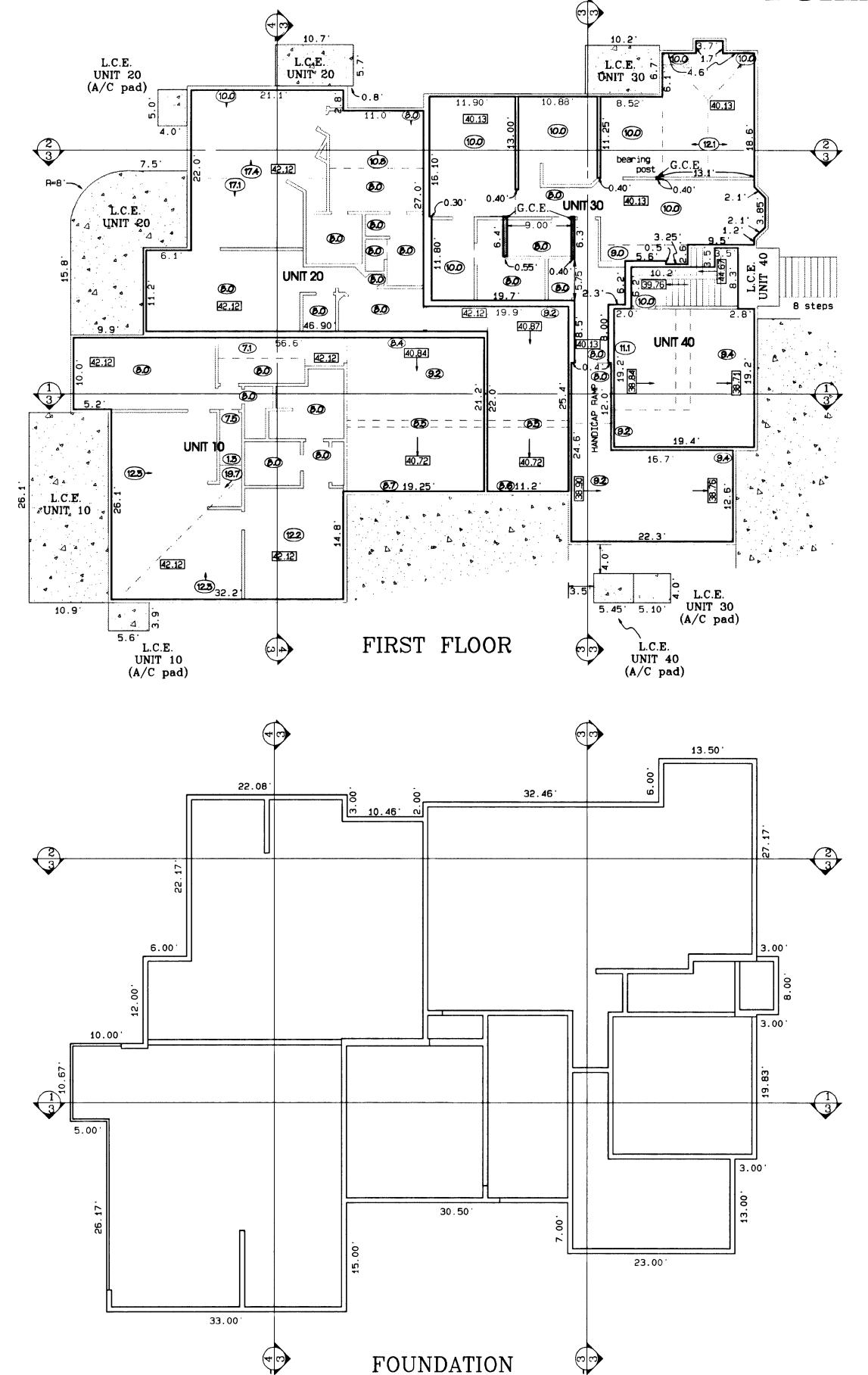
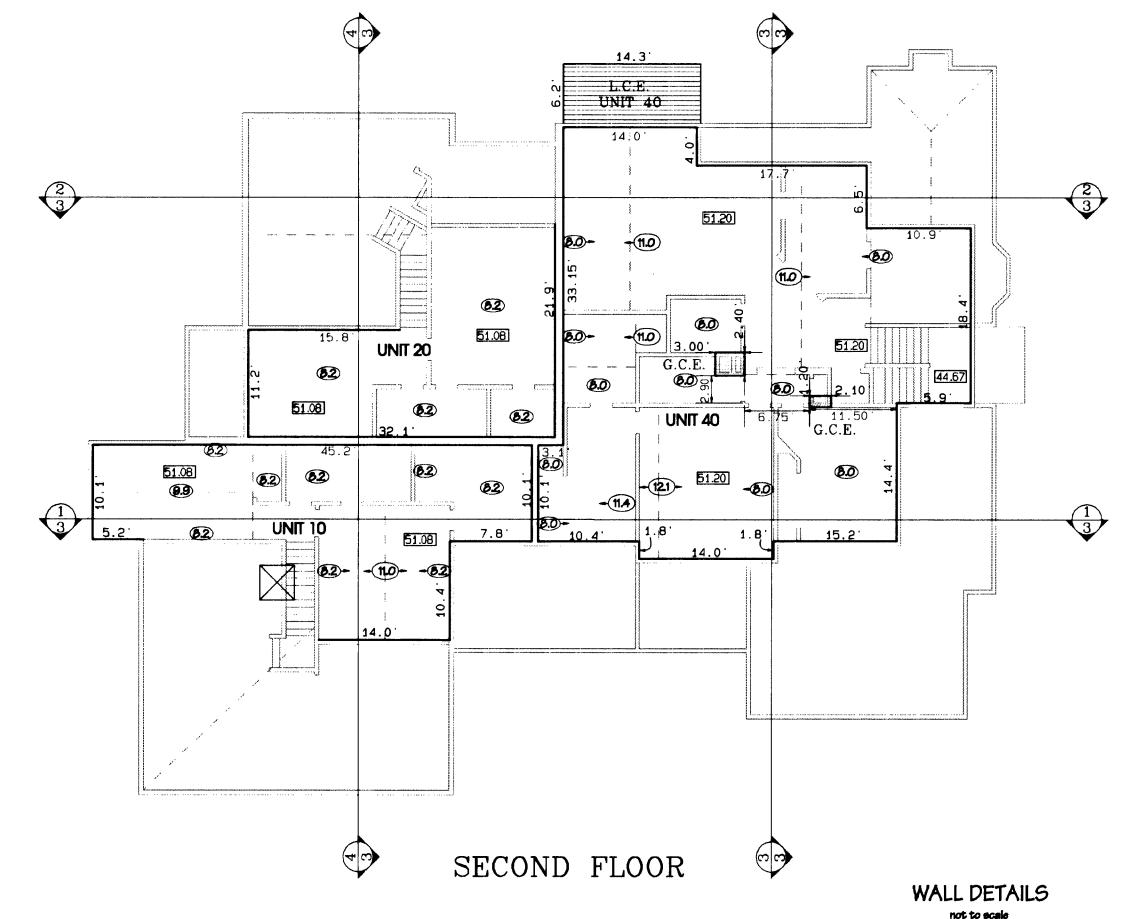



THE GLEN @ HORIZON DRIVE SUPPLEMENTAL CONDOMINIUM MAP

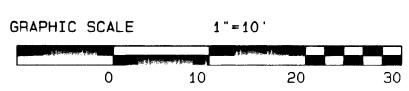
PHASE IX

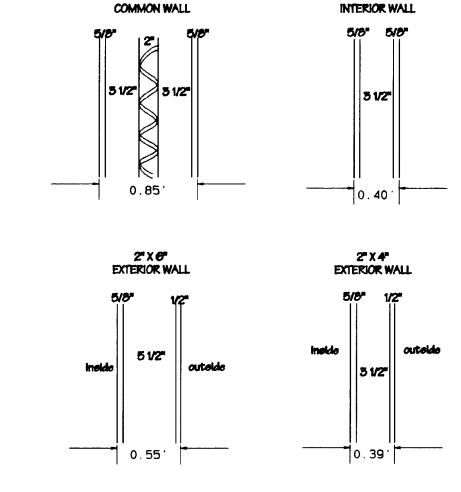
BUILDING 14 – 752 GLEN COURT











NOTE: Interior walls exclusive to a single unit and not constituting a common wall are shown hereon in the locations shown on the architectural plans. With the exception those walls which are labelled as G.C.E., these walls are typical and may vary unsubstantially from that shown hereon.



NOTICE: According to Colorado law you must commence any legal action based upon any defect in this survey within three years after you first discover such defect. In no event may any action based upon any defect in this survey be commenced more than ten years from the date of the certification shown hereon.

THE GLEN @ HORIZON DRIVE SUPPLEMENTAL CONDOMINIUM MAP PHASE IX

CITY OF GRAND JUNCTION, COLORADO
SE 1/4 Section 2, Township 1 South, Range 1 West, Ute Meridian

THOMPSON-LANGFORD C

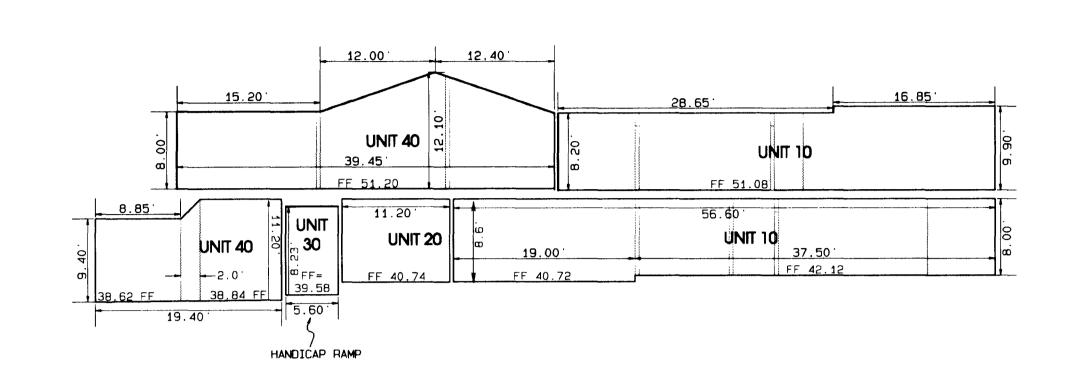
529 25 1/2 ROAD - # B-210 Grand Junction CO 81505 tlcwest.com (970) 243-6067

Date: Oct 21, 2002 Drawn: BKB Checked: KST Job No. 0358-002 S:\Survey\0358 glen\002 condo\bldg14\building14.pro Sheet 2 of 3

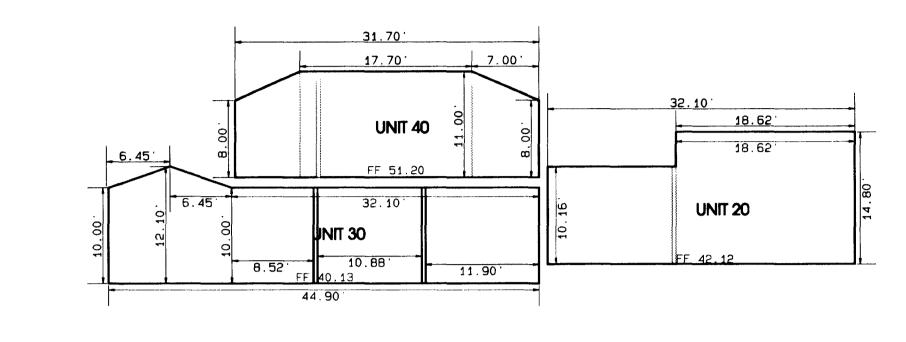
THE GLEN @ HORIZON DRIVE SUPPLEMENTAL CONDOMINIUM MAP

PHASE IX

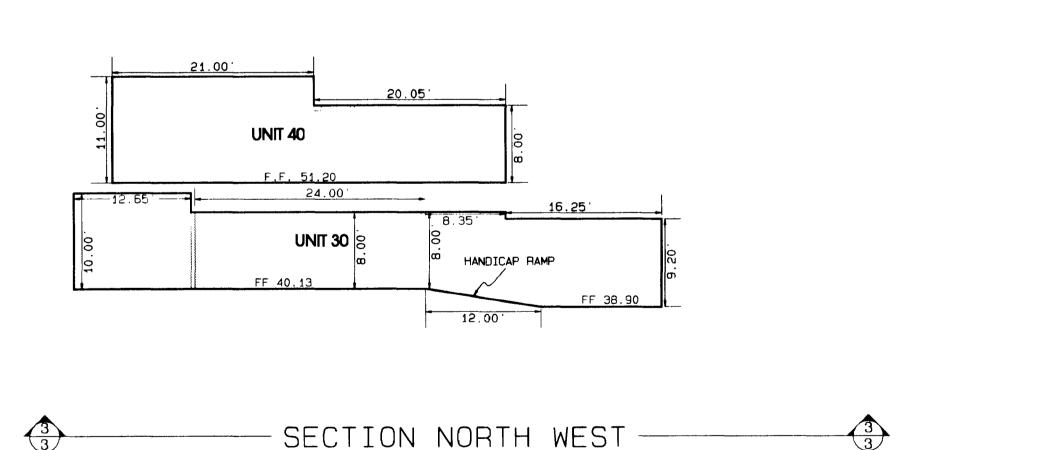
BUILDING 14 - 752 GLEN COURT

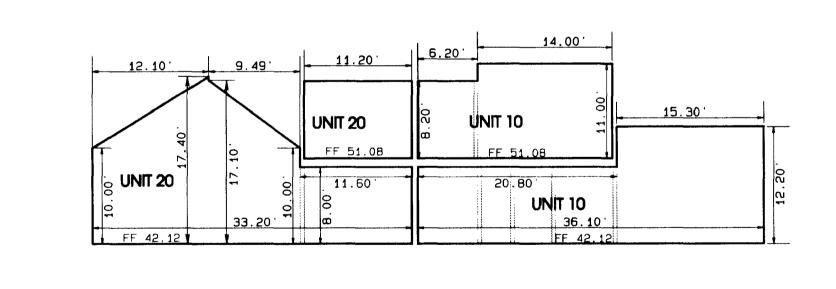














COMMON WALL

5/8"

5/8"

5/8"

5/8"

5/8"

5/8"

5/8"

0.40

2" X 4"

EXTERIOR WALL

5/8"

1/2"

outoide

0.55

0.39

WALL DETAILS



NOTICE: According to Colorado law you must commence any legal action based upon any defect in this survey within three years after you first discover such defect. In no event may any action based upon any defect in this survey be commenced more than ten years from the date of the certification shown hereon.

THE GLEN @ HORIZON DRIVE SUPPLEMENTAL CONDOMINIUM MAP PHASE IX

CITY OF GRAND JUNCTION, COLORADO

SE 1/4 Section 2, Township 1 South, Range 1 West, Ute Meridian

THOMPSON-LANGFORD CORPORATION

529 25 1/2 ROAD - # B-210 tlowest.com Grand Junction CO 81505 (970) 243-6067

Date: Oct 21, 2002 Drawn: BKB Checked: KST Job No. 0358-002 8:\Survey\0358 glen\002 condo\bldg14\building14.pro Sheet 3 of 3

NOTE: Interior walls exclusive to a single unit and not constituting a common wall are shown hereon in the locations shown on the architectural plans. With the exception those walls which are labelled as G.C.E., these walls are typical and may vary unsubstantially from that shown hereon.