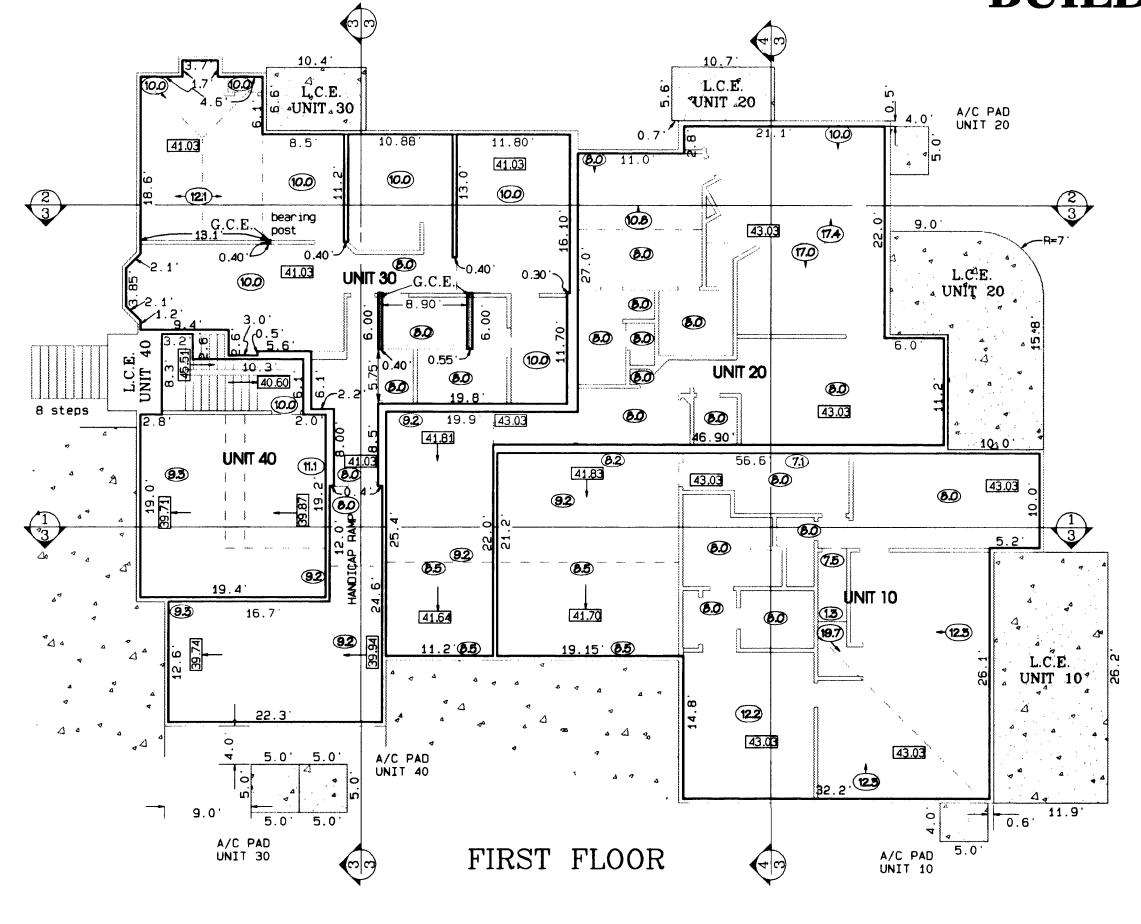
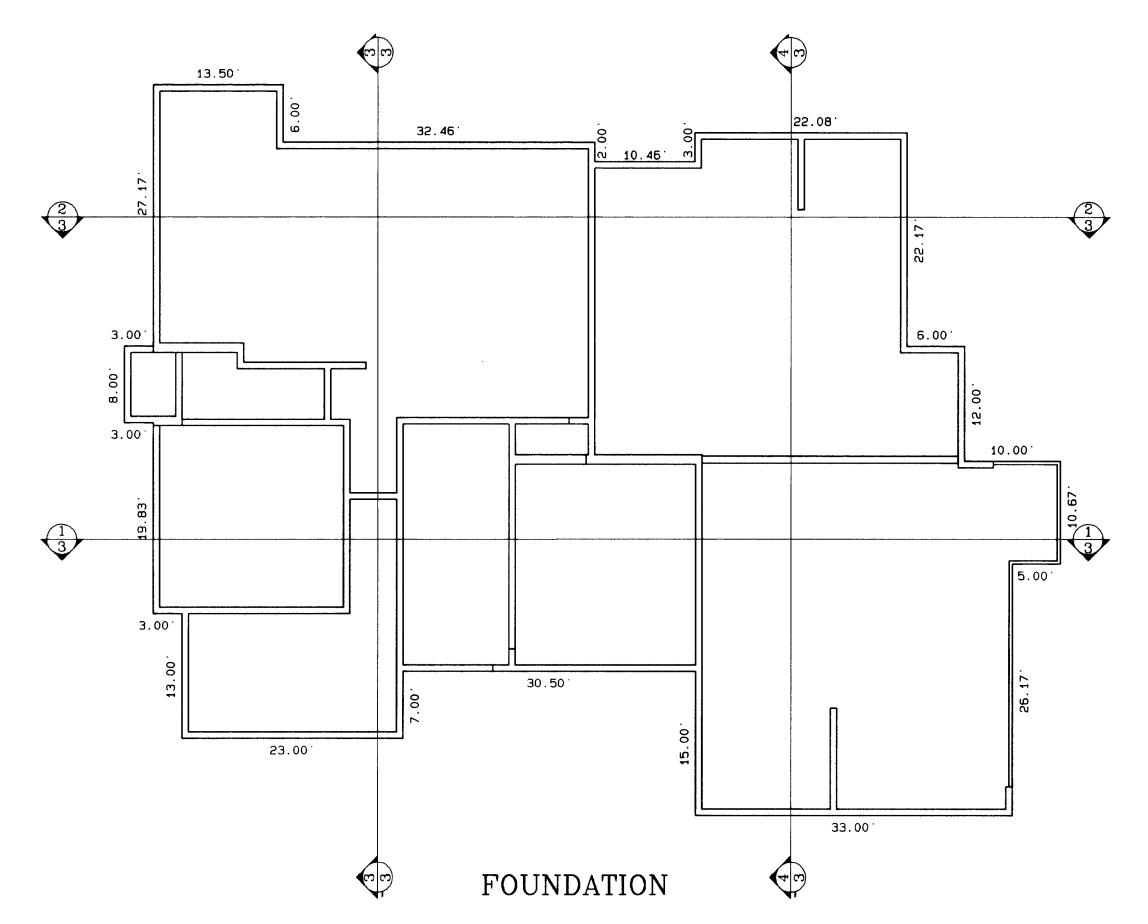


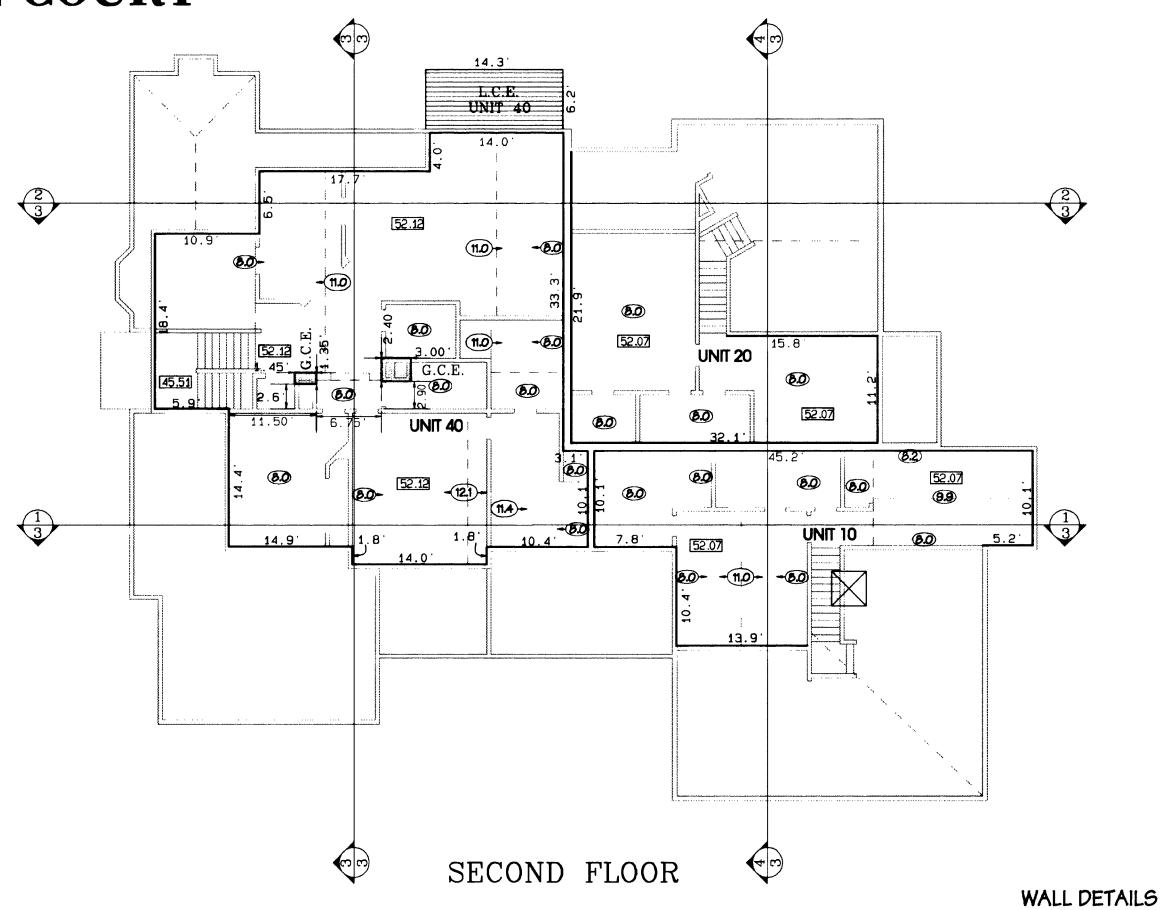
THE GLEN @ HORIZON DRIVE SUPPLEMENTAL CONDOMINIUM MAP


PHASE X


BUILDING 13 – 764 GLEN COURT



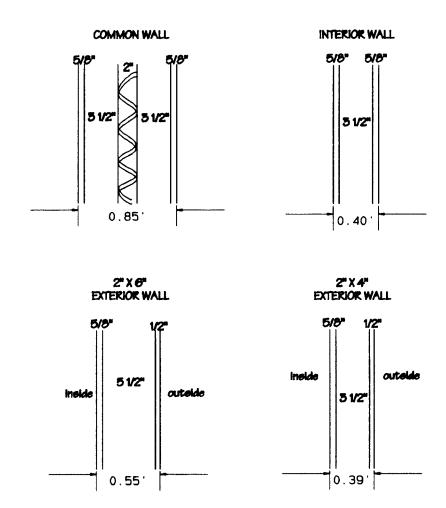








NOTE: Interior walls exclusive to a single unit and not constituting a common wall are shown hereon in the locations shown on the architectural plans. With the exception of those walls which are labelled as G.C.E., these walls are unverified and may vary from that shown hereon.



not to scale


NOTICE: According to Colorado law you must commence any legal action based upon any defect in this survey within three years after you first discover such defect. In no event may any action based upon any defect in this survey be commenced more than ten years from the date of the certification shown hereon.

THE GLEN @ HORIZON DRIVE SUPPLEMENTAL CONDOMINIUM MAP PHASE X

CITY OF GRAND JUNCTION, COLORADO
SE 1/4 Section 2, Township 1 South, Range 1 West, Ute Meridian

THOMPSON-LANGFORD CORPORATION
529 25 1/2 ROAD - # B-210 tlcwest.com
Grand Junction CO 81505 (970) 243-6067

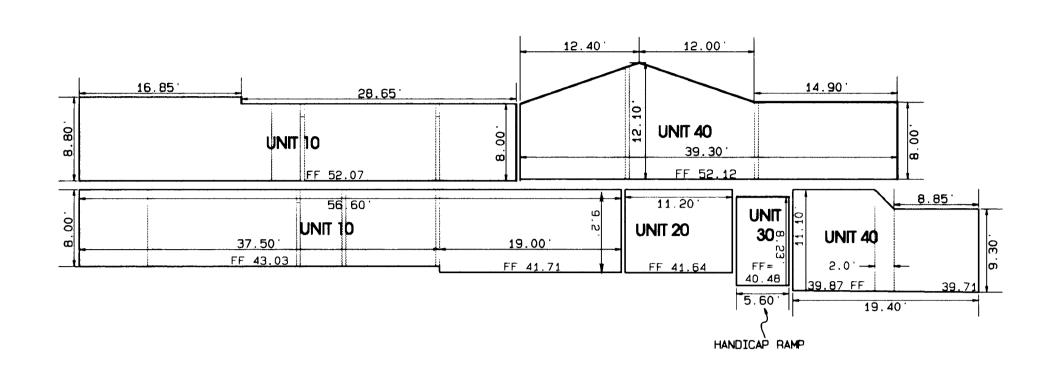
Date: Jan 10, 2003 | Drawn: BKB | Checked: KST | Job No. 0358-002 | S:\Survey\0358 gien\002 condo\bldg13\building13.pro | Sheet 2 of 3

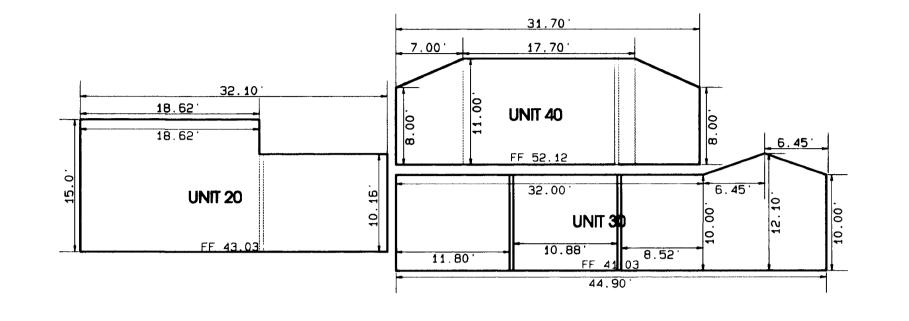


THE GLEN @ HORIZON DRIVE SUPPLEMENTAL CONDOMINIUM MAP

PHASE X

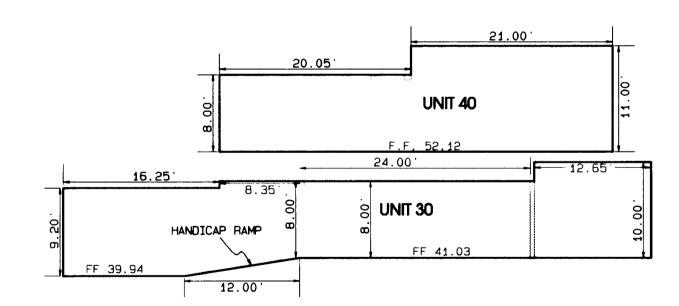
BUILDING 13 – 764 GLEN COURT

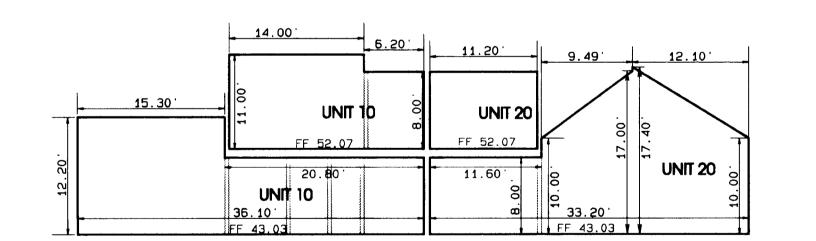








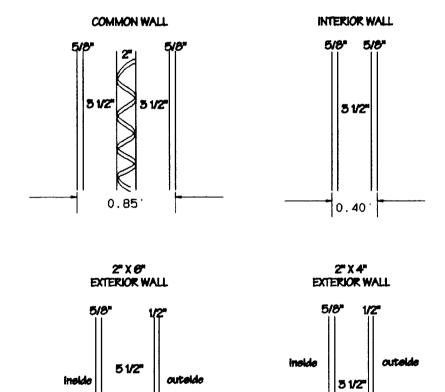




SECTION NORTH WEST ---



NOTE: Interior walls exclusive to a single unit and not constituting a common wall are shown hereon in the locations shown on the architectural plans. With the exception of those walls which are labelled as G.C.E., these walls are unverified and may vary from that shown hereon.



0.55

WALL DETAILS



NOTICE: According to Colorado law you must commence any legal action based upon any defect in this survey within three years after you first discover such defect. In no event may any action based upon any defect in this survey be commenced more than ten years from the date of the certification shown hereon.

SE 1/4 Section 2, Township 1 South, Range 1 West, Ute Meridian

THE GLEN @ HORIZON DRIVE SUPPLEMENTAL CONDOMINIUM MAP PHASE X

CITY OF GRAND JUNCTION, COLORADO

THOMPSON-LANGFORD CORPORATION B29 25 1/2 BOAD - # B-210 tlowest com

 529 25 1/2 ROAD - # B-210
 tlcwest.com

 Grand Junction CO 81505
 (970) 243-6067

 Date: Jan 10, 2005
 Drawn: BKB | Checked: KST | Job No. 0388-002

8:\Survey\0358 glen\002 condo\bldg13\building13.pro Sheet 3 of 3